

Note: This datasheet may be out of date. Please download the latest datasheet of PKHPS0013E4000-A2 from the official website of Murata Manufacturing Co., Ltd.

http://www.murata.com/en/products/productdetail?partno=PKHPS0013E4000-A2

# PKHPS0013E4000-A2



New

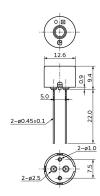






## Appearance & Shape







## **Applications**

Consumer/Industrial



## **Packaging Information**

Packaging	Specifications	Standard Packing Quantity
-A2	Radial Taping	500



### **Features**

The PKHPS0013E40 series uses frequency control technology to achieve a sound pressure level comparable to that of medium- or large-size sounders in spite of its compact size. This allows customers to select a compact component without having to settle for a lower sound pressure level.

In addition, medium- to large-size sounders must be packaged in bulk, requiring hand soldering when mounting them on a board. The PKHPS0013E40 series, however, is available in taping-reel packaging, allowing for automated mounting and dramatically lowering mounting cost.

### Features of the PKHPS0013E40 series

- 1. Compact size and high sound pressure: Combines clearly audible sound pressure and compact dimensions, reducing the dimensions of the components overall as well as the mounting space needed on the board.
- 2. Available in taping-reel packaging: Reduced mounting cost.
- 3. Improved product design: Tolerance for high-flow solder.

1 of 3

- 1. This datasheet is downloaded from the website of Murata Manufacturing Co., Ltd. Therefore, it's specifications are subject to change or our products in it may be discontinued without advance notice. Please check with our sales representatives or product engineers before ordering.
- 2. This datasheet has only typical specifications because there is no space for detailed specifications
- Therefore, please review our product specifications or consult the approval sheet for product specifications before ordering





Note: This datasheet may be out of date.  $Please\ download\ the\ latest\ data sheet\ of\ PKHPS0013E4000-A2\ from\ the\ official\ website\ of\ Murata$ Manufacturing Co., Ltd.

http://www.murata.com/en/products/productdetail?partno=PKHPS0013E4000-A2

# PKHPS0013E4000-A2



# **Specifications**

Not built-in
φ12.6×9.4 mm
4.0kHz
83dB (typ.)
78dB (min.)
[±1.5Vo-p,4.0kHz,square wave, 10cm]
6.5nF
±30%
[1kHz]
±15.0Vo-p max.
-40°C to 85°C
-40°C to 85°C
Lead
Pin type
External Drive
869mg

2 of 3

1. This datasheet is downloaded from the website of Murata Manufacturing Co., Ltd. Therefore, it's specifications are subject to change or our products in it may be discontinued without advance notice. Please check with our sales representatives or product engineers before ordering.

2. This datasheet has only typical specifications because there is no space for detailed specifications.

Therefore, please review our product specifications or consult the approval sheet for product specifications before ordering.



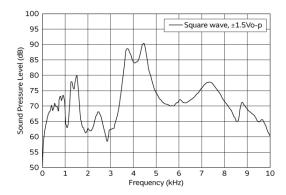
Please download the latest datasheet of PKHPS0013E4000-A2 from the official website of Murata Manufacturing Co., Ltd.

http://www.murata.com/en/products/productdetail?partno=PKHPS0013E4000-A2

Note: This datasheet may be out of date.

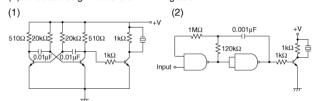
# PKHPS0013E4000-A2





The following are examples of externally driven circuits.

- (1) Unstable multi-vibrator using Tr.
- (2) Circuits using inverters or NAND gates.



Frequency Response

Recommended Circuit

3 of 3

### Attention

1. This datasheet is downloaded from the website of Murata Manufacturing Co., Ltd. Therefore, it's specifications are subject to change or our products in it may be discontinued without advance notice. Please check with our sales representatives or product engineers before ordering.

2. This datasheet has only typical specifications because there is no space for detailed specifications.

Therefore, please review our product specifications or consult the approval sheet for product specifications before ordering.

