


Type: ASK/OOK Super-Heterodyne Receiver Module Model: CY49-XXX

1. DESCRIPTION:

CY49 is a super heterodyne wireless receiving module, which adopts the highly integrated RF wireless data transmission receiving chip. The CY49 is a high performance module at a competitive pricing and small in size. This module improves the stability and reliability of low-end wireless products, improves the image of the product quality and enhances the product competitiveness. It makes some low-end products can get rid of using super-regenerative module due to the limitation of price reason. It can achieve data signal input to wireless signal output without any additional circuits. Users only need to add a simple data decoding circuit and it can easily achieve the development of wireless products.



2. FEATURES:

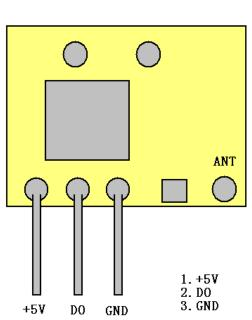
- Frequency: 315M/433.92MHz (custom frequency is available)
- Supply voltage: 3.6~5.5v
- Receiving sensitivity to -110dBm
- Low power consumption, 5.0V @ 433.92MHz, 6.1mA; 5.0V @315MHz, 4.8mA; continuously data rate transmission to 1.2k (Manchester code)
- Good selectivity and stray radiation inhibition ability, image rejection can reach 20dB;
- Good capable of suppressing the vibration radiation. Multiple receiving
 modules can work at the same time (that is single transmitter and multiply
 receivers). There is no interference with each other it does not affect the
 receiving distance when multiple receivers work together.
- Operating temperature: $-30^{\circ}\text{C} \sim +80^{\circ}\text{C}$. It can work normally under hostile environment.
- Dimension: 12.00×10.50×5.00 (mm)

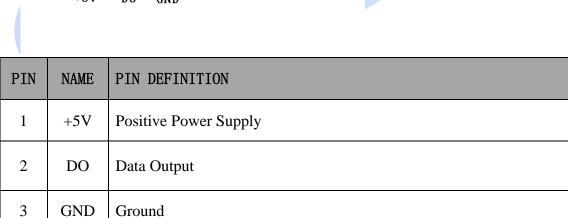


3. APPLICATION:

- Remote gate controls, Brake
- Remote keyless entry (RKE)
- Wireless control Curtain device
- Wireless security systems
- Wireless Industrial Control
- Wireless parking lot barrier

4. PIN DEFINITION:







5. ELECTRICAL CHARACTERISTICS:

Condition: Ta=25 $^{\circ}$ C Vcc=5.0V Frequency=315MHz

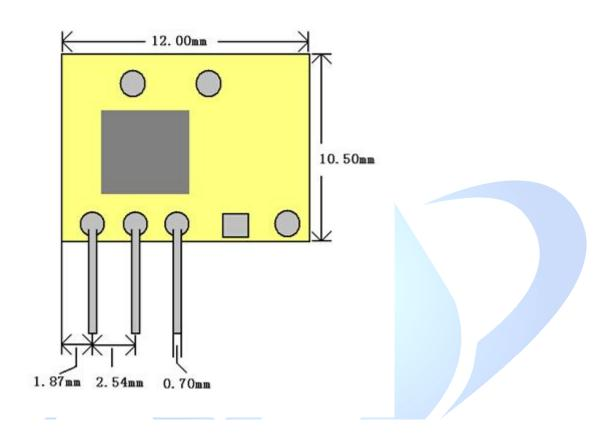
Parameter	Symbol	Condition	Specification			Unit
			Min.	Typical	Max.	
Frequency Range	Fc		314.90	315.00	315.10	MHz
Modulation			ASK			
Receiver Sensitivity		50 Ohm		-111		dBm
		Antenna				
		direct				
		input/1K				
		Kbps				
Receiver Bandwidth				200		KHz
Working Voltage			3.6	5.0	5.5	V
Working Current	IRC		4.6	4.8	5.1	mA
Highest Output Voltage		RL=500K	3.5		5	V
when Decoding						
Lowest Output Voltage					0.5	V
when Decoding						
Working Temperature			-30		+80	$^{\circ}\mathbb{C}$
Data Rate					2.4	Kbps

Condition: Ta=25 ℃ Vcc=5.0V Frequency=433.92MHz

Parameter	Symbol	Condition	Specification			Unit
			Min.	Typical	Max.	
Frequency Range	Fc		433.82	433. 92	434.02	MHz
Modulation						
Receiver Sensitivity		50 Ohm		-110		dBm
		Antenna				
		direct				
		input/1K				
		Kbps				
Receiver Bandwidth				200		KHz
Working Voltage			3.3	5.0	5.5	V
Working Current	IRC		5.8	6.0	6. 3	mA
Highest Output Voltage		RL=500K	3.5	5.0	5	V
when Decoding						
Lowest Output Voltage					0.5	V
when Decoding						
Working Temperature			-30	_	+80	$^{\circ}\mathbb{C}$
Data Rate					2.4	Kbps



6. MECHANICAL SIZE: (UNIT: mm)



7. PRE-CAUSION:

The CY14 module data output pin drive current is weak, so if it directly to drive the single chip microcomputer, then the I/O port of MCU can't be connected with to pull -up or pull-down resistors. And please disable the pull-up and pull-down resistors inside the MCU.



8. ORDER INFORMATION:

CY49-433.92M

CY- -- Receiving Module

49-----Model Number

433.92M---Frequency in 433.92MHz;

For more information and assistance, please contact us as follows:

CY WIRELESS TECHNOLOGY LIMITED

Add: 1407, Block C, Tairan Building, 8th Tairan Road, Futian District,

Shenzhen, Guangdong Province, China

Website: www.rficy.com

Email: info@rficy.com