
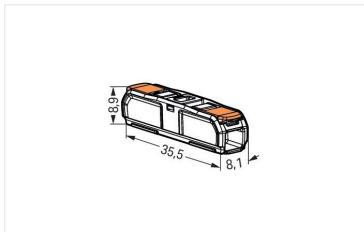
Inline splicing connector with lever; for all conductor types; max. 4 mm²; 2-conductor; transparent housing; Transparent cover; Surrounding air temperature: max 85°C (T85); 4,00 mm²; transparent







This connector is suitable for worldwide installations.

- Connecting solid, stranded and fine-stranded conductors from 0.2 to 4mm² in the feedthrough direction
- Slim design minimizes dimensions for installation in tight spaces
- Tool-free connection and disconnection thanks to convenient lever technology
- · Choosing between fixed-position installation and multi-pole installation with an adapter

Electrical data			
Ratings per IEC/EN		Ratings per UL	
Ratings per	EN 60664	Rated voltage UL (Use Group C)	600 V
Nominal voltage (II/2)	450 V	Rated current UL (Use Group C)	20 A
Rated surge voltage (II/2)	4 kV		
Rated current	32 A		
Legend (ratings)	(II / 2) ≜ Overvoltage category II / Pollution degree 2		

Connection data			
Total number of connection points	2	Connection 1	
		Connection technology	CAGE CLAMP®
		Actuation type	Lever
		Connectable conductor materials	Copper
		Solid conductor	0.2 4 mm² / 20 14 AWG
		Stranded conductor	0.2 2.5 mm² / 18 14 AWG
		Fine-stranded conductor	0.2 4 mm² / 18 14 AWG
		Strip length	11 mm / 0.43 inches



/sica	

 Width
 8.1 mm / 0.319 inches

 Height
 8.9 mm / 0.35 inches

 Depth
 35.5 mm / 1.398 inches

Material data	
Note (material data)	Information on material data can be found here
Color	transparent
Cover color	transparent
Material group	III a
Flammability class per UL94	V2
Fire load	0 MJ
Actuator color	orange
Weight of insulation material	0.84 g
Weight	2.4 g

Environmental requirements

Continuous operating temperature $-60 \dots +105 \, ^{\circ}\text{C}$

Commercial data	
ETIM 8.0	EC000446
ETIM 7.0	EC000446
PU (SPU)	600 (60) Pieces
Packaging type	Box
Country of origin VKOrg Germany	DE
GTIN	4066966102666
Customs tariff number VKOrg Germany	85369010000

Approvals and certificates

Country specific Approvals



Approval	Standard	Certificate name
CCA DEKRA Certification B.V.	EN 60998	NTR NL-7827
KEMA/KEUR DEKRA Certification BV	EN 60998	71-113253 REV. 1

Ship Approvals



Approval	Standard	Certificate name
LR Lloyds Register	EN 60998	LR22207029TA

UL-Approvals



Approval	Standard	Certificate name
UL Underwriters Laboratories Inc.	UL 486C	E69654



Downloads

Environmental Product Compliance

Compliance Search

Environmental Product Compliance 221-2411



Documentation

Additional Information

Technical Section

pdf

2142.18 KB



CAD/CAE-Data

CAD data

2D/3D Models 221-2411



CAE data

ZUKEN Portal 221-2411



1 Compatible products

1.1 Optional accessories

1.1.1 Installation

1.1.1.1 Mounting accessories

Item no.: 221-2501

Mounting carrier with strain relief; 1-way; for inline splicing connector with lever; for screw mounting; gray

Item no.: 221-2511

Mounting carrier with strain relief; 1-way; for inline splicing connector with lever; with snap-in mounting foot; gray

Item no.: 221-2502

Mounting carrier with strain relief; 2-way; for inline splicing connector with lever; for screw mounting; gray

Item no.: 221-2512

Mounting carrier with strain relief; 2-way; for inline splicing connector with lever; with snap-in mounting foot; gray

Item no.: 221-2503

Mounting carrier with strain relief; 3-way; for inline splicing connector with lever; for screw mounting; gray

Item no.: 221-2513

Mounting carrier with strain relief; 3-way; for inline splicing connector with lever; with snap-in mounting foot; gray

Item no.: 221-2504

Mounting carrier with strain relief; 4-way; for inline splicing connector with lever; for screw mounting; gray

Item no.: 221-2514

Mounting carrier with strain relief; 4-way; for inline splicing connector with lever; with snap-in mounting foot; gray

Item no.: 221-2505

Mounting carrier with strain relief; 5-way; for inline splicing connector with lever; for screw mounting; gray

Item no.: 221-2515

Mounting carrier with strain relief; 5-way; for inline splicing connector with lever; with snap-in mounting foot; gray

Item no.: 221-2521

Mounting carrier; 1-way; for inline splicing connector with lever; for screw mounting; gray

Item no.: 221-2531

Mounting carrier; 1-way; for inline splicing connector with lever; with snap-in mounting foot; gray

Item no.: 221-2522

Mounting carrier; 2-way; for inline splicing connector with lever; for screw mounting; gray

Item no.: 221-2532

Mounting carrier; 2-way; for inline splicing connector with lever; with snap-in mounting foot; gray

Item no.: 221-2523

Mounting carrier; 3-way; for inline splicing connector with lever; for screw mounting; gray

Item no.: 221-2533

Mounting carrier; 3-way; for inline splicing connector with lever; with snap-in mounting foot; gray

Item no.: 221-2524

Mounting carrier; 4-way; for inline splicing connector with lever; for screw mounting; gray

Item no.: 221-2534

Mounting carrier; 4-way; for inline splicing connector with lever; with snap-in mounting foot; gray

Item no.: 221-2525

Mounting carrier; 5-way; for inline splicing connector with lever; for screw mounting; gray

Item no.: 221-2535

Mounting carrier; 5-way; for inline splicing connector with lever; with snap-in mounting foot; gray



1.1.1.1 Mounting accessories





Mounting foot with screw; can be screwed on terminal blocks with fixing flange; 6.4 mm wide; gray



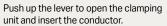
<u>Item no.: 209-120</u>

Mounting foot; can be snapped on terminal blocks with snap-in mounting foot; for mounting on relay-modules; 6.4 mm wide; gray.

Installation notes

Conductor termination







Push the lever back down.

Installation



Place the inline splicing connector on the carrier in front of the mounting position.



Push the connector to the center position until it snaps into place.

Application



Perfect for test setups



Simple extension of lines



Lighting connection in suspended ceilings



Multi-pole, fixed lighting fixture wiring

Application



Perfect for test setups



Simple extension of lines



Lighting connection in suspended ceilings



Multi-pole, fixed lighting fixture wiring

Page 4/4 Version 30.06.2022