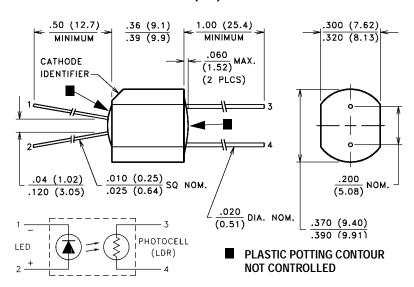


### PACKAGE DIMENSIONS INCH (MM)



### **DESCRIPTION**

VTL5C6 has a large dynamic range, high dark resistance, a low temperature coeffecient of resistance, and a small light history memory. VTL5C7 is a shallow sloped device with good dynamic range, average temperature coefficient of resistance, speed of response, and light history memory.

### **ABSOLUTE MAXIMUM RATINGS @ 25°C**

Maximum Temperatures LED Forward Voltage Drop @ 20 mA: 2.0V (1.65V Typ.)

Storage and Operating: -40°C to 75°C

Cell Power: 175 mW Min. Isolation Voltage @ 70% Rel. Humidity: 2500 VRMS

Derate above 30°C: 3.9 mW/°C

LED Current: 40 mA 1 Output Cell Capacitance: 5.0 pF

Derate above 30°C: 0.9 mA/°C Cell Voltage:

Cell Voltage: 250V (VTL5C6), 50V (VTL5C7)

LED Reverse Breakdown Voltage: 3.0 V Input - Output Coupling Capacitance: 0.5 pF

### **ELECTRO-OPTICAL CHARCTERISTICS @ 25°C**

Part Number	Material Type	ON Resistance 2		_	Slope	Dynamic Range	Response Time 4		
		Input current	Dark Adapted (Typ.)	OFF 3 Resistance @ 10 sec. (Min.)	(Typ.)  @ 0.5 mA  R@ 5 mA	(Typ.)  R <sub>DARK</sub> R@ 20 mA	Turn-on to 63% Final R <sub>ON</sub> (Typ.)	Turn-off (Decay) to (Max.)	
								1 ΜΩ	100 kΩ
VTL5C6	0	1 mA 10 mA 40 mA	75 kΩ 10 kΩ 2 kΩ	100 MΩ	16.7	88 db	3.5 ms	50 ms	
VTL5C7	7	0.4 mA 2 mA	5 kΩ 1.1 kΩ	1 ΜΩ	5.7	75 db	6.0 ms		1 sec

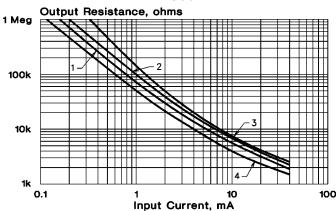
Refer to Specification Notes, page 41.

PerkinElmer Optoelectronics, 10900 Page Ave., St. Louis, MO 63132 USA

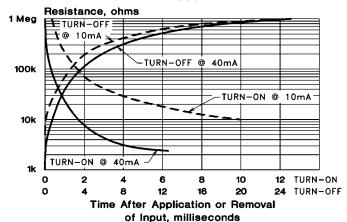
Phone: 314-423-4900 Fax: 314-423-3956 Web: www.perkinelmer.com/opto

## **Typical Performance Curves**

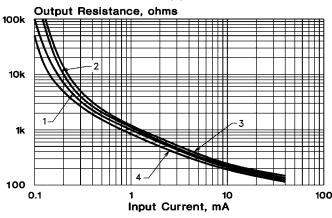
Output Resistance vs. Input Current VTL5C6



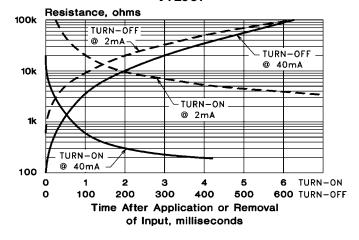
# Response Time VTL5C6



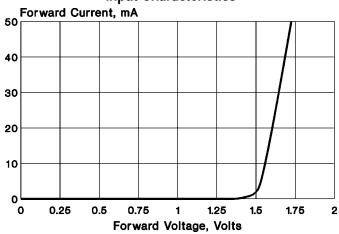
Output Resistance vs. Input Current VTL5C7



## Response Time VTL5C7



### Input Characteristics



#### Notes:

- At 1.0 mA and below, units may have substantially higher resistance than shown in the typical curves. Consult factory if closely controlled characteristics are required at low input currents.
- 2. Output resistance vs input current transfer curves are given for the following light adapt conditions:
  - (1) 25°C 24 hours @ no input
  - (2) 25°C 24 hours @ 40 mA input
  - (3)  $+50^{\circ}\text{C} 24 \text{ hours } @ 40 \text{ mA input}$
  - (4)  $-20^{\circ}\text{C} 24 \text{ hours } @ 40 \text{ mA input}$
- 3. Response time characteristics are based upon test following adapt condition (2) above.

PerkinElmer Optoelectronics, 10900 Page Ave., St. Louis, MO 63132 USA

Phone: 314-423-4900 Fax: 314-423-3956 Web: www.perkinelmer.com/opto