

Unit : inch(mm)

■ 0.044(1.10) 0.035(0.90)

0.008(0.20

GS1000FL SERIES

SURFACE GENERAL PURPOSE RECTIFIERS

50 to 1000 Volt CURRENT

FEATURES

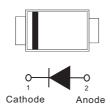
VOLTAGE

· For surface mounted applications in order to optimize board space

- Low profile package
- · Ideal for automated placement
- High temperature soldering : 260°C /10 seconds at terminals
- · Glass passivated chip junction
- Lead free in compliance with EU RoHS 2.0
- Green molding compound as per IEC 61249 standard

MECHANICAL DATA

- Case: SOD-123FL, Molded plastic over passivated junction
- Terminals: Solderable per MIL-STD-750, Method 2026
- Approx. Weight: 0.0006 ounces, 0.0173 grams
- Standard Packaging: 8mm tape (EIA-481)
- Polarity: Color band denotes cathode end



1 Ampere

SOD-123FL

0.115(2.90

0.145(3.70)

0.030(0.75 0.017(0.45

MAXIMUM RATINGS AND ELECTRICAL CHARACTERISTICS

Ratings at 25°C ambient temperature unless otherwise specified.

PARAMETER		GS1000FL	GS1001FL	GS1002FL	GS1004FL	G\$1006FL	GS1008FL	GS1010FL	UNITS
Marking Code		1A	1B	1D	1G	1J	1K	1M	
Maximum Recurrent Peak Reverse Voltage		50	100	200	400	600	800	1000	V
Maximum RMS Voltage		35	70	140	280	420	640	700	V
Maximum DC Blocking Voltage	V _{DC}	50	100	200	400	600	800	1000	V
Maximum Average Forward Current		1						A	
Peak One Cycle Surge Forward Current (non-repetitive)	I _{fsm}	30 (60Hz)						A	
Maximum Forward Voltage at 1A (Note 1)	V _F	1.1						v	
Maximum DC Reverse Current at Rated DC Blocking TA=25°C Voltage TA=125°C I _R			1 50						μA
Typical Junction Capacitance at 4V, MHz C,			4						рF

ELECTRICAL CHARACTERISTICS

Ratings at 25°C ambient temperature unless otherwise specified.

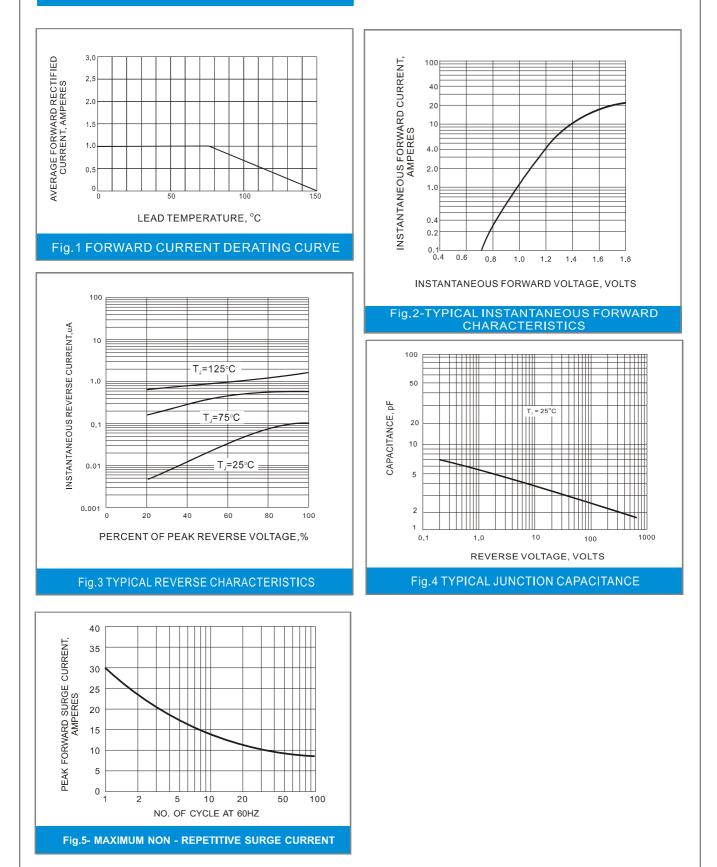
PARAMETER	SYMBOL	GS1000FL	GS1001FL	GS1002FL	GS1004FL	G\$1006FL	GS1008FL	GS1010FL	UNITS
Typical Thermal Resistance (Note 2)	$R_{_{\theta JA}}$	65							°C / W
Operating and Storage Temperature Range	T_{j},T_{stg}	-50 TO +150							°C

NOTES:1.Pulse test : 300us pulse width, 1% duty cycle. 2.Soldering land: 6mm x 6mm



GS1000FL SERIES

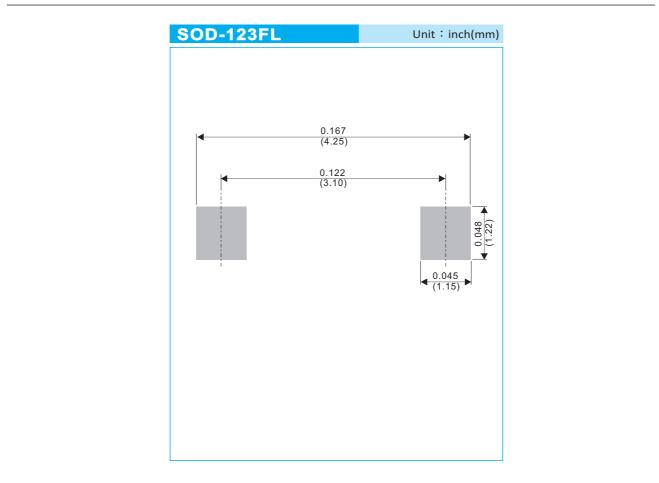
RATING AND CHARACTERISTIC CURVES





GS1000FL SERIES

MOUNTING PAD LAYOUT

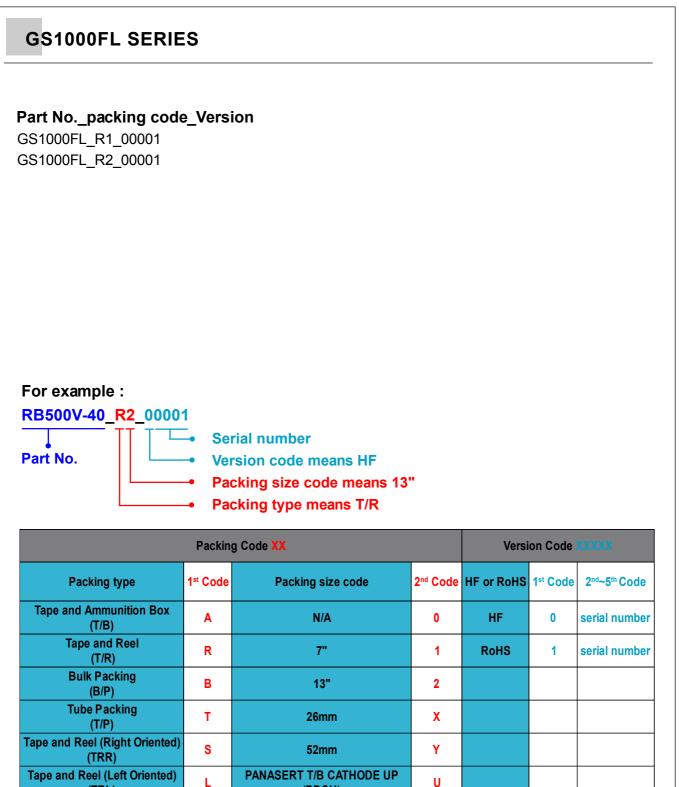


ORDER INFORMATION

- Packing information
 - T/R 10K per 13" plastic Reel

T/R - 3K per 7" plastic Reel





F

(TRL)

FORMING

(PBCU) PANASERT T/B CATHODE DOWN

(PBCD)

D





Disclaimer

- Reproducing and modifying information of the document is prohibited without permission from Panjit International Inc..
- Panjit International Inc. reserves the rights to make changes of the content herein the document anytime without notification. Please refer to our website for the latest document.
- Panjit International Inc. disclaims any and all liability arising out of the application or use of any product including damages incidentally and consequentially occurred.
- Panjit International Inc. does not assume any and all implied warranties, including warranties of fitness for particular purpose, non-infringement and merchantability.
- Applications shown on the herein document are examples of standard use and operation. Customers are responsible in comprehending the suitable use in particular applications. Panjit International Inc. makes no representation or warranty that such applications will be suitable for the specified use without further testing or modification.
- The products shown herein are not designed and authorized for equipments requiring high level of reliability or relating to human life and for any applications concerning life-saving or life-sustaining, such as medical instruments, transportation equipment, aerospace machinery et cetera. Customers using or selling these products for use in such applications do so at their own risk and agree to fully indemnify Panjit International Inc. for any damages resulting from such improper use or sale.
- Since Panjit uses lot number as the tracking base, please provide the lot number for tracking when complaining.