Φ20-11mm, 9w White LED High power Surface Light Source COB

Luckylight

Technical Data Sheet

Features:

- High power COB LED type.
- Optical indicator.
- The light is soft and natural.
- Good agreement.
- Ideal for Illumination application.
- Wide viewing angle.
- Very long operating life.
- Instant light (less than 100ns).
- Designed for high current operation.
- Low thermal resistance.
- The product itself will remain within RoHS compliant Version.

Applications:

- For a variety of lighting.
- Indoor/Outdoor Commercial and Residential Architectural.

Device Selection Guide:

Part No.	Emitting Color
PBC20-11W2-9W	Cool White
PBC20-11W5-9W	Neutral White
PBC20-11W6-9W	Warm White

Spec No.: PBC20-11 Issue No.: G-Rev-4 Luckylight Electronics Co., Ltd Copyright © 2017 Luckylight All Rights Reserved Date:12-Sep-2017E-mail:sales@luckylight.cnhttp://www.luckylight.cnPage:1 / 10

Φ20-11mm, 9w White LED High power Surface Light Source COB

Luckylight

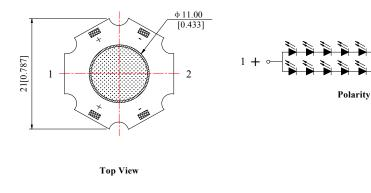
1 Anode

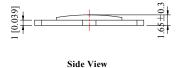
2 Cathode

- 2

Technical Data Sheet

Package Dimension:





Notes:

- 1. All dimensions are in millimeters (inches).
- 2. Tolerance is \pm 0.25 mm (.010") unless otherwise noted.

Spec No.: PBC20-11	Date:	12-Se
Issue No.: G-Rev-4	E-mail:	sales
Luckylight Electronics Co., Ltd	http://	WWW.
Copyright © 2017 Luckylight All Rights Reserved	Page:	2 / 1

Date:	12-Sep-2017
-mail:	sales@luckylight.cn
nttp://	www.luckylight.cn
Page:	2 / 10

Φ20-11mm, 9w White LED High power Surface Light Source COB



Technical Data Sheet

Absolute Maximum Ratings at Ta=25℃

Parameters	Symbol	Мах	Unit
Power Dissipation	Pd	9	W
Peak Forward Current ^(a)	IFP	350	mA
DC Forward Current ^(b)	IF	320	mA
Reverse Voltage	VR	5	V
LED Junction Temperature	Tj	120	C
Operating Temperature Range	Topr	-20℃ to +80	°C
Storage Temperature Range	Tstg	-30℃ to +85	°C

Electrical Optical Characteristics at Ta=25°C

Symbol	Emitting Color	Min.	Тур.	Max.	Unit	Test Condition
	W2	950	1050			
Φν	W5	950	1000		Im	IF=320mA
-	W6	900	950			
201/2			120		Deg	IF=320mA
	W2		0.32			
x	W5		0.37			
	W6		0.43			
	W2		0.33			IF=320mA
у	W5		0.37			
-	W6		0.40			
	Φv 2θ1/2 x	Symbol Color Φν W2 Φν W5 W6 W2 201/2 W2 x W5 W6 W2 y W5	Symbol Color Mm. Φv $W2$ 950 Φv $W5$ 950 $W6$ 900 900 $201/2$ $W2$ x $W2$ $W6$ $W2$ $W6$ $W2$ $W5$	SymbolColorMm.Typ. Φv W29501050 Φv W59501000W6900950201/2120XW20.32XW50.37W60.43YW50.37	SymbolColorMm.Typ.Max. Φv W29501050 Φv W59501000W6900950201/2120 x W20.32w60.37W60.43yW50.37	SymbolColorMm.Typ.Max.Ome Φv $W2$ 9501050Im Φv $W5$ 9501000Im $W6$ 900950Deg201/2120Degx $W2$ 0.32W60.43w60.43y $W5$ 0.37

Spec No.: PBC20-11 Issue No.: G-Rev-4 Luckylight Electronics Co., Ltd

Copyright © 2017 Luckylight All Rights Reserved

Date: 12-Sep-2017 E-mail: sales@luckylight.cn http:// www.luckylight.cn Page: **3 / 10**

Φ20-11mm, 9w White LED High power Surface Light Source COB



Technical Data Sheet

-	W2	5000	6500				
-			0000				
ССТ	W5	3800	4500	5500	К	IF=320mA	
-	W6	2600	3000	3800			
	W2	80					
CRI	W5	80			Ra	IF=320mA	
-	W6	80					
VF	W2	26	27	30.6			
	W5	26	27	30.6	V	IF=320mA	
	W6	26	27	30.6			
	W2			10			
IR	W5			10	μA	V _R =5V	
-	W6			10			
	- CRI - VF -	W6 W2 W5 W6 W5 W6 W2 W6 W2 W2 W2 W2 W2 W2 W2 W5 W6 W2 IR	W6 2600 W2 80 W5 80 W6 80 W6 80 W6 80 W6 26 W7 26 W6 26 W6 26 W6 26 W6 26 W7 IR W5	W6 2600 3000 W2 80 W5 80 W6 80 W6 80 W6 80 27 W5 26 27 W6 26 27 W2 IR W5	W6 2600 3000 3800 W2 80 W5 80 W6 80 W6 80 W6 80 W6 80 W6 26 27 30.6 VF W5 26 27 30.6 W6 26 27 30.6 IR W2 10	$\begin{tabular}{ c c c c c } \hline $W6$ & 2600 & 3000 & 3800 \\ \hline $W2$ & 80 & $$ & $$ \\ \hline $W2$ & 80 & $$ & $$ \\ \hline $W5$ & 80 & $$ & $$ \\ \hline $W6$ & 80 & $$ & $$ \\ \hline $W6$ & 80 & $$ & $$ \\ \hline $W6$ & 26 & 27 & 30.6 \\ \hline VF & $W5$ & 26 & 27 & 30.6 \\ \hline $W6$ & 26 & 27 & 30.6 \\ \hline $W6$ & 26 & 27 & 30.6 \\ \hline $W6$ & 26 & 27 & 30.6 \\ \hline $W6$ & 26 & 27 & 30.6 \\ \hline $W1$ & $W2$ & $$ & 10 \\ \hline $W2$ & $$ & 10 \\ \hline μ \end{tabular}$	

Notes:

a. ALuminous intensity is measured with a light sensor and filter combination that approximates the CIE eye-response curve.

b. 201/2 is the o -axis angle where the luminous intensity is 1/2 the peak intensity

c. The dominant wavelength (λ d) is derived from the CIE chromaticity diagram and represents the single wavelength which defines the color of the device.

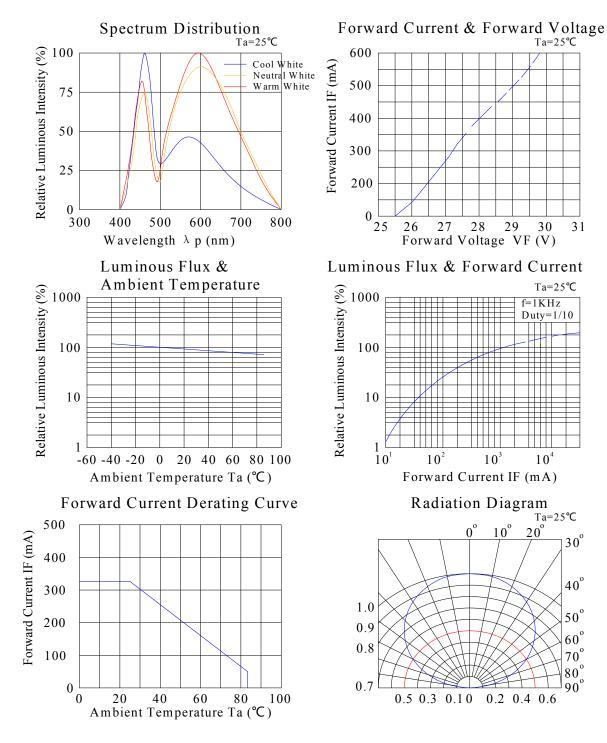
Spec No.: PBC20-11	Date:	12-Sep-2017
Issue No.: G-Rev-4	E-mail:	sales@luckylight.cn
Luckylight Electronics Co., Ltd	http://	www.luckylight.cn
Copyright © 2017 Luckylight All Rights Reserved	Page:	4 / 10

Φ20-11mm, 9w White LED High power Surface Light Source COB

Luckylight

Technical Data Sheet

Typical Electrical / Optical Characteristics Curves (25℃ Ambient Temperature Unless Otherwise Noted)



Spec No.: PBC20-11 Issue No.: G-Rev-4 Luckylight Electronics Co., Ltd Copyright © 2017 Luckylight All Rights Reserved

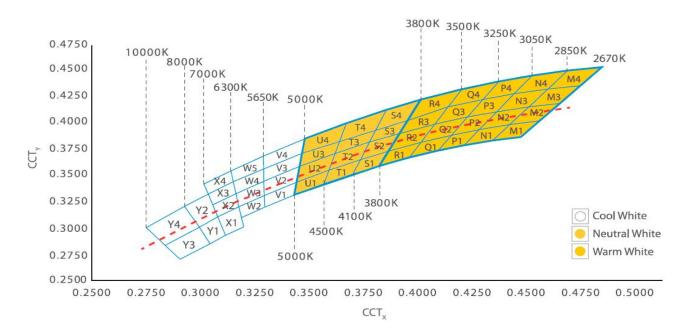
Date:	12-Sep-2017
E-mail:	sales@luckylight.cn
http://	www.luckylight.cn
Page:	5 / 10

Φ20-11mm, 9w White LED High power Surface Light Source COB



Technical Data Sheet

CIE 1931 Chromaticity Diagram:



Chromaticity Coordinates Specifications for Bin Rank:

Group/ CCT (Typ.) X	Y	Group/ CCT (Typ.) x	Y	Group/ CCT (Typ.)	х	Y	Group/ CCT (Typ.)	х	Y
	0.4436	0.3991		0.4293	0.3942		0.4293	0.3942		0.4164	0.3890
M1	0.4576	0.4028	N1	0.4436	0.3991	P1	0.4221	0.3789	Q1	0.4021	0.3821
2,700K	0.4489	0.3875	2,900K	0.4355	0.3837	3,150K	0.4100	0.3738	3,300K	0.4100	0.3738
	0.4355	0.3837		0.4221	0.3789		0.4164	0.3890		0.3965	0.3672
	0.4525	0.4162		0.4375	0.4116		0.4239	0.4064		0.4085	0.3995
M2	0.4671	0.4196	N2	0.4293	0.3942	P2	0.4375	0.4116	Q2	0.4239	0.4064
2,700K	0.4576	0.4028	2,900K	0.4436	0.3991	3,150K	0.4293	0.3942	3,300K	0.4164	0.3890
	0.4436	0.3991		0.4525	0.4162		0.4164	0.3890		0.4021	0.3821
	0.4614	0.4333		0.4614	0.4333		0.4311	0.4233		0.4085	0.3995
M3	0.4767	0.4366	N3	0.4525	0.4162	P3	0.4456	0.4286	Q3	0.4147	0.4161
2,700K	0.4671	0.4196	2,900K	0.4375	0.4116	3,150K	0.4375	0.4116	3,300K	0.4311	0.4233
	0.4525	0.4162		0.4456	0.4286		0.4239	0.4064		0.4239	0.4064
	0.4705	0.4508		0.4538	0.4459		0.4384	0.4404		0.4384	0.4404
M4	0.4866	0.4541	N4	0.4705	0.4508	P4	0.4538	0.4459	Q4	0.4311	0.4233
2,700K	0.4767	0.4366	2,900K	0.4614	0.4333	3,150K	0.4456	0.4286	3,300K	0.4147	0.4161
	0.4614	0.4333		0.4456	0.4286		0.4311	0.4233		0.4209	0.4326

Spec	No.:	PBC20-11

Issue No.: G-Rev-4

Luckylight Electronics Co., Ltd

Copyright © 2017 Luckylight All Rights Reserved

Date: 12-Sep-2017 E-mail: sales@luckylight.cn http:// www.luckylight.cn Page: 6 / 10

Φ20-11mm, 9w White LED High power Surface Light Source COB



Technical Data Sheet

Group/ CCT (Typ.) X	Y	Group/ CCT (Typ	.) X	Y	Group/ CCT (Typ.)	х	Y	Group/ CCT (Typ.)	х	Y
	0.3870	0.3739		0.3594	0.3556		0.3292	0.3313		0.3075	0.3107
R1	0.4021	0.3821	T1	0.3570	0.3425	V1	0.3444	0.3442	X1	0.3174	0.3204
3,650K	0.3965	0.3672	4,300K	0.3705	0.3519	5,300K	0.3433	0.3320	6,650K	0.3196	0.3013
	0.3826	0.3595		0.3740	0.3658		0.3293	0.3200		0.3111	0.2931
	0.3923	0.3909		0.3622	0.3716		0.3292	0.3313		0.3075	0.3107
R2	0.3870	0.3739	T2	0.3782	0.3824	V2	0.3290	0.3450	X2	0.3051	0.3223
3,650K	0.4021	0.3821	4,300K	0.3740	0.3658	5,300K	0.3457	0.3591	6,650K	0.3160	0.3332
	0.40859	0.3995		0.3594	0.3556		0.3444	0.3442		0.3174	0.3204
	0.40859	0.3995		0.3642	0.3828		0.3290	0.3450		0.3051	0.3223
R3	0.39237	0.3909	T3	0.3811	0.3937	V3	0.3288	0.3569	X3	0.3030	0.3327
3,650K	0.39628	0.4035	4,300K	0.3782	0.3824	5,300K	0.3469	0.3717	6,650K	0.3147	0.3444
	0.41478	0.4161		0.3622	0.3716		0.3457	0.3591		0.3160	0.3332
	0.40227	0.4227		0.3672	0.4002		0.3288	0.3569		0.3030	0.3327
R4	0.42094	0.4326	T4	0.3859	0.4129	V4	0.3286	0.3689	X4	0.3010	0.3422
3,650K	0.41478	0.4161	4,300K	0.3811	0.3937	5,300K	0.3481	0.3856	6,650K	0.3136	0.3549
	0.39628	0.4035		0.3642	0.3828		0.3469	0.3717		0.3147	0.3444
	0.3470	0.3658		0.3444	0.3442		0.3292	0.3313		0.3040	0.2850
S1	0.3870	0.3738	U1	0.3433	0.3320	W2	0.3293	0.3202	Y1	0.2990	0.3010
3,900K	0.3825	0.3595	4,750K	0.3570	0.3425	6,000K	0.3186	0.3102	7,500K	0.3075	0.3107
	0.3705	0.3519		0.3594	0.3556		0.3174	0.3204		0.3111	0.2931
	0.3782	0.3824		0.3622	0.3716		0.3290	0.3450		0.2990	0.3010
S2	0.3923	0.3909	U2	0.3594	0.3556	W3	0.3292	0.3313	Y2	0.2920	0.3210
3,900K	0.3870	0.3738	4,750K	0.3444	0.3442	6,000K	0.3174	0.3204	7,500K	0.3030	0.3327
	0.3740	0.3658		0.3457	0.3591		0.3160	0.3332		0.3075	0.3107
	0.3782	0.3824		0.3642	0.3828		0.3290	0.3450		0.3040	0.2850
53	0.3811	0.3937	U3	0.3622	0.3716	W4	0.3160	0.3332	Y3	0.2899	0.2703
3,900K	0.3962	0.4035	4,750K	0.3457	0.3591	6,000K	0.3147	0.3444	9,000K	0.2829	0.2837
	0.3923	0.3909		0.3469	0.3717		0.3288	0.3569		0.2990	0.3010
	0.3859	0.4129		0.3642	0.3828		0.3147	0.3444		0.2920	0.3210
S4	0.4022	0.4227	U4	0.3672	0.4002	W5	0.3136	0.3549	Y4	0.2742	0.3006
3,900K	0.3962	0.4035	4,750K	0.3481	0.3856	6,000K	0.3186	0.3689	9,000K	0.2829	0.2837
	0.3811	0.3937		0.3469	0.3717		0.3288	0.3569		0.2990	0.3010

Notes:

1. Color coordinates measurement allowance is \pm 0.15.

2. One delivery will include up to two consecutive color ranks and three luminous intensity ranks of the products the quantity-ratio of the ranks is decided by *Luckylight*.

Spec No.: PBC20-11 Issue No.: G-Rev-4

Luckylight Electronics Co., Ltd Copyright © 2017 Luckylight All Rights Reserved Date:12-Sep-2017E-mail:sales@luckylight.cnhttp://www.luckylight.cnPage:7 / 10

Φ20-11mm, 9w White LED High power Surface Light Source COB

Luckylight

Technical Data Sheet

CAUTIONS

Please read the following notes before using the product:

The LED's are devices which are materialized by combining blue LED's and special phosphors. Consequently the color of the LED's is changed a little by an operating current. Care should be taken after due consideration when using LED's.

(1) Moisture Proof Package:

When moisture is absorbed into package it may vaporize and expand during soldering. There is a possibility that this can cause exfoliation of the contacts and damage to the optical characteristics of the LED's. For this reason, the moisture proof package is used to keep moisture to a minimum in the package.

(2) Storage Conditions

Before opening the package:

The LED's should be kept at 30°C or less and 60%RH or less. The LED's should be used with in a year. When storing the LED's. Moisture proof packaging with absorbent material (silica gel) is recommended. After opening the package:

The LED's should be kept at 30°C or less and 50%RH or less. The LED's should be soldered within 168 hours (7days) after opening the package. If unused LED's remain, they should be stored in moisture proof packages, such as sealed containers with packages of moisture absorbent material (silica gel). It is also recommended to return the LED's to the original moisture proof bag and to reseal the moisture proof bag again. If the moisture absorbent material (silica gel) has faded away or the LED's have exceeded the storage time, baking treatment should be performed using the following conditions. Baking treatment: more than 48 hours at 65±5°C LEDGUHON LED electrode and lead free are comprised of a silver plated copper alloy .The silver surface may be affected by environments which contain corrosive gases and so on. Please Avoid conditions which may cause the LED to corrode, tarnish or discolor. This corrosion or discoloration might lower solderability or might affect on optical characteristics. Please avoid rapid transitions in ambient temperature, especially in high humidity environments where condensation can occur.

(3) Heat Generation

Thermal design of the end product is of paramount importance. Please consider the heat generation of the LED when making the system design. The coefficient of temperature increase per input electric power is affected by the thermal resistance of the circuit board and density of LED placement on the board, as well as other components. It is necessary to avoid intense heat generation and operate within the maximum ratings given in this specification. The operating current should be decided after considering the ambient maximum temperature of LED's.

Spec No.: PBC20-11 Issue No.: G-Rev-4 Luckylight Electronics Co., Ltd Copyright © 2017 Luckylight All Rights Reserved Date: 12-Sep-2017 E-mail: sales@luckylight.cn http:// www.luckylight.cn Page: 8 / 10

Φ20-11mm, 9w White LED High power Surface Light Source COB

Luckylight

Technical Data Sheet

(4) Cleaning

It is recommended that isopropyl alcohol be used as a solvent for cleaning the LED 's. when using other solvents, it should be confirmed beforehand whether the solvents will dissolve the package and the resin or not. Freon solvents should not be used to clean the LED's because of worldwide regulations. Do not clean the LED's by the ultrasonic. When it is absolutely necessary, the influence of ultrasonic cleaning on the LED's depends on factors such as ultrasonic power and the assembled condition. Before cleaning, a pre-test should be done to confirm whether any damage to the LED's will occur °C

(5) Static Electricity

Static electricity or surge voltage damages the LED's. It is recommended that a wrist band or an anti-electrostatic glove be used when handling the LED's. All devices, equipment and machinery must be properly grounded. It is recommended that measures be taken against surge voltage to the equipment that mounts the LED's. When inspecting the final products in which LED's were assembled, it is recommended to check. Whether the assembled LED's are damaged by static electricity or not, it is easy to find static-damaged LED's by a light –on test or a VF test at a lower current (below 1mA is recommended). Damaged LED's will show some unusual characteristics such as the leak current remarkably increases, the forward voltage becomes lower, or the LED's do not light at the low current. Criteria (Vf>2.0V at If=0.5mA)

(6) Others

Care must be taken to ensure that the reverse voltage will not exceed the absolute maximum rating when using the LED's with matrix drive. The LED light output is strong enough to injure human eyes. Precautions must be taken to prevent looking directly at the LED's with unaided eyes for more than a few seconds. Flashing lights have been known to cause discomfort in people, you can prevent this by taking precautions during use. Also, people should be cautions when using equipment that has had LED's incorporated into it. The LED's described in this brochure are intended to be used for ordinary electronic equipment (such as office equipment , communications equipment, measurement instruments and household appliances) Consult LEDGUHON's sales staff in advance for information on the applications in which exceptional quality and reliability are required, particularly when the failure or malfunction of the LED's may directly jeopardize life or health (such as for airplanes, aerospace, submersible repeaters, nuclear reactor control systems, automobile, traffic control equipment, life support systems and safety devices). User shall not reverse engineer by disassembling or analysis of the LED's without having prior written consent from LEDGUHON when defective LED's are found, the User shall inform LEDGUHONG directly before disassembling or analysis. The formal specifications must be exchanged and signed by both parties before large volume purchase begins. The appearance and specifications of the product may be modified for improvement without notice

Date: 12-Sep-2017 E-mail: sales@luckylight.cn http:// www.luckylight.cn Page: **9** / **10**

Φ20-11mm, 9w White LED High power Surface Light Source COB



Technical Data Sheet



Terms and conditions for the usage of this document

- 1. The information included in this document reflects representative usage scenarios and is intended for technical reference only.
- 2. The part number, type, and specifications mentioned in this document are subject to future change and improvement without notice. Before production usage customer should refer to the latest datasheet for the updated specifications.
- 3. When using the products referenced in this document, please make sure the product is being operated within the environmental and electrical limits specified in the datasheet. If customer usage exceeds the specified limits, Luckylight will not be responsible for any subsequent issues.
- 4. The information in this document applies to typical usage in consumer electronics applications. If customer's application has special reliability requirements or have life-threatening liabilities, such as automotive or medical usage, please consult with Luckylight representative for further assistance.
- 5. The contents and information of this document may not be reproduced or re-transmitted without permission by Luckylight.