

Technical Data Sheet

MODEL NO: S170ANW4 0805 Package 2*1.25mm Chip LEDs

Features:

- Compatible with automatic placement equipment
- Compatible with reflow solder process
- White Dice

Applications:

- Automotive Telecommunication
- Indicators

Dice material	Emitted color	Lens Color	
InGaN	White	Water Clear	

Electrical/Optical Characteristics(Ta=25 $^{\circ}$ C)

Parameter	Test	Symbol	Value			l lmit
	Condition		Min	Тур	Max	Unit
Wavelength at peak emission	If=20mA	λ peak				nm
Spectral half bandwidth	If=20mA	Δλ		35		nm
ominant wavelength	If=20mA	Х	0.29		0.33	nm
Dominant wavelength		Υ	0.30		0.35	
Forward voltage	If=20mA	Vf		3.2	3.8	V
Luminous intensity	If=20mA	lv	180	750		mcd
Viewing angle at 50% lv	If=10mA	2 <i>\theta</i> 1/2		140		Deg
Reverse current	Vr=5V	lr			10	μА

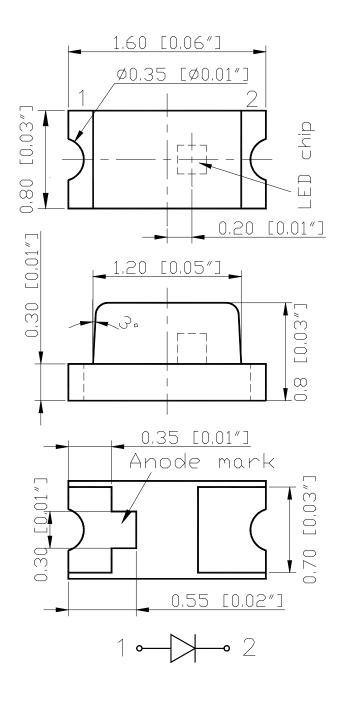
Absolute Maximum Ratings(Ta=25°C)

Parameter	Symbol	Value	Unit
Power dissipation	Pd	75	mW
Forward current	lf	30	mA
Reverse voltage	Vr	5	V
Operating temperature range	Top -40 ~+80	-40 ~+80	$^{\circ}\!\mathbb{C}$
Storage temperature range	Tstg	-40 ~+85	$^{\circ}\!\mathbb{C}$
Peak pulsing current (1/8 duty f=1kHz)	lfp	125	mA

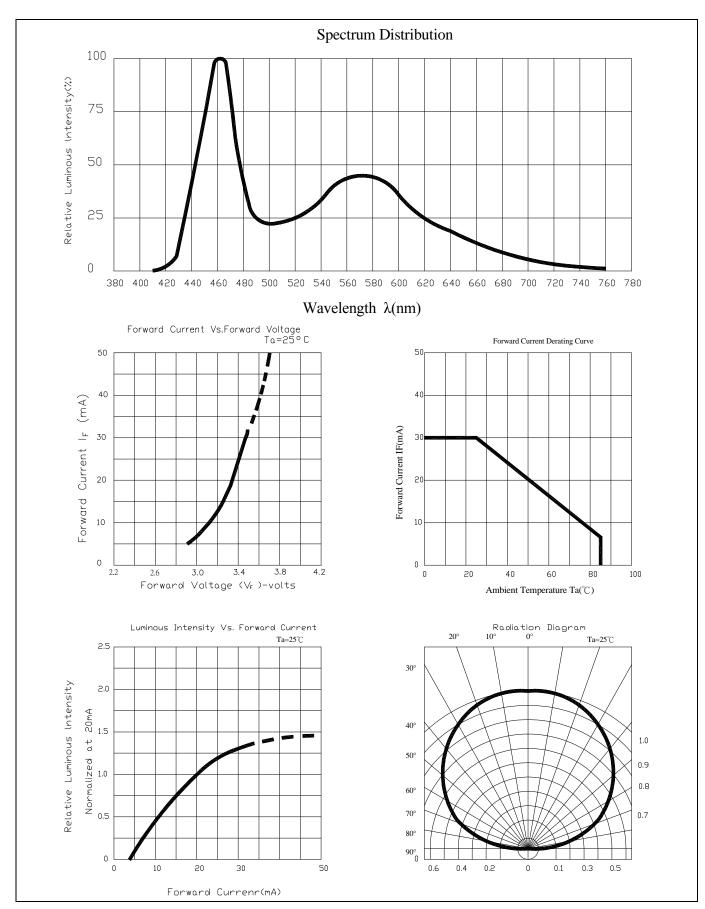


PACKAGING DIMENSIONS

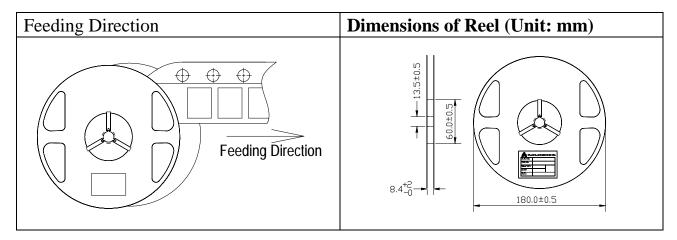
Unit:mm

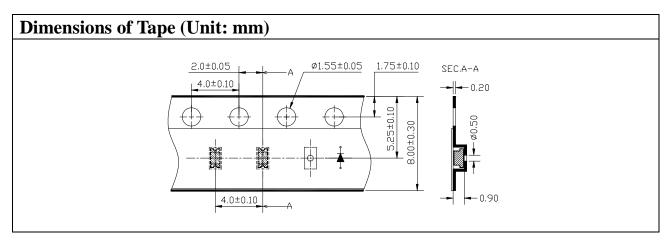


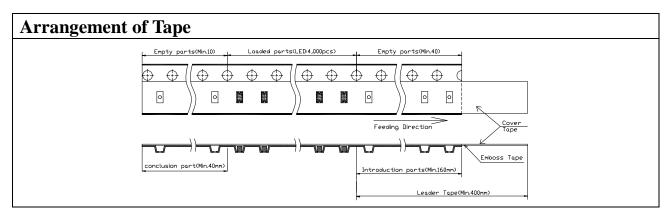




PACKAGING SPECIFICATIONS







NOTES

- 1. Empty component pockets are sealed with top cover tape;
- $2. \ The \ maximum \ number \ of \ missing \ lamps \ is \ two;$
- 3. The polarity mark is oriented towards the tape sprocket hole;
- 4. 4,000pcs/Reel.



PACKAGING SPECIFICATIONS

Packaging specifications Reel(3,000pcs) Moisture-proof bag Lable Lable Inside box Maximums seven reels Outside box Maximums four inside boxes

NOTES:

Reeled products (numbers of products are 3,000pcs) packed in a seal off moisture-proof bag along with a desiccant one by one, Seven moisture-proof bag of maximums (total maximum number of products are 21,000pcs) packed in an inside box (size: about 283mm x about 194mm x about 102mm) and four inside boxes of maximums are put in the outside box (size: about 410mm x about 254mm x about 229mm) Together with buffer material, and it is packed. (Part No., Lot No., quantity should appear on the label on the moisture-proof bag, part No. And quantity should appear on the label on the cardboard box.) The number of the loading steps of outside box (cardboard box) has it to three steps.



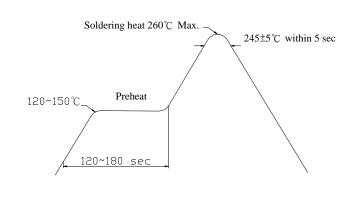
Descriptions:

The Chip-LED Taping is much smaller than lead frame type components, thus enable smaller board size, higher packing density, reduced storage space and finally smaller equipment to be obtained.

Besides, lightweight makes them ideal for miniature application, etc.

Soldering heat reliability (DIP):

Please refer to the following figure:



Precautions For Use:


Over - current - proof

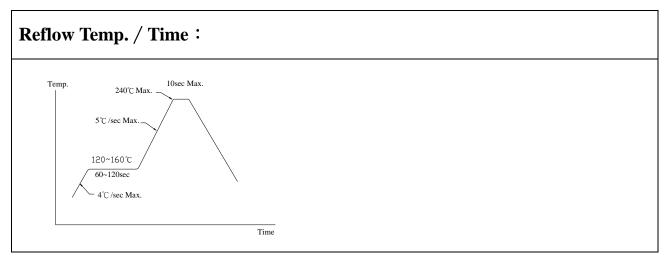
Customer must apply resistors for protection, otherwise slight voltage shift will cause big current change (Burn out will happen)

Storage

- 1. The operation of temperature and R.H. are : 5° C $\sim 30^{\circ}$ C, 60%R.H. Max.
- 2. Once the package is opened, the products should be used within a week. Otherwise, they should be kept in a dampproof box with desiccating regent. Considering the tape life, we suggest our customers to use our products within 1.5 year (from production date).
- 3. It's recommended to bake before soldering when the package is unsealed after 72 hrs. The condition is : $60^{\circ}\text{C}\pm5^{\circ}\text{C}$ for 15hrs.







	Reliability Test Items And Conditions			
The reliability of products shal be satisfied with items listed below.				

No.	Items	Test Condition	Test	Sample
140.	items	rest Condition	Hours/Cycles	Size
1	Solder Heat	TEMP : 260°C ±5°C	5 sec	48 pcs
2	Temperature Cycle	90°C ~ 25°C ~ -30°C ~ 25 °C 30m 5m 30m 5m	300Cycles	48 Pcs
3	Thermal Shick	100°C ~ -55°C 10m 10m	100Cycles	48 Pcs
4	Operation Life	If=20mA	1000 Hrs	48 Pcs
5	High Temperature Storage	Temp:90°C	1000Hrs	48 Pcs
6	Low Temperature Storage	Temp:-30°C	1000Hrs	48 Pcs
7	High Temperature/High Humidity	80°C / R.H80%	1000Hrs	48 Pcs