

1.6X1.25mm BI-COLOR SMD CHIP LED LAMP

Part Number: KPTB-1612SURKCGKC

Hyper Red Green

Features

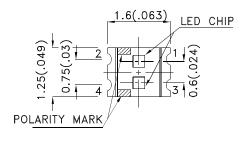
- 1.6mmx1.25mm SMT LED, 0.65mm thickness.
- Bi-color,low power consumption.
- Wide viewing angle.
- Ideal for backlight and indicator.
- Various colors and lens types available.
- Package: 2000pcs / reel.
- Moisture sensitivity level : level 3.
- RoHS compliant.

Description

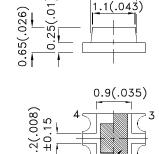
The Hyper Red source color devices are made with Al-GaInP on GaAs substrate Light Emitting Diode.

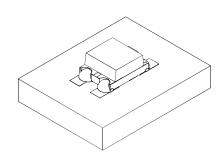
The Green source color devices are made with AlGaInP on GaAs substrate Light Emitting Diode.

Package Dimensions



SURK
$$2 \longrightarrow 1$$
 CGK $4 \longrightarrow 1 \longrightarrow 3$





Notes:

- 1. All dimensions are in millimeters (inches).
- 2. Tolerance is ±0.2(0.008") unless otherwise noted.

POLARITY MARK

- 3. The specifications, characteristics and technical data described in the datasheet are subject to change without prior notice.
- 4. The device has a single mounting surface. The device must be mounted according to the specifications.

SPEC NO: DSAC2363 APPROVED: WYNEC

REV NO: V.15 CHECKED: Allen Liu **DATE: NOV/04/2010**

DRAWN: Y.F.Lv



PAGE: 1 OF 6 ERP: 1203002054

Selection Guide

Part No.	Dice	Lens Type	lv (mcd) [2] @ 20mA		Viewing Angle [1]
		,	Min.	Тур.	201/2
KPTB-1612SURKCGKC	Hyper Red (AlGaInP)	Water Clear	120	200	120°
	Green (AlGaInP)	Water Clear	20	55	

- Notes:
 1. 01/2 is the angle from optical centerline where the luminous intensity is 1/2 of the optical peak value.
 2. Luminous intensity/ luminous Flux: +/-15%.

Electrical / Optical Characteristics at TA=25°C

Symbol	Parameter	Device	Тур.	Max.	Units	Test Conditions
λpeak	Peak Wavelength	Hyper Red Green	650 574		nm	IF=20mA
λD [1]	Dominant Wavelength	Hyper Red Green	630 570		nm	I==20mA
Δλ1/2	Spectral Line Half-width	Hyper Red Green	28 20		nm	I==20mA
С	Capacitance	Hyper Red Green	35 15		pF	VF=0V;f=1MHz
VF [2]	Forward Voltage	Hyper Red Green	1.95 2.1	2.5 2.5	V	I==20mA
lR	Reverse Current	Hyper Red Green		10 10	uA	V _R = 5V

Notes:

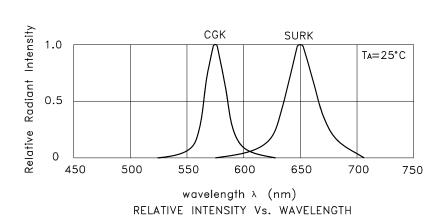
- 1.Wavelength: +/-1nm. 2. Forward Voltage: +/-0.1V.

Absolute Maximum Ratings at TA=25°C

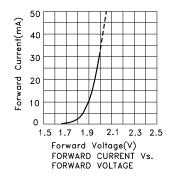
Parameter	Hyper Red	Green	Units		
Power dissipation	75	75	mW		
DC Forward Current	30	30	mA		
Peak Forward Current [1]	185	150	mA		
Reverse Voltage		V			
Operating Temperature	-40°C To +85°C				
Storage Temperature	-40°C To +85°C				

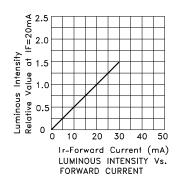
1. 1/10 Duty Cycle, 0.1ms Pulse Width.

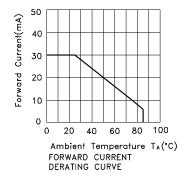
SPEC NO: DSAC2363 **REV NO: V.15** DATE: NOV/04/2010 PAGE: 2 OF 6 APPROVED: WYNEC **CHECKED: Allen Liu** DRAWN: Y.F.Lv ERP: 1203002054

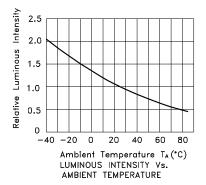


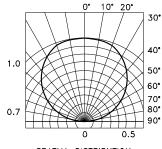
KPTB-1612SURKCGKC Hyper Red









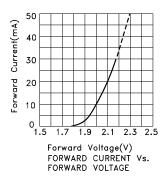


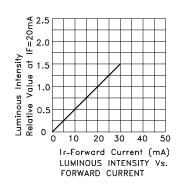
SPATIAL DISTRIBUTION

 SPEC NO: DSAC2363
 REV NO: V.15
 DATE: NOV/04/2010
 PAGE: 3 OF 6

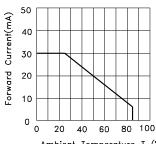
 APPROVED: WYNEC
 CHECKED: Allen Liu
 DRAWN: Y.F.Lv
 ERP: 1203002054

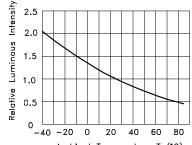
Green

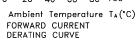




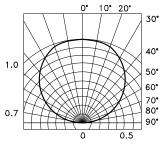
2.5











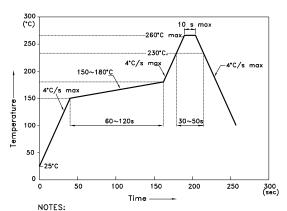
SPATIAL DISTRIBUTION

SPEC NO: DSAC2363 **REV NO: V.15** DATE: NOV/04/2010 PAGE: 4 OF 6 APPROVED: WYNEC **CHECKED: Allen Liu** DRAWN: Y.F.Lv ERP: 1203002054

KPTB-1612SURKCGKC

Reflow soldering is recommended and the soldering profile is shown below. Other soldering methods are not recommended as they might cause damage to the product.

Reflow Soldering Profile For Lead-free SMT Process.



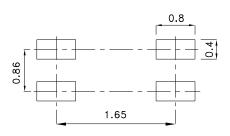
- NOTES:

 1.We recommend the reflow temperature 245°C(+/-5°C). The maximum soldering temperature should be limited to 260°C.

 2.Don't cause stress to the epoxy resin while it is exposed to high temperature.

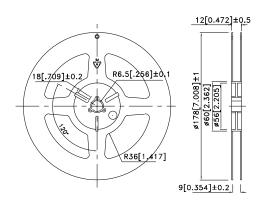
 3.Number of reflow process shall be 2 times or less.

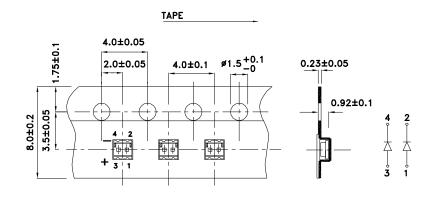
Recommended Soldering Pattern (Units: mm; Tolerance: ± 0.1)



Tape Dimensions (Units : mm)

Reel Dimension

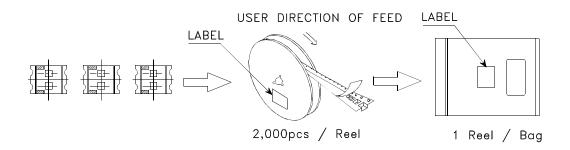


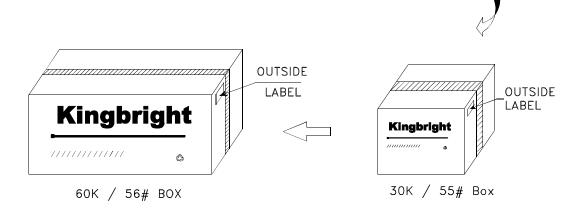


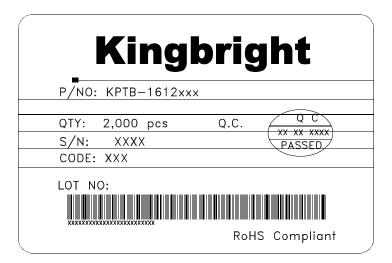
SPEC NO: DSAC2363 **REV NO: V.15 DATE: NOV/04/2010** PAGE: 5 OF 6 APPROVED: WYNEC **CHECKED: Allen Liu** DRAWN: Y.F.Lv ERP: 1203002054

PACKING & LABEL SPECIFICATIONS

KPTB-1612SURKCGKC







SPEC NO: DSAC2363 APPROVED: WYNEC REV NO: V.15 CHECKED: Allen Liu DATE: NOV/04/2010 DRAWN: Y.F.Lv PAGE: 6 OF 6 ERP: 1203002054