SPECIFICATION

Customer : Micros

受 控

Applied To :

Product Name: Horn Speaker

Model Name : KPH-100T-8-6842

Drawing No. : KFC6842

Signature of Appronal

Signature of KEPO

Approved by	Checkde by	Issued by	Date
Jan 1	ms,	司學發	

宁波凯普电子有限公司



Ningbo Kepo Electronics Co.,Ltd.

宁波东钱湖镇东钱湖工业区宝源路 25 号

TEL:+86-574-88370330 FAX:+86-574-88370329

No.25 Baoyuan road Dongqian Lake, Industry Area, Dongqian town, Ningbo City, China(Post Code:315121)

Sales@chinaacoustic.com www.chinaacoustic.com

Spe	cification for Horn Speaker	Page	2/8
		Revision No.	1.0
Model No.	KPH-100T-8-6842	Drawing No.	KFC6842

CONTENTS

- 1. Scope
- 2. General
- 3. Electrical and Acoustic Characteristics.
- 4. Reliability Test
- 5. Measurement Block Diagram & Response curve
- 6. Dimensions
- 7. Packing
- 8. Revision

Spe	cification for Horn Speaker	Page	3/8
		Revision No.	1.0
Model No.	KPH-100T-8-6842	Drawing No. KFC6842	KFC6842

1. Scope

This specification is applied to the Siren used for sounder in alarm systems. Please contact us when using this product for any other applications than described in the above.

2. General

2.1 Out-Diameter : 102 mm 2.2 Height : 110 mm 2.3 Length : 106 mm 2.4 Weight : 355 g \pm 10g

2.5 Operating Temperature range:

-20 ~+60 ℃ without loss of function

2.6 Store Temperature range:

-20 ~+60 ℃ without loss of function

3. Electrical and Acoustic Characteristics.

Test condition: $15 \sim 35 \,^{\circ}\mathrm{C}$, $25\% \sim 85\% \,^{\circ}\mathrm{RH}$, $860 \sim 1060 \,^{\circ}\mathrm{mbar}$

No	Items	Specification		
1	Impedance	$8 \Omega \pm 20\%$		
2	Sound Pressure Level	≥100 dB 1W /1m at 1300-2300 AVG B&K		
3	Resonance Frequency	900 Hz ± 20%		
4	Frequency Range	900 ~4KHz		
5	Input Power	Rated 15 W / Max. 20 W		
6	Magnet size	Φ60*32*10 mm(Dia.*dia.*H)		
7	Buzz and Rattle	Should not be audible buzzes,rattles when the 10.95V sine wave signal swept at frequency range.		
8	Polarity	When supplied plus D.C. voltage to (+) white line, the diaphragm must move to forward.		
9	Case Material/Color	ABS/White		

Spe	cification for Horn Speaker	Page	4/8
·		Revision No.	1.0
Model No.	KPH-100T-8-6842	Drawing No.	1.0

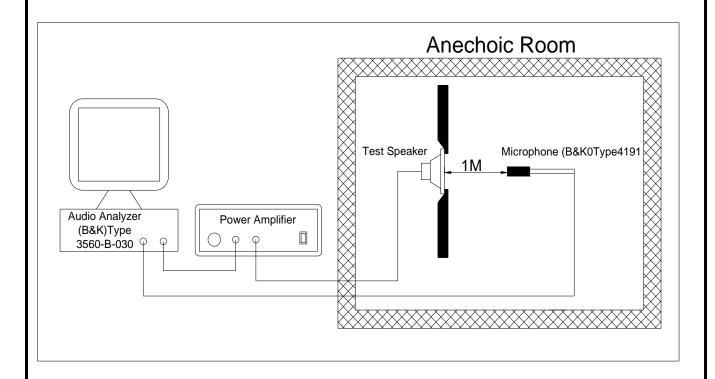
4. Reliability Test

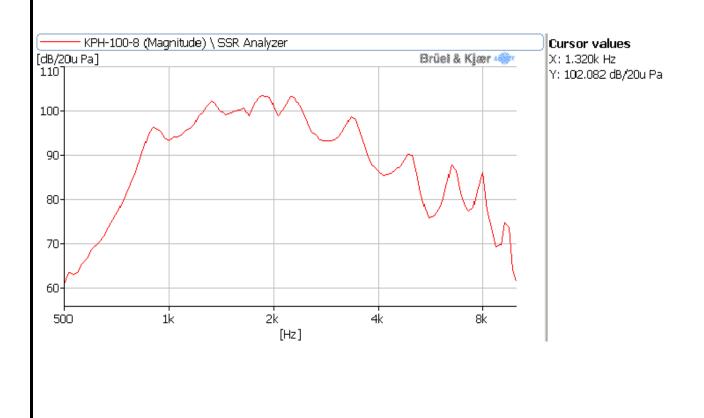
After test(1 \sim 6item), the Electronic Siren S.P.L . difference shall be within \pm 10dB, and the appearance not exist any change to be harmful to normal operation(e.g.cracks,rusts,damages and especially distortion).

No	Items	Specification	
1	High Temperature After being woked in a chamber with +60±2 °C for 2h and the being placed in natural condition for 2h, sounder shall be measur		
2	Low Temperature Test	First being worked in a chamber with -20±2 °C for 2h and then being placed in a chamber with -20±2 °C for 16h, finally being placed in natural condtion for 2h, sounder shall be measured.	
3	After being placed in a chamber with 90 to 95%R.H. at +40±2°C for 2 h and then being placed in natural condition for 2h , sounder shall be measured.		
4	Shock Test	Under acceleration of peak100m/s ² (10g) & half sine wave pulse (pulse time is 16ms)condition.run into product 1000 times continuously.	
5	Horn shall be measured after being applied vibration of amplit Vibration Test 1.5mm with 10to 30Hz band of vibration frequency to each of 3 perpendicular directions for 2 hour.		
6	Drop Test	A speaker is dropped from 1m in length on 75° speaker inclination and a magnetic circuit of speaker is hitte to the restraint metal. After the test, magnetic circuit should not drop out Restraint Metal and speakr should be measured.	
7	Load test	After being applied loading white noise with input power 15W(10.95Vrms.) for 48 hours, then placed in natural condition for 1 hour, speaker shall be measured.	

Spe	cification for Horn Speaker	Page	5/8
openioation for from opeanor		Revision No.	1.0
Model No.	KPH-100T-8-6842	Drawing No.	KFC6842

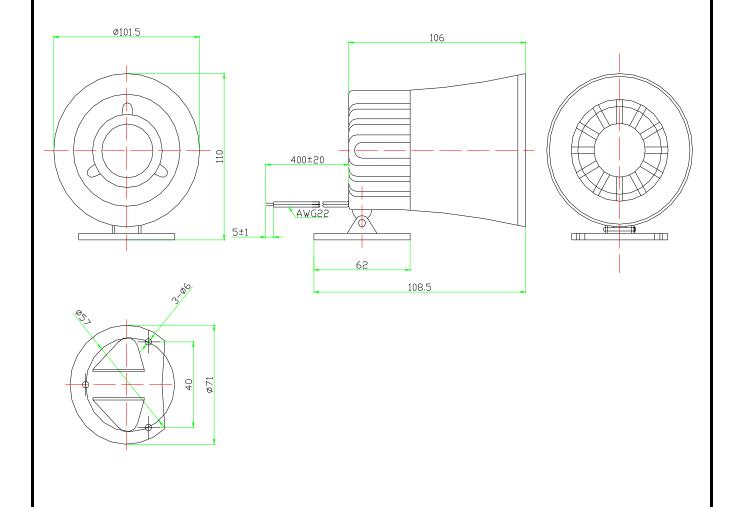
5. Measurement Block Diagram & Response curve





Spe	cification for Horn Speaker	Page	6/8
opedineation for From opeditor		Revision No.	1.0
Model No.	KPH-100T-8-6842	Drawing No.	KFC6842

7. Dimensions



FIRST ANGLE PROJECTION

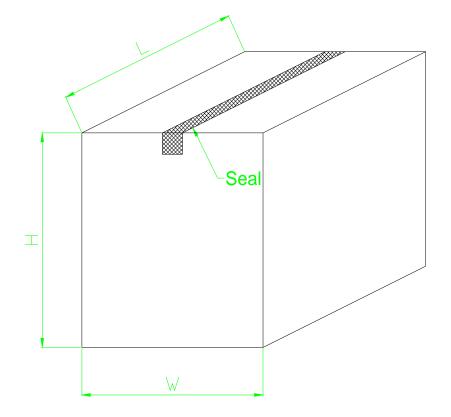
UNIT : mm
Tolerance : ±0.5

Spe	cification for Horn Speaker	Page	7/8
		Revision No.	1.0
Model No.	KPH-100T-8-6842	Drawing No.	1.0

8. Packing

Each minimum package unit of products shall be in a carton box and it shall be clearly marked with Part Number, quantity and outgoing inspection number.

There shall be no mechanical damage on products during tsansportation and/or in storage.



QTY: 30 PCS

L×W×H: 555X245X355 mm

	Spac	ificati	ion for Horn Speaker	Page	8/8
		mcan		Revision No.	1.0
Мо	Model No. KPH-100T-8-6842 Drawing No. KF		KFC6842		
	9. Revision	on			
Rev. No.	DATE	PAGE	DESCRIPTION		ВОМ
1.0	2012.06.16	8	Primary		