深圳市炬烜科技有限公司

CHIP SUN TECHNOLOGY CO., LTD

APPROVAL Sheet



CUSTOMER:	
DESCRIPTION:	SMD2520 50.000MHz Quartz Crystal Oscillator
MANUFACTURER PART NO.:	FXO50.000M3.3SM2-50DEW
CUSTOMER PART NO:	
USED IN MODEL:	
REVISION	A1

	承 认	APPROVAL
工程部	品质部	采购部
TECHNOLOGY DEPT.	QUALITY DEPT	PURCHASING DEPT.

Date: <u>August 27, 2021</u>

深圳市炬烜科技有限公司

X NEXE

CHIP SUN TECHNOLOGY CO., LTD

地址 ADD: 深圳市龙华新区大浪腾龙路淘金地电子商务孵化基 地 B 座 206

Rm. Rm 206, Tower B, Taojindi Building, Tenglong Road, Dalang

Street, Longhua New District, Shenzhen, China

电话 TEL: 86-755-83458796 传真 FAX: 86-755-83459818

网址 WEB ADD: http://www.chinachipsun.com

E-MAIL: sales01@chinachipsun.com

Rev	Revise page	Revise contents	<u>Date</u>	Ref.No.	Reviser
A1	ALL	Initial released	2021.8.27	N/A	DavidJiang

CHIP SUN TECHNOLOGY CO., LTD			
DESCRIPTION	OSC-SMD2520 50.000MHz ±50ppm 3.3V	Page:	
DATE	2021-08-27	2 / 11	

1. QUARTZ CRYSTAL OSCILLATOR SPECIFICATION

1.1 Frequency: 50.000MHz

1.2 Holder type: SMD2520

±50ppm Overall

Temperature stability is Inclusive of all conditions:

1.3 Frequency stability: Calibration Tolerance at +25°C,

frequency stability over the operating temperature range,

supply voltage change, output load changes, shock, vibration, and 1st year aging at +25°C.

1.4 Supply voltage: 3.3V_{DC}±10%

1.5 Input Current: 10mA max

1.6 Operable temperature range: -40° C To +85°C

1.7 Storage temperature range: -55° To +125 $^{\circ}$

1.8 Symmetry: 40~60% (at 50% VDC)

1.9 Rise& Fall Time: 10nS max (5nS Typical)

1.10 Output Load: HCMOS 15pF Typical, 30pF max

1.11 Output Low Level: 10%V_{DD} max

1.12 Output High level: 90%V_{DD} min

1.13 Output Wave form: Square

1.14 Pin 1 Connection: Tri-State

1.15 Start-up time: 10mS max

1.16 Aging: Less than ±3 ppm/Year

1.17 Insulation resistance: 500M Ω (DC100±10V)min

1.18 Output Waveform Refer to fig.1

1.19 Test circuit Refer to fig.2

1.20 Dimensions and marking Refer to page.3

1.21 Emboss carrier tape & reel Refer to page.5 and page.6

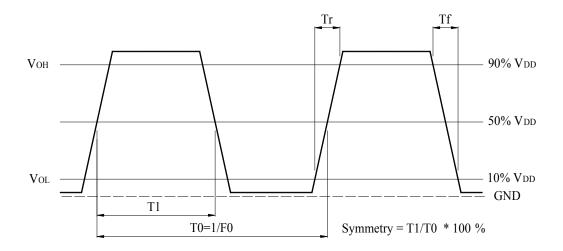
Standard atmospheric conditions

Unless otherwise specified, the standard range of atmospheric conditions for making measurement and tests are as follow:

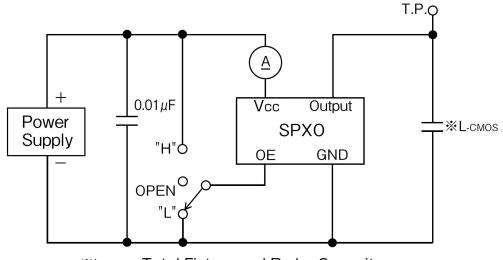
Ambient temperature : 25±3°C Relative humidity : 40%~70%

CHIP SUN TECHNOLOGY CO., LTD			
DESCRIPTION	OSC-SMD2520 50.000MHz ±50ppm 3.3V	Page:	
DATE	2021-08-27	3 / 11	

2. Output Waveform

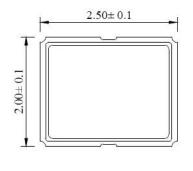


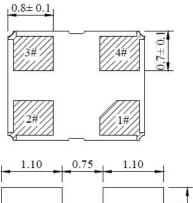
3. Test circuit



CHIP SUN TECHNOLOGY CO., LTD			
DESCRIPTION	OSC-SMD2520 50.000MHz ±50ppm 3.3V	Page:	
DATE	2021-08-27	4 / 11	

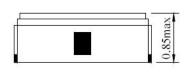
4. FXO221S MARKING & DIMENSIONS

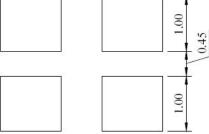




(UNIT: mm)

Pin	Connection
1	E/D
2	GND
3	Output
4	+V _{DD}





Reference drawing

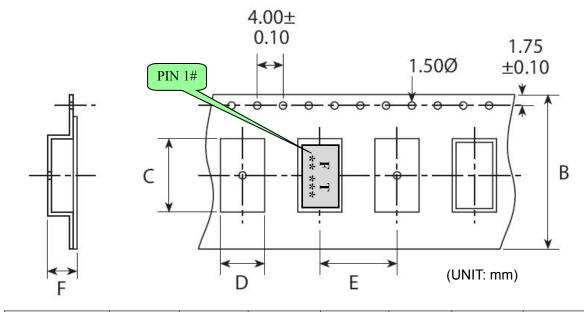
Base:
Alumina Ceramic (Al ₂ O ₃)
Metallized Pad: W
Ni Plating
Au Plating
Cap: Fe-Ni
(3) Crystal Enclosure Seal: Seal Seam
(4) Crystal Blank Rectangular At-Cut Quartz Crystal Blank
(5) Adhesive Silver Conductive Polyimide Resin
(6) Electrode Ag
(7)PAD Alumina Ceramic (W. Ni. Au)

The use prohibition chemistry substance of Table 1 of DHE-0204-1 (QA-QM-08) is not included in this item.

CHIP SUN TECHNOLOGY CO., LTD			
DESCRIPTION	OSC-SMD2520 50.000MHz ±50ppm 3.3V	Page:	
DATE	2021-08-27	5 / 11	

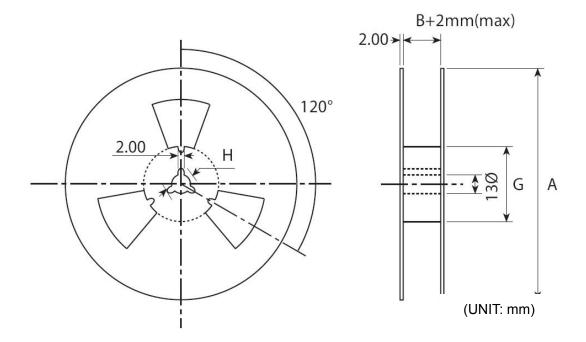
5. FXO221S EMBOSS CARRIER TAPE & REEL

a.) Dimensions of Carrier Tape



	A	В	С	D	Е	F	G	
OSC-SMD2520	180 ± 2.0	8.0±0.3	2.80 ± 0.10	2.30 ± 0.10	4.0 ± 0.1	1.1±0.1	60.5 ± 1.0	

b.) Dimensions of Reel



CHIP SUN TECHNOLOGY CO., LTD			
DESCRIPTION	OSC-SMD2520 50.000MHz ±50ppm 3.3V	Page:	
DATE	2021-08-27	6 / 11	

c.) Storage condition

Temperature: +40deg.C Max. Relative Humidity: 80% Max.

d.) Standard packing quantity

3,000PCS / REEL

e.) Material of the tape

Tape	Material
Carrier tape	A – PET
Top tape	Polyester

f.) Label contents

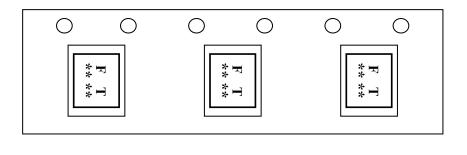
- .The type of product
- .Our specification No.
- .Your Part No.
- .Lot No.
- .Nominal Frequency
- .Quantity
- .Our Company Name

Sticks label for every reel.

PART NUMBER		
Lot. NO:		
HOLDER TYPE		
FREQUENCY		
REMAKS		
QUANTITY		
CHIP SUN TECHNOLOGY CO.,LTD		

g.) Taping method

Taping shall be placed in tapes in such manner as to assure that marking of the components is visible as per Fig.1

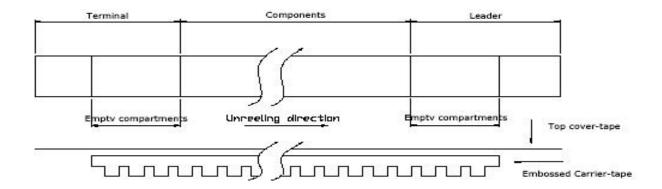


编带拉出方向

CHIP SUN TECHNOLOGY CO., LTD		
DESCRIPTION	OSC-SMD2520 50.000MHz ±50ppm 3.3V	Page:
DATE	2021-08-27	7 / 11

h.) Taping dimension

Leader	Cover-tape	The length of cover-tape in the leader is more than 400 mm including empty embossed area.
Leader	Carrier-tape	After all products were packaged, must remain more than twenty pieces or 400 mm empty area, which should be sealed by cover-tape.
Townsinal	Cover-tape	The tip of cover-tape shall be fixed temporary by paper tape and roll around the core of reel one round.
Terminal	Carrier-tape	The empty embossed area which are sealed by top cover-tape must remain more the 40 mm.



i.) Joint of tape

The carrier-tape and top cover-tape should not be jointed.

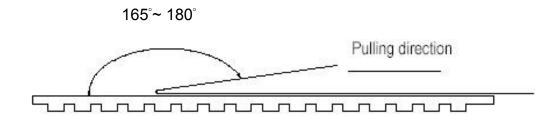
j.) Release strength of cover tape

It has to between 0.1N to 0.7N under following condition.

Pulling direction 165° to 180°

Speed 300mm/min.

Otherwise unless specified.

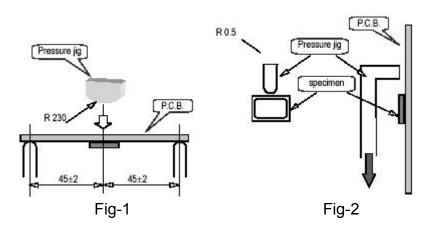


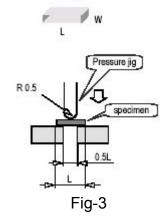
Other standards shall be based on JIS C 0806-1990.

CHIP SUN TECHNOLOGY CO., LTD		
DESCRIPTION	OSC-SMD2520 50.000MHz ±50ppm 3.3V	Page:
DATE	2021-08-27	8 / 11

6. Mechanical Endurance: Provided that measurement shall be carried out afterletting it alone in the room temperature for 1 hour.

	Item	Conditions	Specifications
1	Drop	Should be satisfied after dropping three times from the height of 100 cm onto hard wooden board of thickness more than 30mm.	The parameters of table 3 must be satisfied
2	Vibration	Should be satisfied after supplying following (1)Vibration Frequency: 10~55Hz (2)Cycle: 1 to 2 Min. (3)Full Cycle: 0.8mm P-P. (4)Direction: X.Y.Z (5)Time: 2 Hours / Each Direction	The parameters of table 3 must be satisfied
3	Substrate Bending	Mount the specimen on substrate. Apply the following pressure Direction: see Fig -1 Speed: 0.5 mm/sec Hours: 5 ± 1 sec Amount of substrate: 3 mm Max.	The parameters of table 3 must be satisfied
4	Adhesion	Mount the specimen on substrate. Apply the following pressure Direction: see Fig -2 Weight: 10N Hours: 10 ± 1 sec	The parameters of table 3 must be satisfied
5	Body strength	Mount the specimen on substrate. Apply the following pressure Direction: see Fig –3 Weight: 10N Hours: 10 ± 1 sec	The parameters of table 3 must be satisfied





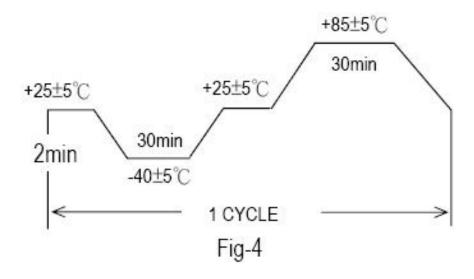
CHIP SUN TECHNOLOGY CO., LTD		
DESCRIPTION	OSC-SMD2520 50.000MHz ±50ppm 3.3V	Page:
DATE	2021-08-27	9 / 11

	1	T	
6	Seal	Less than 2.0 x 10-9 Pa.m3/sec by Helium leak detector. Also, no serial bubble is observed by Fluorinate tests.	
7	Solder ability	3 sec Dip in 235°C±5°C solder. (Use ROSIN type flux for solder.)	More than 90% of lead shall be covered by new solder.
8	Resistance to Soldering Heat	Run in Reflow Reflow soldering shall be allowed Only two(2) time. Available for Lead Free Soldering 260 deg.C 220 deg.C (1) Preheat 160~180 deg.C 120sec. (2) Primary heat 220 deg.C 60sec. (3) Peak 260 deg.C 10sec. Max.	The parameters of table 3 must be satisfied

CHIP SUN TECHNOLOGY CO., LTD		
DESCRIPTION	OSC-SMD2520 50.000MHz ±50ppm 3.3V	Page:
DATE	2021-08-27	10 / 11

7. Environmental Endurance: Provided that measurement shall be carried out afterletting it alone in the room temperature for 1 hour.

	Item	Conditions	Specifications
1	Humidity	Should be satisfied after letting it alone at $+60^{\circ}\text{C} \pm 2^{\circ}\text{C}$ in humidity of 90%~95% for 500 hours.	The parameters of table 1 must be satisfied. No physical damage.
2	Storage in Low Temperature	Should be satisfied after letting it alone at -40 $^{\circ}$ C±2 $^{\circ}$ C for 500 hours.	The parameters of table 1 must be satisfied. No physical damage.
3	Storage in High Temperature	Should be satisfied after letting it alone at $+85^{\circ}\text{C}\pm2^{\circ}\text{C}$ for 500 hours.	The parameters of table 1 must be satisfied. No physical damage.
4	Temperature Cycle	Should be satisfied after supplying the following temperature cycle (100 cycles). (Refer to Fig-4). Temperature shift from low to high, high to low shall be done in 1°C/min.	The parameters of table 1 must be satisfied. No physical damage.



CHIP SUN TECHNOLOGY CO., LTD		
DESCRIPTION	OSC-SMD2520 50.000MHz ±50ppm 3.3V	Page:
DATE	2021-08-27	11 / 11