



Wi-Fi 6/ 6E TRIPLE BAND EMBEDDED ANTENNA

Part Numbers: 2118907-1, 2118907-2 2118907-3, 2118907-4, 2118907-5 2118907-6, 2118907-7, 2118907-8 2118907-9

FEATURES & BENEFITS

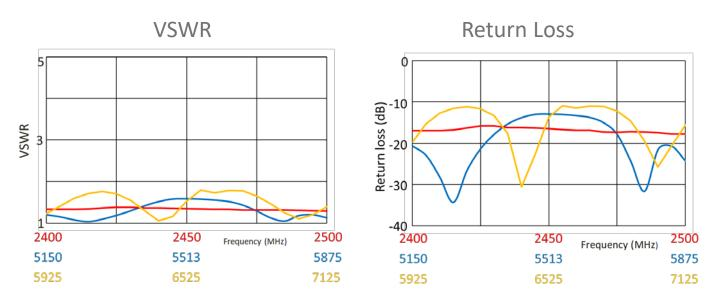
- Wi-Fi 6, also including WiFi 6E new 6GHz band, Bluetooth, ZigBee
- Flexible PCB antenna assembly
- Adhesive backing on the flexible PCB simplifies mounting within the device
- Global Frequency coverage
- Different cable length and connector options available

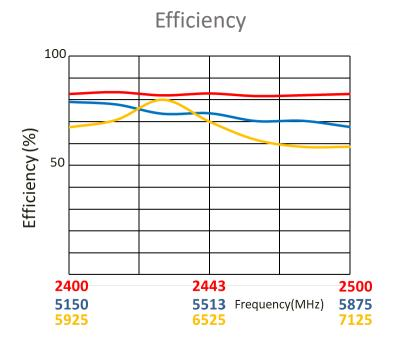
SPECIFICATIONS (Shown as 2118907-1 : Others can vary with different cable lengths.)

Frequency Range (MHz)	2400-2500	5150-5875	5925-7125	
VSWR	< 1.4:1	< 1.6:1	< 1.9:1	
	< 1.4.1	< 1.0.1	< 1.9.1	
Average Efficiency	82%	73%	75%	
Peak Gain	3.0 dBi	3.1 dBi	3.5 dBi	
Average Gain	-0.9dBi	-1.4dBi	-1.4dBi	
Power Handling	10-Watt cw			
Feed Point Impedance	50 ohms unbalanced			
Polarization	Linear			
Size	29.60 mm x 41.24 mm x 0.34 mm			
Weight	< 3.3 g			
Mounting	Adhesive Tape			
Mating Connector	MHF and MHF4-type Refer to page 5			
Cable (Coaxial)	1.37mm and 1.13mm Dia. Refer to page 5			
Operating Temperature	-40 to +85°C			
Storage Temperature	-40 to +85°C			
Hazardous Materials	A certificate of conformance is available from the product page on TE website.			



RF DATA (Shown as 2118907-1 : Others can vary with different cable lengths.)



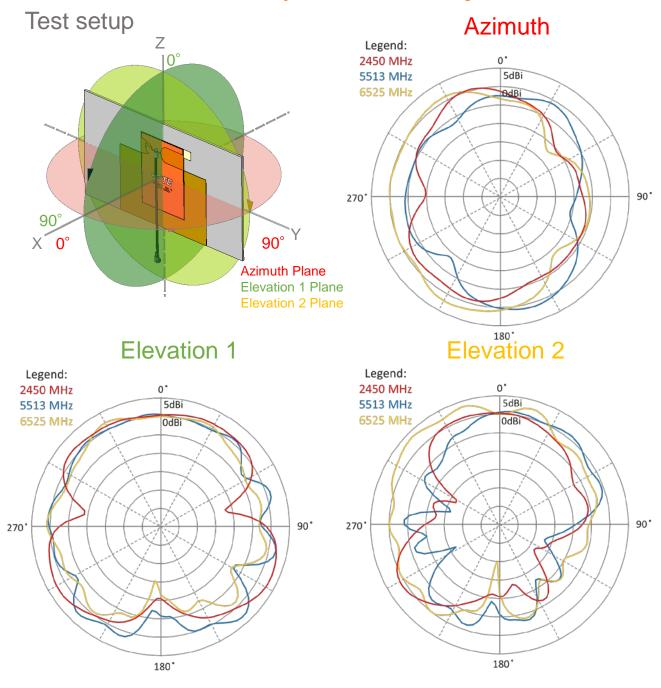


Data measured in free space and on plastic device enclosure



RADIATION PATTERN

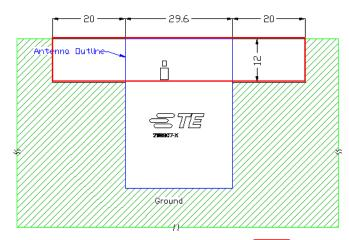
(Shown as 2118907-1: Others can vary with different cable lengths.)



Data measured in free space and on plastic device enclosure



MOUNTING GUIDE



NOTES: 1. No copper allowed in designated area on all PCB layers –

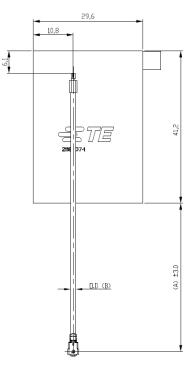
2. For more information please call TE.

Dimensions: mm Diagram is not to scale

KEEP OUT AREA

Antenna Outline 5.00(2X) Antenna Outline 5.00(2X) 5.00(2X) F.PS Grows 7/7/ 5.00(2X)

DIMENSIONS





Dimensions: mm Diagram is not to scale

Wi-Fi 6/6E TRIPLE BAND EMBEDDED ANTENNA

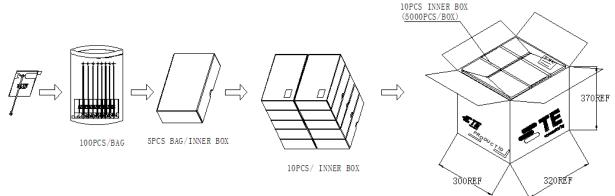
Standard Antenna Solutions



MATING COMPONENTS TO PART NUMBERS AND DIMENSIONS

	RECEPTACLE (TE PN: 2337019-1)	MHF-TYPE PLUG	1.37	4.527	115.0	2118907-1
	RECEPTACLE (TE PN: 2337019-1)	MHF-TYPE PLUG	1.37	1.968	50.0	2118907-2
	RECEPTACLE (TE PN: 2337019-1)	MHF-TYPE PLUG	1.37	3.937	100.0	2118907-3
	RECEPTACLE (TE PN: 2337019-1)	MHF-TYPE PLUG	1.37	5.905	150.0	2118907-4
	RECEPTACLE (TE PN: 2337019-1)	MHF-TYPE PLUG	1.37	7.784	200.0	2118907-5
	RECEPTACLE (TE PN: 2334884-1)	MHF4L-TYPE PLUG	1.13	1.968	50.0	2118907-6
	RECEPTACLE (TE PN: 2334884-1)	MHF4L-TYPE PLUG	1.13	3.937	100.0	2118907-7
	RECEPTACLE (TE PN: 2334884-1)	MHF4L-TYPE PLUG	1.13	5.905	150.0	2118907-8
	RECEPTACLE (TE PN: 2334884-1)	MHF4L-TYPE PLUG	1.13	7.784	200.0	2118907-9
IMAGE	PART NUMBER	CONNECTOR TYPE	MM	INCH	MM	PART
MATING COMPONENTS		(ON CABLE)	CABLE O.D(B)	BLE TH(A)	_	NUMBER

PACKAGING



TE TECHNICAL SUPPORT CENTER

USA: +1 (800) 522-6752 Canada: +1 (905) 475-6222 Mexico: +52 (0) 55-1106-0800 Latin/S. America: +54 (0) 11-4733-2200 Germany: +49 (0) 6251-133-1999 UK: +44 (0) 800-267666 France: +33 (0) 1-3420-8686 Netherlands: +31 (0) 73-6246-999 China: +86 (0) 400-820-6015

For phone numbers in other countries, go to te.com/support-center

te.com

TE Connectivity, TE Connectivity (logo) are trademarks. All other logos, products and/or company names referred to herein might be trademarks of their respective owners.

The information given herein, including drawings, illustrations and schematics which are intended for illustration purposes only, is believed to be reliable. However, TE Connectivity makes no warranties as to its accuracy or completeness and disclaims any liability in connection with its use. TE Connectivity's obligations shall only be as set forth in TE Connectivity's Standard Terms and Conditions of Sale for this product and in no case will TE Connectivity be liable for any incidental, indirect or consequential damages arising out of the sale, resale, use or misuse of the product. Users of TE Connectivity products should make their own evaluation to determine the suitability of each such product for the specific application.

 $\hbox{@\,}2020$ TE Connectivity Ltd. family of companies All Rights Reserved.

12/2021