

# FIS GAS SENSOR SP-19-01 for HYDROGEN DETECTION

Fig 1a. Sensing element

Fig 1b. Configuration

Sensitivity characteristics

Fig 3 shows the sensitivity

SP-19 (typical data).

the FIS gas sensors are

and gas concentration.

The sensor resistance

logarithmic function.

characteristics curves of the

Sensitivity characteristics of

expressed by the relationship

between the sensor resistance

decreases with an increase of

gas concentration based on a

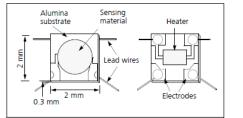
The SP-19-01 is a tin di-oxide semiconductor gas sensor which has a high sensitivity and selectivity to hydrogen. Using this model, detection of hydrogen is possible from low concentration ranges.

#### Structure

Gas sensitive semiconductor material is formed on the alumina substrate on which the gold electrodes are printed. A thick film heater of ruthenium oxide is printed on the reverse of the substrate and placed in the plastic housing.

#### **Operating conditions**

Fig 2 shows the standard operating circuit for this model. The change of the sensor resistance (RS) is obtained as the change of the output voltage across the fixed or variable resistor (RL). In order to obtain the best performance and specified characteristics, the values of the heater voltage (VH) circuit voltage (VC) and load resistance (RL) must be within the range of values given in the standard operating conditions shown in the Specification table on the next page.



100 mesh SUS 316 gauze

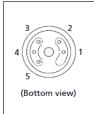
Plastic housing

Electrode and

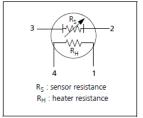
heater pins (Nickel)

Sensing element Plastic base

(double)





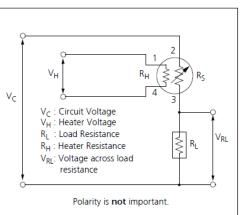




The sensitivity characteristics of the SP-19-01 is specified by the following parameters.

Sensor resistance level: at hydrogen 100 ppm
Sensor resistance change ratio: between hydrogen 100 ppm and 1000 ppm

See the specification table on the next page for further details.



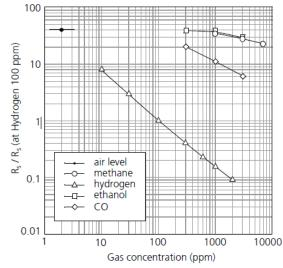


Fig 2. Standard circuit

SPECIFICATIONS

Fig3. Sensitivity characteristics



# Specifications

## A. Standard Operating conditions

Symbol	Parameter	Specification	Conditions etc.
VH	Heater voltage	5.0 V ± 4%	AC or DC
VC	Circuit voltage	5.0 V ± 4%	AC or DC
RL	Load resistance	Variable	P <sub>s</sub> < 15 mW
RH	Heater resistance	56Ω ± 2Ω	at room temperature
IH	Heater current	80 mA (Typical value)	IH = VH / RH
PH	Heater power consumption	315 mW (Typical value)	$PH = VH^2 / RH$
PS	Power dissipation of sensing element	Less than 15 mW	$P_{S}=\frac{(VC-VRL)^{2}}{R}$

#### **B. Environmental conditions**

Symbol	Parameter	Specification Conditions et	
T <sub>ao</sub>	Operating temperature	-10 °C to 50 °C	
T <sub>as</sub>	Storage temp	-20 °C to 60 °C	
RH	Relative humidity	Less than 95%RH	
(()_)	Oxygen	21% ± 1% (Standard condition)	Absolute minimum level : more than 18%.
	concentration	The sensitivity characteristics are influenced by the variation in oxygen concentration. Please consult FIS for details.	

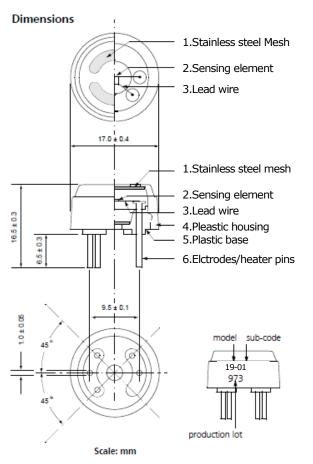
#### C. Sensitivity characteristics

Model	SP-19-01		
Symbol	Parameter	Specification	Conditions etc.
Rs	Sensor resistance	$0.5k\Omega$ to $5k\Omega$	Hydrogen 100 ppm
a	Sensitivity slope	0.60 to 1.2	log(Rs(1000 ppm) / Rs(100ppm)) log(1000/100)
Standard Test Conditions:		Temp: $20 \ \mbox{\ensuremath{\mathbb{C}}\ } \pm 2 \ \mbox{\ensuremath{\mathbb{C}}\ } VC:10.0\pm1\%$ Humidity:65% $\pm 5\%$ VH:5.0 $\pm1\%$ (in clean air)RH:3.9 k $\Omega\pm5\%$ Pre-heating time: more than 48 hour	

#### **D. Mechanical characteristics**

Items	Conditions	5	Specifications
Vibration	Frequency: : Vertical amplitude: Duration:	100cpm 4mm 1hour	Should satisfy the specifications shown in the sensitivity characteristics after test.
Drop	Acceleration: Number of impacts:	100 G 5 times	characteristics after test.

#### Please contact



Weight : 1.75g

### E. Parts and Materials

No.	Parts	Materials
1	Stainless steel mesh	SUS 316 (100 mesh, double)
2	Sensing element	Tin dioxide (SnO2)
3	Lead wire	Gold alloy (Au-Pd-Mo)
4	Plastic housing	Nylon 46 (UL94HB)
5	Plastic base	Nylon 66 (UL94HB)
6	Heater/electrode pins	Nickel

#### MARCH, 2017

FIS Inc. 3-36-3,Kitazono Itami,Hyogo 664-0891 Japan
Tel:+81-72-780-1800
Fax: +81-72-785-0073
http://www.fisinc.co.jp

In the interest of continued product improvement, we reserve the right to change design features without prior notice.