1W, Fixed input voltage, isolated & unregulated single output



#### Patent Protection RoHS

### **FEATURES**

- Operating temperature range: -40°C to +85°C
- High power density
- Compact SIP package
- Isolation voltage: 1.5K VDC
- Meet automobile electronic standard: **EMC** specifications requirements
- No external component required
- International standard pin-out

B0560LS-1WR2 is specially designed for applications where an isolated voltage is required in a distributed power supply system. It is suitable

- 1. Where the voltage of the input power supply is stable (voltage variation: ±10%Vin);
- 2. Where isolation between input and output is necessary (isolation voltage ≤ 1500VDC);
- 3. Where the output voltage regulation is not strictly required;
- 4. Typical application: digit circuit, normal low-frequency artificial circuit, data switching circuit and battery management system (BMS) with balance control scheme of power supply circuit condition, etc.

Selection Guide					
	Input Voltage (VDC)	Output		Efficiency	Max. Capacitive
Part No.	Nominal (Range)	Output Voltage (VDC)	Output Current (mA) (Max./Min.)	(%, Min./Typ.) @ Full Load	Load (µF)
B0560LS-1WR2	5 (4.5-5.5)	60	17/2	73/77	10

Input Specifications					
Item	Operating Conditions	Min.	Тур.	Max.	Unit
Input Current (full load / no-load)			50/260	75/	mA
Reflected Ripple Current		-0.7		9	mA
Surge Voltage (1sec. max.)			100		VDC
Input Filter		Filter capacitor			
Hot Plug		Unavailable			

Output Specification	ns				
Item	Operating Conditions	Min.	Тур.	Max.	Unit
Output Voltage Accuracy		See tolerance envelope curve (Fig. 1)			
Line Regulation	Input voltage change: ±1%			±1.2	
Load Regulation	10%-100% load	-	-	15	%
Ripple & Noise*	20MHz bandwidth		60	200	mVp-p
Temperature Coefficient	Full load	-	-	±0.03	%/℃
Short Circuit Protection**				1	s

Note: \* Ripple and noise are measured by "parallel cable" method, please see DC-DC Converter Application Notes for specific operation;

<sup>\*\*</sup> Supply voltage must be discontinued at the end of short circuit duration.

General Specifications					
Item	Operating Conditions	Min.	Тур.	Max.	Unit
Isolation Voltage	Input-output, with the test time of 1 minute and the leak current lower than 1mA	1500			VDC
Isolation Resistance	Input-output, isolation voltage 500VDC	1000			ΜΩ
Isolation Capacitance	Input-output, 100KHz/0.1V	-	10		рF

**MORNSUN**<sup>®</sup>

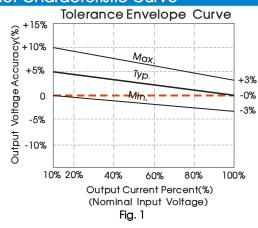
MORNSUN GUANGZHOU SCIENCE & TECHNOLOGY CO.,LTD.

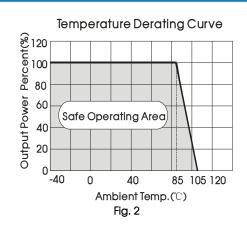
Operating Temperature	Derating when operating temperature up to $85^\circ\!\!\!\!^\circ$ , (see Fig. 2)	-40		85	
Storage Temperature		-55		125	℃
Casing Temperature Rise	Ta=25°C, nominal input, full load output	_	25	_	
Pin Welding Resistance Temperature	Welding spot is 1.5mm away from the casing, 10 seconds	-	-	300	
Storage Humidity	Non-condensing	-		95	%RH
Switching Frequency	Full load, nominal input voltage		200		KHz
MTBF	MIL-HDBK-217F@25℃	3500	-	-	K hours

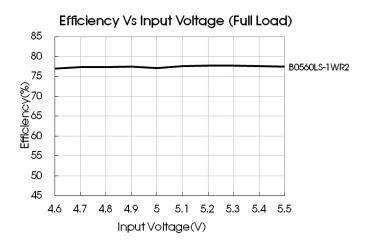
Physical Specifications	
Casing Material	Black flame-retardant and heat-resistant plastic (UL94 V-0)
Dimensions	19.65*7.05*10.16mm
Weight	2.4g(Typ.)
Cooling Method	Free air convection

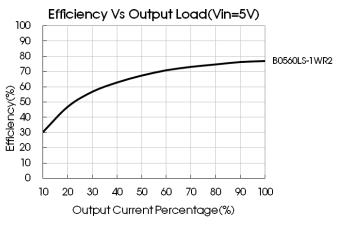
EMC Specifications		
CE		CISPR25 CLASS 3 (see Fig. 4 for recommended circuit)
EMI RE	RE	CISPR25 CLASS 3 (see Fig. 4 for recommended circuit)
EMS	ESD	ISO 10605 Contact ±8KV perf. Criteria B

# Product Characteristic Curve





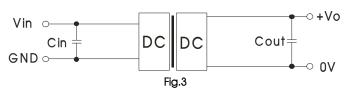




### Design Reference

#### 1. Typical application circuit

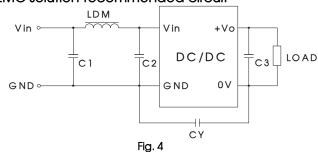
If it is required to further reduce input and output ripple, a filter capacitor may be connected to the input and output terminals, see Fig.3. Moreover, choosing a suitable filter capacitor is very important, start-up problems may be caused if the capacitance is too large. Under the condition of safe and reliable operation, the recommended capacitive load values are shown in Table 1.



#### Recommended capacitive load value table (Table 1)

Vin	Cin	Single Vo	Cout
(VDC)	(µF)	(VDC)	(µF)
5	4.7	60	10

### 2. EMC solution-recommended circuit



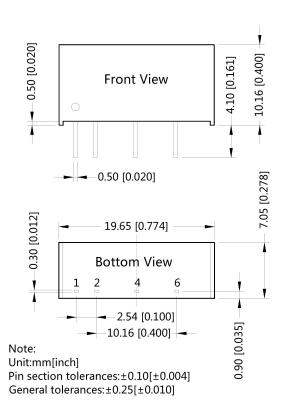
Input voltage (VDC)		5
	C1	4.7µF /25V
	C2	100pF/50V
EMI	C3	Refer to the Cout in Fig.3
	LDM	6.8µH
	CY	100pF/2000V

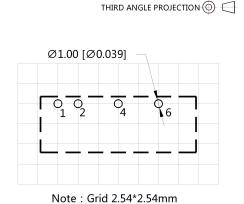
### 3. Output load requirements

In order to ensure the converter can work reliably with high efficiency, the minimum load should not less than 10% rated load when it is used. If the needed power is indeed small, please parallel a resistor on the output side (The sum of the efficient power and resistor consumption power is not less than 10%).

4. For more information please find DC-DC converter application notes on www.mornsun-power.com

# Dimensions and Recommended Layout





 Pin-Out

 Pin
 Function

 1
 Vin

 2
 GND

 4
 0V

 6
 +Vo



#### Notes:

- Packing information please refer to Product Packing Information which can be downloaded from www.mornsun-power.com. Packing bag number: 58200001;
- 2. If the product is not operated within the required load range, the product performance cannot be guaranteed to comply with all parameters in the datasheet;
- 3. The maximum capacitive load offered were tested at input voltage range and full load;
- 4. Unless otherwise specified, parameters in this datasheet were measured under the conditions of Ta=25°C, humidity<75%RH with nominal input voltage and rated output load;
- 5. All index testing methods in this datasheet are based on our Company's corporate standards;
- 6. We can provide product customization service, please contact our technicians directly for specific information;
- 7. Specifications are subject to change without prior notice.

# MORNSUN Guangzhou Science & Technology Co., Ltd.

Address: No. 5, Kehui St. 1, Kehui Development Center, Science Ave., Guangzhou Science City, Luogang District, Guangzhou, P. R. China Tel: 86-20-38601850-8801 Fax: 86-20-38601272 E-mail: info@mornsun.cn

**MORNSUN®** 

MORNSUN GUANGZHOU SCIENCE & TECHNOLOGY CO.,LTD.