


### 1W, AC/DC converter



**RoHS** 

Model marking with number, such as "0105" means "LS01-15B05SS"

### **FEATURES**

- Input voltage range: 85-264VAC/70-400VDC
- Over current protection and short circuit protection
- High efficiency, high power density
- Low power consumption, green power
- Industrial grade
- Open frame, urtal-slim SIP package
- Flexible design of peripheral circuit reduces layout problems

LS01-15BXXSS series is a high efficiency green power modules provided by Mornsun. The features of this series are: Accept either AC or DC input, wide input voltage, high efficiency, low loss, safety isolation etc. All models are particularly suitable for the applications such as industrial, electric power, instrumentation, smart home which do not have high requirement on EMC.EMC application circuit must be added if the products need to be applied to EMC harsh environment .

Selection Guide				
Model	Output Power	Nominal Output Voltage and Current(Vo/Io)	Efficiency (230VAC,%/Typ.)	Max. Capacitive Load (uF)
LS01-15B05SS		5V/200mA	66	220
LS01-15B09SS		9V/111mA	67	100
LS01-15B12SS	1W	12V/83mA	70	100
LSO1-15B15SS		15V/67mA	69	100
LS01-15B24SS		24V/42mA	68	100

Input Specifications					
ltem	Operating Conditions	Min.	Тур.	Max.	Unit
	Conventional	100		240	VAC
Input Voltage Range	AC input	85		264	VAC
	DC input	70		400	VDC
Input frequency		47		440	Hz
	115VAC			0.12	
Input current	230VAC			0.06	
ham and the second second	115VAC		9		A
Inrush current	230VAC		15		

Item	Operating Conditions	Min.	Typ.	Max.	Unit
	LS01-15B05SS			±8	
	LS01-15B09SS				-
Output Voltage Accuracy	LS01-15B12SS		-	_	
	LS01-15B15SS	-		±5	%
	LS01-15B24SS	-	-		
Line Regulation	Full load		±1.5		
Load Regulation	5%-100% load		±2.5		
Output Ripple & Noise*	20MHz bandwidth (peak-peak value)		50	120	mV
Temperature Drift Coefficient		-	±0.15		%/°C
Stand-by Power Consumption		-	-	0.5	W
Short Circuit Protection			Continuous,	self-recovery	1
Over-current Protection			≥110%lo se	lf-recovery	
Min. Load		5			%

#### 2014.02.12-A/0 Page 1 of 5

# AC/DC Converter

### LSO1-15BXXSS Series

# **MORNSUN®**

	115VAC input	 40	 -
Hold-up Time	230VAC input	 180	 ms

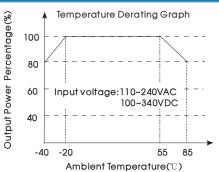
Note: \*Ripple and Noise measuring refer to "ripple and noise measure figure", please see AC-DC Converter Application Notes for specific operation methods.

General Spe	cifications					
ltem		Operating Conditions	Min.	Тур.	Max.	Unit
Isolation Voltage	Input-output	Test time: 1min	3000			VAC
Operating Tempera	ature		-40		+85	°C
Storage Temperatu	Ire		-40		+105	
Storage Humidity					85	%RH
Switching Frequence	су				60	kHz
Devicer Departie of		<b>-40</b> °C∼ <b>-20</b> °C	1.0			<b>%</b> /%
Power Derating		<b>+55</b> ℃~ <b>+85</b> ℃	0.67			%/°C
Safety Standard		IEC60950/EN60950/UL60950				
Safety Class CLASS II						
Hot Plug Unavailable						
MTBF		MIL-HDBK-217F@25°C > 200,000 h				

Physical Specifications	
Package Dimensions	35.00*18.00*11.00mm
Weight	7 g(Түр)
Cooling method	Free air convection

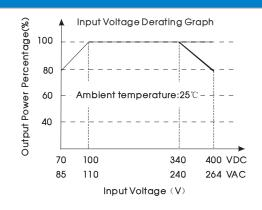
<b>EMC</b> Specific	cations		
	Conducted Disturbance	CISPR22/EN55022, CLASS A (See Fig. 1 for recommended cir	cuit)
EMI	Conducted Disturbance	CISPR22/EN55022, CLASS B (See Fig. 2 for recommended cir	cuit)
	Radiated Emission	CISPR22/EN55022, CLASS A (See Fig. 1 for recommended cir	cuit)
		CISPR22/EN55022, CLASS B (See Fig. 2 for recommended cir	cuit)
	Electrostatic Discharge	IEC/EN61000-4-2 ±4KV	Perf. Criteria B
	Radiation Immunity	IEC/EN61000-4-3 10V/m (See Fig. 2 for recommended circ	cuit) perf. Criteria A
	EFT	IEC/EN61000-4-4 ±2KV (See Fig. 1 for recommended circu	uit) perf. Criteria B
		IEC/EN61000-4-4 ±4KV (See Fig. 2 for recommended circu	uit) perf. Criteria B
EMS	Surge Immunity	IEC/EN61000-4-5 ±1KV/2KV(See Fig. 1 or Fig. 2 for recomm circuit)	perf. Criteria B
	Conducted Disturbance	IEC/EN61000-4-6 10 Vr.m.s(See Fig. 2 for recommended c	ircuit) perf. Criteria A
	Immunity for Power	IEC/EN61000-4-8 10A/m	perf. Criteria A
	Immunities of voltage dip, drop and short interruption	IEC/EN61000-4-11 0%-70%	perf. Criteria B

### Product Characteristic Curve



Note: Input voltage should be derated based on temperature derating when it is 85~110VAC /240~264VAC /70~100VDC/340~400VDC.

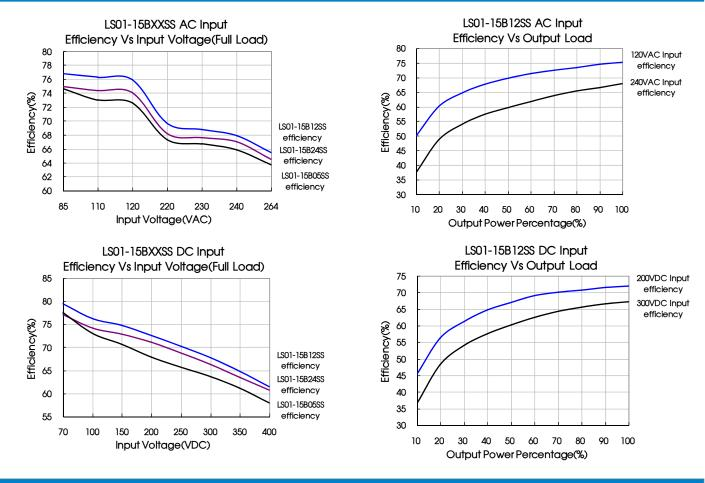




MORNSUN GUANGZHOU SCIENCE & TECHNOLOGY CO., LTD.

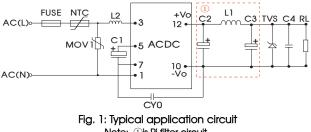
### 2014.02.12-A/0 Page 2 of 5

# **MORNSUN®**



### Design Reference

### 1. Typical application circuit



Note: (	Dis Pi 1	filter (	circuit.
---------	----------	----------	----------

Model	FUSE (Required)	NTC	MOV1	C1 (Required)	L2	C2 (Required)	L1 (Required)	C3 (Required)	C4	CY0	TVS
LSO1-15B05SS						150µF/					SMBJ7.0A
LS01-15B09SS	14/			47.51		35∨			0.1µ	1nF/	SMBJ12A
LSO1-15B12SS	1A/ 250V	5D-9	S14K350	4.7µF/ 400∨	1mH	100 5/	2.2 µH	68µF/35V	F/50	400	SMBJ20A
LSO1-15B15SS	2001			400 V		100µF/ 35∨	μπ		V	VAC	JIVIDJZUA
LS01-15B24SS						001					SMBJ30A

#### Note:

1. C1,C2and C3 are electrolytic capacitors. They are required both AC input and DC input.

The value of C1 is recommended to be 4.7µF /400V. When the input voltage is above 370VDC, the recommended value of C1 is 4.7µF/450V).C2 and C3 are output filer capacitors, they are recommended to be high frequency and low impedance electrolytic capacitors. Capacitance and rated ripple current of capacitors refer to the datasheets provided by the manufactures. Voltage derating of capacitors should be 80% or above. C4 is a ceramic capacitor, which is used to filter high frequency noise. C2,C3 and L1 form a pi-type filter circuit. Current of L1 and L2 refer to the datasheets provided by the manufactures, current derating should be 80% or above. TVS is a recommended component to protect post-circuits (if converter fails).



MORNSUN GUANGZHOU SCIENCE & TECHNOLOGY CO., LTD.

2014.02.12-A/0 Page 3 of 5



### 2. EMC solution-recommended circuit

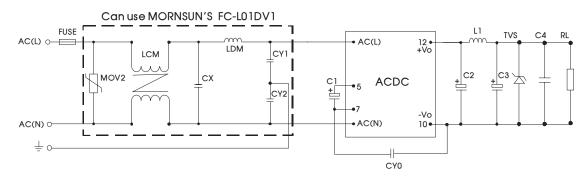
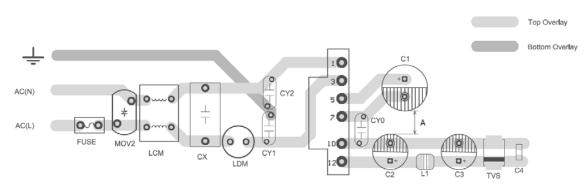


Fig 2: EMC application circuit with higher requirements



### Fig 3: Recommended EMC circuit-PCB layout

Suggestions for safety regulation and wiring width: wire width  $\ge$ 3mm, distance between wires  $\ge$ 6mm, and distance between wire and ground  $\ge$ 6mm, A $\ge$ 6.4mm

Components	Recommend Parameter
MOV2	S14K350
CY1	1nF/400VAC
CY2	1nF/400VAC
СХ	0.1µF/275VAC
LCM	3.5mH
LDM	0.3mH
FC-L01DV1	MORNSUN's 1KV/2KV Surge protector
FUSE(Required)	1A/250V, slow fusing

3. For more information please find application notes on www.mornsun-power.com

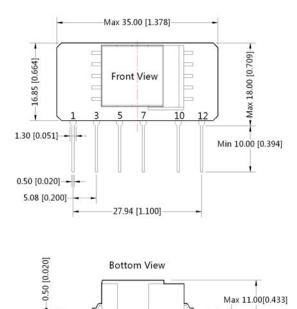
**MORNSUN**<sup>®</sup>

MORNSUN GUANGZHOU SCIENCE & TECHNOLOGY CO., LTD.

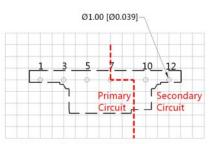
### Dimensions and Recommended Layout

THIRD ANGLE PROJECTION ()

MORNSUN®



Note: Unit :mm[inch] Pin diameter tolerances :±0.10[±0.004] General tolerances:±0.50[±0.020]



Note:Grid 2.54\*2.54mm

Pin-Out		
Pin	Function	
1	AC ( N )	
3	AC ( L )	
5	+V(cap)	
7	-V(cap)	
10	-Vo	
12	+Vo	

1.It is necessary to add C1 between pin5 and pin7; 2.It is necessary to add pi-type filter circuit to the output, such as the typical application of Figure 1; 3.It is needed to have distance  $\geq$ 6.4mm for safety between external componets in primary circuit and secondary circuit.

Note:

1. Packing Information please refer to 'Product Packing Information'. Packing bag number: 58220018;

Max1.75 [0.069]

- 2. External electrolytic capacitors are required to modules, more details refer to typical applications;
- 3. This part is open frame, at least 6.4mm safety distance between the the primary and secondary external components of the module is needed to meet the safety requirement;
- All specifications were measured at Ta=25° C, humidity<75%, nominal input voltage (115VAC or 230VAC) and rated output load unless otherwise specified;
- 5. In order to increase the conversion efficiency of the product with light load in the design, the product will have slight audio noise when operating with load less than 40% of rated load, but it will not affect the product's reliability and performance;
- 6. Module required dispensing fixed after assembled;
- 7. All index testing methods in this datasheet are based on our Company's corporate standards;
- 8. We can provide product customization service;
- 9. Specifications of this product are subject to changes without prior notice.

## Mornsun Guangzhou Science & Technology Co., Ltd.

Address: No. 5, Kehui St. 1, Kehui Development Center, Science Ave., Guangzhou Science City, Luogang District, Guangzhou, P. R. ChinaTel: 86-20-38601850-8801Fax: 86-20-38601272E-mail: info@mornsun.cn



MORNSUN GUANGZHOU SCIENCE & TECHNOLOGY CO., LTD.

2014.02.12-A/0 Page 5 of 5