


### 5W, AC/DC converter



### 

### **FEATURES**

- Wide input voltage range: 85~264VAC/100~400VDC
- Over current protection and short circuit protection
- High efficiency, high safety isolation 3000VAC
- Urtal-slim SIP package
- Industrial grade
- Meet IEC60950, UL60950 and EN60950 standards
- UL60950, EN60950 approval
- 3 years of quality assurance

LS05-15BXXSS series is a high efficiency green power modules provided by Mornsun. The features of this series are: Accept either AC or DC input, wide input voltage, high efficiency, low loss, safety isolation etc. All models are particularly suitable for the applications such as industrial, electric power, instrumentation, smart home which do not have high requirement on EMC.EMC application circuit must be added if the products need to be applied to EMC harsh environment.

Selection	Guide				
Certification	Model	Output Power	Nominal Output Voltage and Current(Vo/Io)	Efficiency (230VAC,%/Typ.)	Max. Capacitive Load (uF)
	LS05-15B03SS	3.3W	3.3V/1A	67	2200
	LS05-15B05SS		5V/1A	74	1500
	LS05-15B09SS		9V/0.56A	75	680
UL/CE	LS05-15B12SS	5W	12V/0.42A	76	470
	LS05-15B15SS		15V/0.34A	77	330
	LS05-15B24SS		24V/0.21A	79	100

Input Specifications					
Item	Operating Conditions	Min.	Тур.	Max.	Unit
	Conventional	100		240	VAC
Input Voltage Range	AC input	85		264	VAC
	DC input	100		400	VDC
Input frequency		47		63	Hz
lans de sumande	115VAC			0.2	
Input current	230VAC			0.1	
law seb as success	115VAC		5		A
Inrush current	230VAC		10		
leakage Current	CY0 is 1nF/400VAC			0.25	mA

Output Specifications					
Item	Operating Conditions	Min.	Тур.	Max.	Unit
	LS05-15B03SS		±2	±3	
Output Voltage Accuracy	LS05-15B05/09/12/15/24SS		±l	±2	%
Line Regulation	Full load		±0.1	±0.5	70
Load Regulation	10%-100% load		±l	±1.5	
Output Ripple & Noise*	20MHz bandwidth (peak-peak value)		50	150	mV
Temperature Drift Coefficient		-	±0.02		%/°C
Stand-by Power Consumption				0.5	W
Short Circuit Protection			Continuous,	self-recovery	/
Over-current Protection			≥110%lo se	elf-recovery	
Over-voltage Protection			Zener clo	imp diode	
Min. Load		0			%

**MORNSUN**<sup>®</sup>

MORNSUN GUANGZHOU SCIENCE & TECHNOLOGY CO., LTD.

#### 2014.04.14-A/0 Page 1 of 5

MORNSUN Guangzhou Science & Technology Co., Ltd. reserves the copyright and right of final interpretation

### AC/DC Converter

### LSO5-15BXXSS Series

## **MORNSUN®**

	115VAC input	 20	 <b>P</b> 22
Hold-up lime	230VAC input	 80	 ms

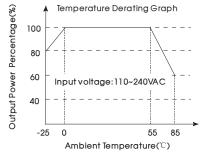
Note: \*Ripple and Noise measuring refer to "ripple and noise measure figure", please see AC-DC Converter Application Notes for specific operation methods.

General Spec	ifications					
ltem		Operating Conditions	Min.	Тур.	Max.	Unit
Isolation Voltage	Input-output	Test time: 1min(leakage current setting value:5 mA)	3000			VAC
Operating Temperatu	ure		-25		+85	°C
Storage Temperature	•		-40		+105	
Storage Humidity					85	%RH
Wolding Tomporature		Wave-soldering	260±5℃; time:5~10s			
Welding Temperature	Manual-welding $360\pm10^{\circ}\text{C}$ ; time:3~5		; time:3~5s			
Switching Frequency				100		kHz
D		<b>-25</b> ℃ <b>~0</b> ℃	0.8		%,	
Power Derating		+55℃~+85℃	1.33			
Safety Standard		IEC60950/EN60950/UL60950				
Safety-regulated Cer	rtification	EN60950/UL60950				
Safety Class		CLASS II				
Hot Plug		Unavailable				
MTBF		MIL-HDBK-217F@25°C > 300,000 h				

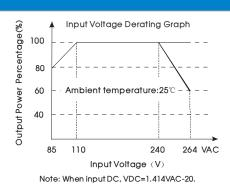
Physical Specifications	
Package Dimensions	42.00*13.65*20.00mm
Weight	7 g(Тур.)
Cooling method	Free air convection

EMC S	Specifications					
	Conducted Disturbance	CISPR22/EN55022, CLASS A (See Fig. 1 for recommended circuit)				
EMI	Conducted Distributice	CISPR22/EN55022, CLASS B (See Fig. 2 for recommended circuit)				
	Radiated Emission	CISPR22/EN55022, CLASS B (See Fig. 1 or Fig. 2 for recommended circuit)				
	Electrostatic Discharge	IEC/EN61000-4-2 contact ±4KV	Perf. Criteria B			
	Radiation Immunity	IEC/EN61000-4-3 10V/m	perf. Criteria A			
		IEC/EN61000-4-4 ±2KV (See Fig. 1 for recommended circuit)	perf. Criteria B			
	EFT	IEC/EN61000-4-4 ±4KV (See Fig. 2 for recommended circuit)	perf. Criteria B			
EMS	Surge Immunity	IEC/EN61000-4-5 ±1KV/2KV (See Fig. 1 or Fig. 2 for recommended circuit)	perf. Criteria B			
	Conducted Disturbance	IEC/EN61000-4-6 3 Vr.m.s(See Fig. 2 for recommended circuit)	perf. Criteria A			
	Immunity for Power	IEC/EN61000-4-8 10A/m	perf. Criteria A			
	Immunities of voltage dip, drop and short interruption	IEC/EN61000-4-11 0%-70%	perf. Criteria B			

### Product Characteristic Curve



Note: Input voltage should be derated based on temperature derating when it is 85~110VAC /240~264VAC.



MORNSUN GUANGZHOU SCIENCE & TECHNOLOGY CO., LTD.

### MORNSUN<sup>®</sup>

2014.04.14-A/0 Page 2 of 5

MORNSUN Guangzhou Science & Technology Co., Ltd. reserves the copyright and right of final interpretation

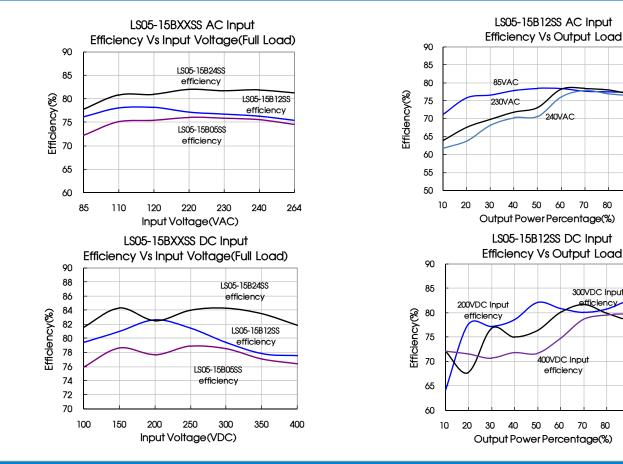
## **MORNSUN®**

70 80 90 100

300VDC Input

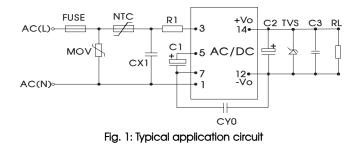
70 80 90 100

fficiency



### **Design Reference**

1. Typical application circuit



Model	C1 (Required)	C2 (Required)	RI	СЗ	CXI	CY0	NTC	MOV	FUSE (Required)	TVS
LS05-15B03SS										SMBJ7.0A
LS05-15B05SS		220µF/35∨								SIVIDJ7.UA
LS05-15B09SS	10µF/400V		12Ω/2W	100nF/	0.1µF/	1nF/400	13D-5	14D561K	1A/250V	SMBJ12A
LS05-15B12SS	τομε/400 ν		12 52 / 2 99	50V	275VAC	VAC	130-0	14D001K	14/2000	SMBJ20A
LS05-15B15SS		150µF/35∨								SIVIDJZUA
LS05-15B24SS										SMBJ30A

#### Note:

1. C1: When AC input, C1 is used as filter capacitor, the value of C1 is recommended to be  $10\mu$ F /400V.

When DC input, C1 is used as EMC filter capacitor, the value of C1 is recommended to be 10µF/400V(when the input voltage is above 370VDC, the recommended value of C1 is 10µF/450V).

2. Output filtering capacitor C2 is electrolytic capacitor, C2 is recommended to apply electrolytic capacitor with high frequency and low resistance. For capacitance and current of capacitor please refer to manufacture's datasheet. Capacitance withstand voltage derating should be 80% or above. C3 is ceramic capacitor, which is used to filter high-frequency noise.



MORNSUN GUANGZHOU SCIENCE & TECHNOLOGY CO., LTD.

2014.04.14-A/0 Page 3 of 5

MORNSUN Guangzhou Science & Technology Co., Ltd. reserves the copyright and right of final interpretation



### 2. EMC solution-recommended circuit

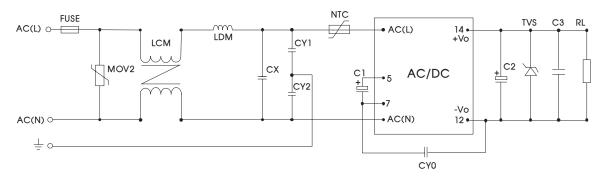


Fig 2: EMC application circuit with higher requirements

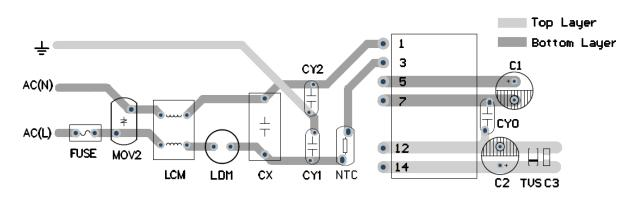


Fig 3: Recommended EMC circuit-PCB layout

Suggestions for safety regulation and wiring width: wire width ≥3mm, distance between wires ≥6mm, and distance between wire and ground ≥6mm

Components	Recommend Parameter
MOV2	\$14K320
CY1, CY2	InF/400VAC
CX	0.1µF/275VAC
LCM	3.5mH
LDM	330µH
NTC	13D-5
FUSE	1A/250V, slow fusing, required

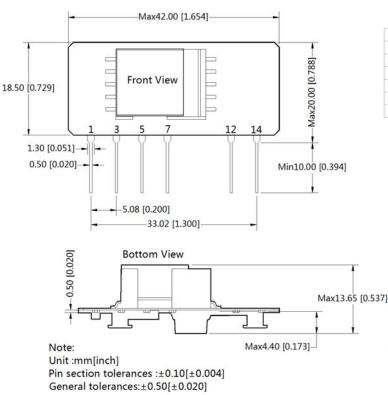
3. For more information please find application notes on www.mornsun-power.com

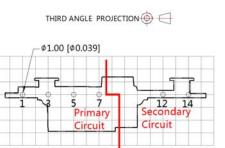


MORNSUN GUANGZHOU SCIENCE & TECHNOLOGY CO., LTD.

2014.04.14-A/0 Page 4 of 5

### **Dimensions and Recommended Layout**





Note:Grid 2.54\*2.54mm

Pin-Out					
Pin	Function				
1	AC(N)				
3	AC(L)				
5	+V(cap)				
7	-V(cap)				
12	-Vo				
14	+Vo				

1.It is necessary to add C1 between pin5 and pin7. 2.It is necessary to add circuit to the

output, such as the typical application of Figure 1. 3..It is needed to have distance  $\geq$  6.4mm for safety between external componets in primary circuit and secondary circuit.

Note:

- 1. Packing Information please refer to 'Product Packing Information'. Packing bag number: 58230001;
- 2. Module required dispensing fixed after assembled;
- 3. This part is open frame, at least 6.4mm safety distance between the the primary and secondary external components of the module is needed to meet the safety requirement;
- 4. All specifications were measured at Ta=25° C, humidity<75%, nominal input voltage and rated output load unless otherwise specified;
- 5. All index testing methods in this datasheet are based on our Company's corporate standards;
- 6. The performance indexes of the product models listed in this manual are as above, but some indexes of non-standard model products will exceed the above-mentioned requirements, and please directly contact our technician for specific information;
- 7. We can provide product customization service;
- 8. Specifications of this product are subject to changes without prior notice.

### Mornsun Guangzhou Science & Technology Co., Ltd.

Address: No. 5, Kehui St. 1, Kehui Development Center, Science Ave., Guangzhou Science City, Luogang District, Guangzhou, P. R. ChinaTel: 86-20-38601850-8801Fax: 86-20-38601272E-mail: info@mornsun.cn

**MORNSUN**<sup>®</sup>

MORNSUN GUANGZHOU SCIENCE & TECHNOLOGY CO., LTD.

2014.04.14-A/0 Page 5 of 5

MORNSUN Guangzhou Science & Technology Co., Ltd. reserves the copyright and right of final interpretation

# **MORNSUN**<sup>®</sup>