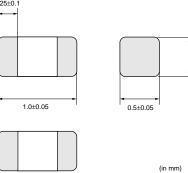
Data Sheet

## Chip EMIFIL® Inductor Type Chip Ferrite Beads BLM15B Series (0402 Size) Dimension Equivalent Circuit



0.5±0.05

# 

1

(Resistance element becomes dominant at high frequencies.)

#### Packaging

Code	Packaging	Minimum Quantity	
D	180mm Paper Tape	10000	
J	330mm Paper Tape	50000	
В	Bulk(Bag)	1000	

### ■ Rated Value (□: packaging code)

Part Number	Impedance (at 100MHz/20°C)	Impedance (at 1GHz/20°C)	Rated Current	DC Resistance(max.)	Operating Temperature Range	Number of Circuits
BLM15BA050SN1	50hm±25%	-	300mA	0.10ohm	-55°C to +125°C	1
BLM15BB050SN1	50hm±25%	-	500mA	0.08ohm	-55°C to +125°C	1
BLM15BA100SN1	10ohm±25%	-	300mA	0.20ohm	-55°C to +125°C	1
BLM15BB100SN1	10ohm±25%	-	300mA	0.10ohm	-55°C to +125°C	1
BLM15BA220SN1	22ohm±25%	-	300mA	0.30ohm	-55°C to +125°C	1
BLM15BB220SN1	22ohm±25%	-	300mA	0.20ohm	-55°C to +125°C	1
BLM15BA330SN1	33ohm±25%	-	300mA	0.40ohm	-55°C to +125°C	1
BLM15BA470SN1	47ohm±25%	-	200mA	0.60ohm	-55°C to +125°C	1
BLM15BB470SN1	47ohm±25%	-	300mA	0.35ohm	-55°C to +125°C	1
BLM15BA750SN1	75ohm±25%	-	200mA	0.80ohm	-55°C to +125°C	1
BLM15BB750SN1	75ohm±25%	-	300mA	0.40ohm	-55°C to +125°C	1
BLM15BD750SN1	75ohm±25%	-	300mA	0.20ohm	-55°C to +125°C	1
BLM15BB121SN1	120ohm±25%	-	300mA	0.55ohm	-55°C to +125°C	1
BLM15BD121SN1	120ohm±25%	-	300mA	0.30ohm	-55°C to +125°C	1
BLM15BB221SN1	220ohm±25%	-	200mA	0.80ohm	-55°C to +125°C	1
BLM15BD221SN1	220ohm±25%	-	300mA	0.40ohm	-55°C to +125°C	1
BLM15BD471SN1	470ohm±25%	-	200mA	0.60ohm	-55°C to +125°C	1
BLM15BD601SN1	600ohm±25%	-	200mA	0.65ohm	-55°C to +125°C	1
BLM15BD102SN1	1000ohm±25%	-	200mA	0.90ohm	-55°C to +125°C	1

• This data sheet is applied for CHIP FERRITE BEAD used for General Electronics equipment for your design.

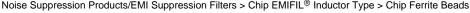
#### A Note:

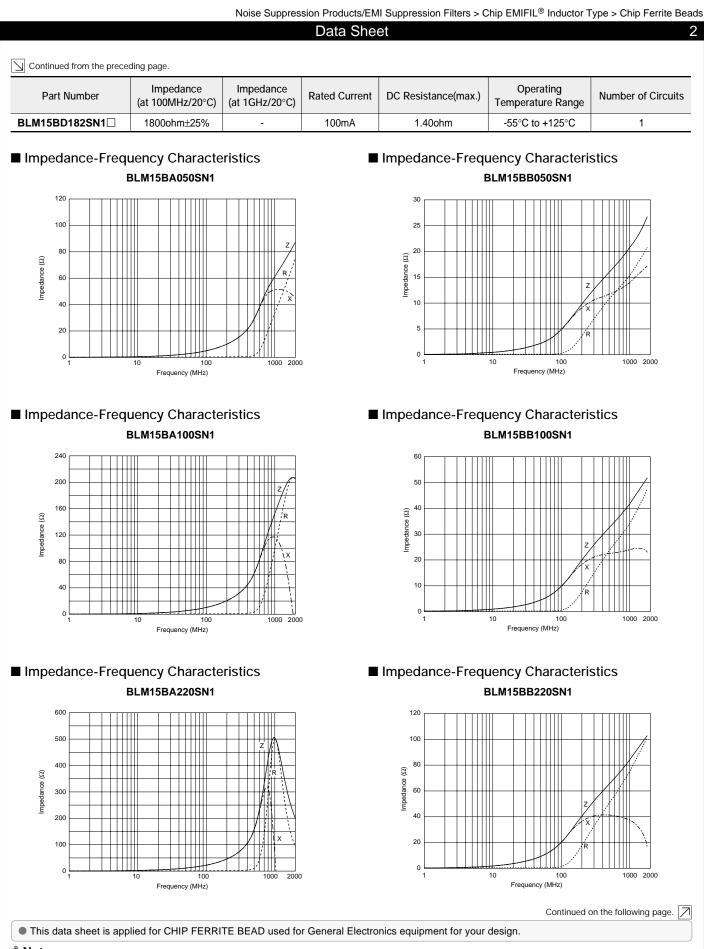
1. This datasheet is downloaded from the website of Murata Manufacturing co., ltd. Therefore, it's specifications are subject to change or our products in it may be discontinued without advance notice. Please check with our sales representatives or product engineers before ordering.

2. This datasheet has only typical specifications because there is no space for detailed specifications. Therefore, please approve our product specifications or transact the approval sheet for product specifications before ordering.



#### Murata Manufacturing Co., Ltd. http://www.murata.com/





#### A Note:

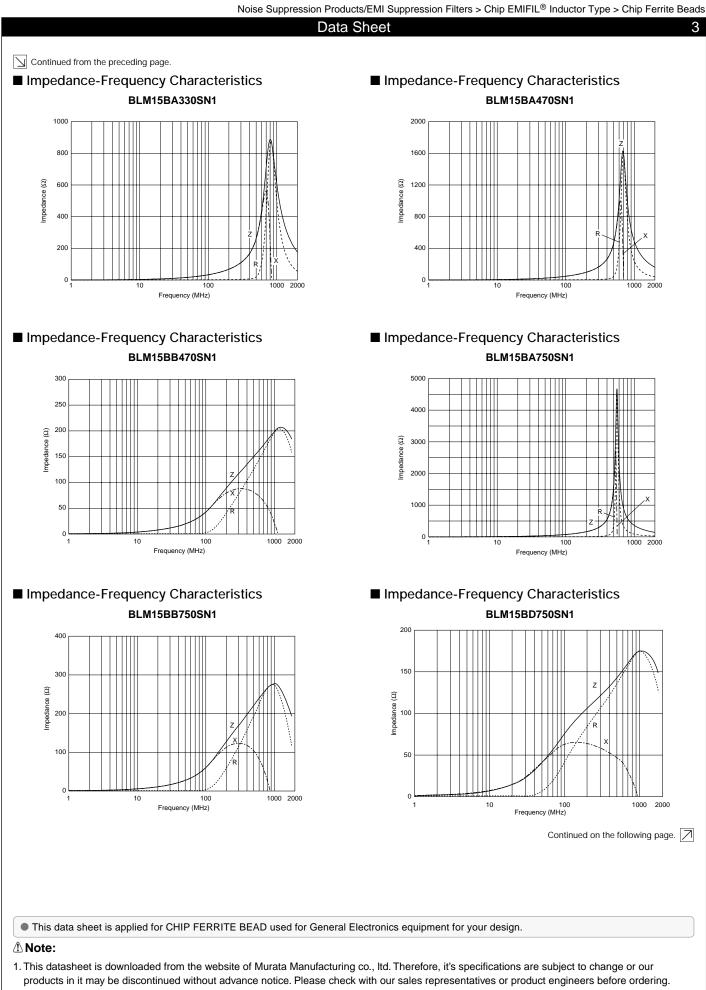
1. This datasheet is downloaded from the website of Murata Manufacturing co., ltd. Therefore, it's specifications are subject to change or our products in it may be discontinued without advance notice. Please check with our sales representatives or product engineers before ordering.

2. This datasheet has only typical specifications because there is no space for detailed specifications. Therefore, please approve our product specifications or transact the approval sheet for product specifications before ordering.



#### milRata Murata Manufacturing Co., Ltd. http://www.murata.com/

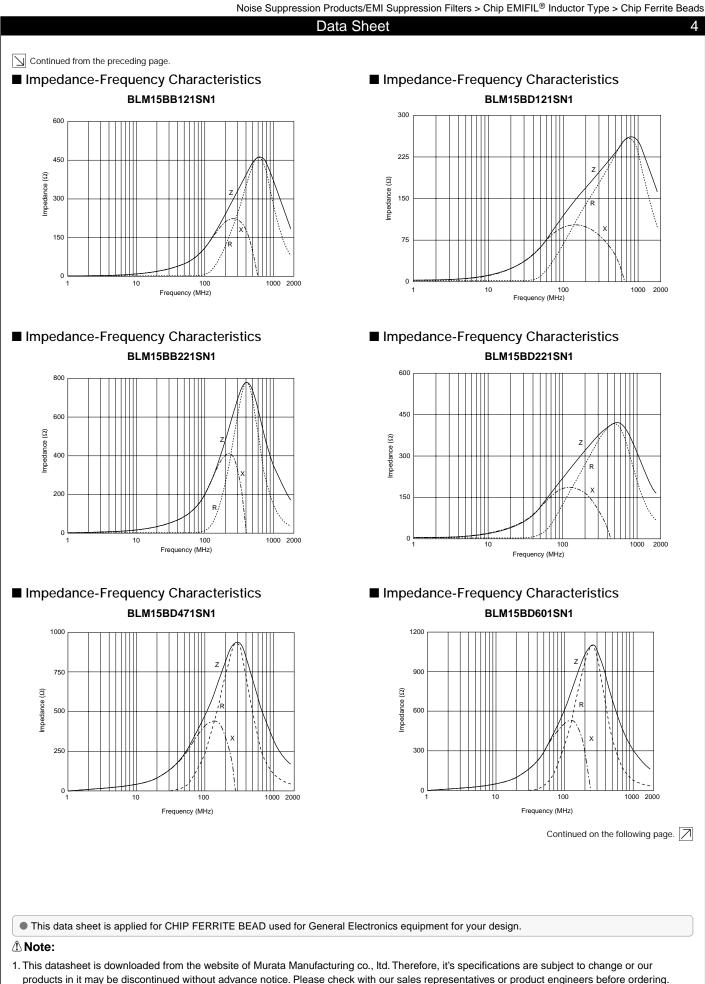




2. This datasheet has only typical specifications because there is no space for detailed specifications. Therefore, please approve our product specifications or transact the approval sheet for product specifications before ordering.



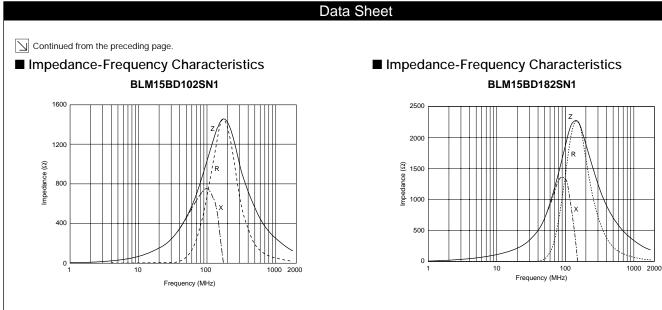
#### milRata Murata Manufacturing Co., Ltd. http://www.murata.com/



2. This datasheet has only typical specifications because there is no space for detailed specifications. Therefore, please approve our product specifications or transact the approval sheet for product specifications before ordering.



#### milRata Murata Manufacturing Co., Ltd. http://www.murata.com/



#### ■ ①Caution/Notice

Do not use products beyond the rated current and rated voltage as this may create excessive heat and deteriorate the insulation resistance.

#### Notice

Solderability of Tin plating termination chip might be deteriorated when low temperature soldering profile where peak solder temperature is below the Tin melting point is used. Please confirm the solderability of Tin plating termination chip before use.

This data sheet is applied for CHIP FERRITE BEAD used for General Electronics equipment for your design.

#### <sup>∆</sup> Note:

1. This datasheet is downloaded from the website of Murata Manufacturing co., ltd. Therefore, it's specifications are subject to change or our products in it may be discontinued without advance notice. Please check with our sales representatives or product engineers before ordering.

2. This datasheet has only typical specifications because there is no space for detailed specifications. Therefore, please approve our product specifications or transact the approval sheet for product specifications before ordering.



5