503PDD2E-1A

5mm,Photodiode Round With Flange Type

Luckylight

Technical Data Sheet

Features:

- Low power consumption.
- General purpose leads.
- Bulk, Available on tape and reel.
- Fast response time.
- Low dark Current.
- Small junction capacitance.
- Compliance with EU REACH.
- The product itself will remain within RoHS compliant Version.

Descriptions:

- The 503PD is a high speed and high sensitive PIN photodiode in a standard 5Φ plastic package.
- Due to its black epoxy the device is sensitive to near and infrared radiation.

Applications:

- High speed photo detector.
- Automatic door sensor.
- Security system.
- Industrial equipment.
- Infrared application system.

Device Selection Guide

	Part No.	nitting Color L	Lens Color	
50	03PDD2E-1A	Photodiode	Black	

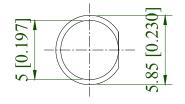
Spec No.:B508X335Date:09-Aug-2017Issue No.:G-Rev-4E-mail:sales@luckylight.cnLuckylight Electronics Co., Ltdhttp://www.luckylight.cn

Copyright © 2017 Luckylight All Rights Reserved Page: 1 / 8

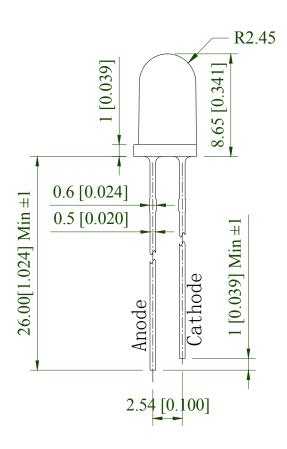
Luckylight

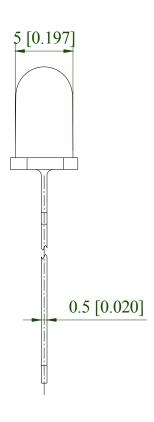
Technical Data Sheet

Package Dimension:









Notes:

- 1. All dimensions are in millimeters (inches).
- 2. Tolerance is \pm 0.25 mm (.010") unless otherwise noted.
- 3. Protruded resin under flange is 1.00mm (.039") max.

Spec No.: B508X335
Issue No.: G-Rev-4
Luckylight Electronics Co., Ltd

Copyright © 2017 Luckylight All Rights Reserved

Date: 09-Aug-2017

E-mail: sales@luckylight.cn http:// www.luckylight.cn

Page: 2 / 8

Luckylight

Technical Data Sheet

Absolute Maximum Ratings at Ta=25℃

Parameters	Symbol	Max.	Unit
Power Dissipation	P _d	150	mW
Reverse Voltage	V _R	32	V
Operating Temperature Range	T _{opr} -40°C to +80°C		
Storage Temperature Range	T _{stg}	-40°C to +85°C	
Lead Soldering Temperature [4mm (.157") From Body]	T_{sld}	260°C for 5 Seconds	

Electrical Optical Characteristics at Ta=25 $^{\circ}$ C

Parameters	Symbol	Min.	Тур.	Max.	Unit	Test Condition
Luminous Intensity	λ0.5	700		1100	nm	
Open-Circuit Voltage	V _{oc}		0.40		V	Ee=5mW/cm² λp=850nm
Short-Circuit Current	I _{SC}		35		μΑ	Ee=1mW/cm² λ=850nm
Peak Emission Wavelength	λ_{p}		850		nm	IF=20mA
Reverse Light Current	IL	20	35		μΑ	V _R =5V Ee=1mW/cm² λ=850nm
Dark Current	I _D		5	30	nA	V_R =10 V Ee=0 mW/m^2
Reverse Breakdown	B _{VR}	32	170		V	IR=100μA, Ee=0mW/cm²
Total Capacitance	Ct		18		pF	Ee=0mW/cm ² VR=5V f=1MHZ
Rise Time (10% to 90%)	Tr		45		0)/ 40\/ B 4000
Fall Time (90% to 10%)	T _f		45		nS	V _R =10V, R _L =100Ω
Receiving Angle	2θ _{1/2}		80		deg.	IF=20mA

Spec No.: B508X335

Issue No.: G-Rev-4

Luckylight Electronics Co., Ltd

Copyright © 2017 Luckylight All Rights Reserved

Date: 09-Aug-2017

E-mail: sales@luckylight.cn http:// www.luckylight.cn

Page: 3 / 8

Luckylight

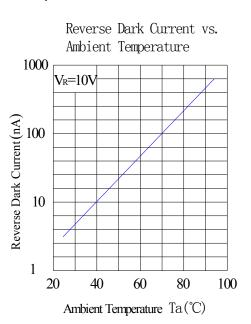
Technical Data Sheet

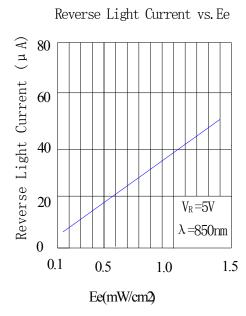
Typical Electrical / Optical Characteristics Curves (25℃ Ambient Temperature Unless Otherwise Noted)

IF=20mA

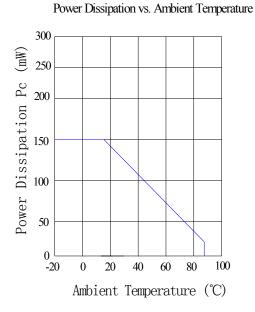
Ta=25°C

Spectral Sensitivity % 1.0 Relative Spectral Sensitivity 0.9 0.8 0.7 0.6 0.5 0.4 0.3 0.2 0.1 400 500 600 700 800 900 1000 1100 1200





Wavelength λp (nm)



B508X335 Spec No.: Issue No.: G-Rev-4 Luckylight Electronics Co., Ltd Copyright © 2017 Luckylight All Rights Reserved

E-mail: sales@luckylight.cn http:// www.luckylight.cn

09-Aug-2017

4/8 Page:

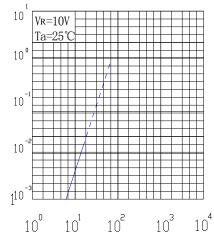
Date:

Luckylight

Technical Data Sheet

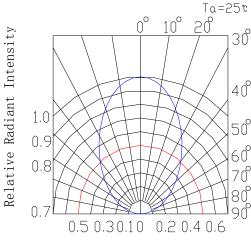
Rasponse Time vs. Losd Resistance

Rasponse Time tr, tf(us)



Losd Resistance $RL(\Omega)$

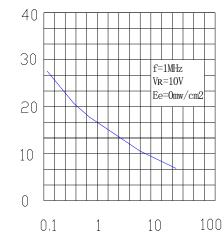
Angular Displacement



Relative Radiant Intensity vs.

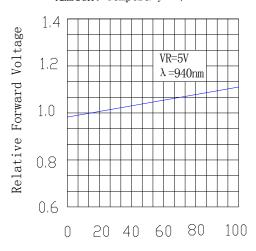
Terminal Capacitance vs. Reverse voltage





Reverse voltage (V)

Relative Reverse Light Current vs. Ambient Temperatyre(℃)



Tamb-Ambient Temperature (°C)

Spec No.: B508X335 Issue No.: G-Rev-4 Luckylight Electronics Co., Ltd

Copyright © 2017 Luckylight All Rights Reserved

Date: 09-Aug-2017

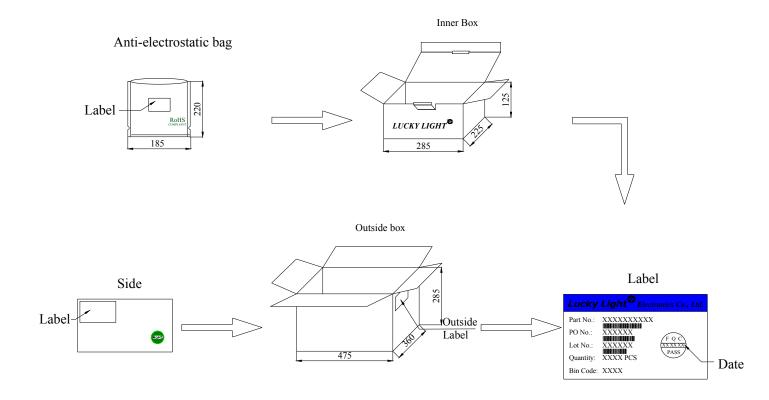
E-mail: sales@luckylight.cn www.luckylight.cn http://

5/8 Page:

Luckylight

Technical Data Sheet

Packing & Label Specifications:



Packing Quantity:

- a. 1000 PCS/bag.
- b. 10000 PCS/Inner Box.
- c. 6 Inner Boxes/Outside Box.

Spec No.: B508X335
Issue No.: G-Rev-4
Luckylight Electronics Co., Ltd

Copyright © 2017 Luckylight All Rights Reserved

Date: 09-Aug-2017

E-mail: sales@luckylight.cn

http:// www.luckylight.cn

Page: 6 / 8

503PDD2E-1A

5mm,Photodiode Round With Flange Type

Luckylight

09-Aug-2017

sales@luckylight.cn

www.luckylight.cn

Technical Data Sheet

CAUTIONS

1. Over-current-proof

Customer must apply resistors for protection, otherwise slight voltage shift will cause big current change (Burn out will happen).

2. Storage

- 2.1 The LEDs should be stored at 30°C or less and 70%RH or less after being shipped from Luckylight and the storage life limits are 3 months. If the LEDs are stored for 3 months or more, they can be stored for a year in a sealed container with a nitrogen atmosphere and moisture absorbent material.
- 2.2 Please avoid rapid transitions in ambient temperature, especially, in high humidity environments where condensation can occur.

3. Cleaning

Use alcohol-based cleaning solvents such as isopropyl alcohol to clean the LEDs if necessary.

4. Lead Forming & Assembly

During lead forming, the leads should be bent at a point at least 1.6mm from the base of LED lens. Do not use the base of the lead frame as a fulcrum during forming. Lead forming must be done before soldering, at normal temperature. During assembly on PCB, use minimum clinch force possible to avoid excessive mechanical stress.

5. Soldering

When soldering, for Lamp without stopper type and must be leave a minimum of 3mm clearance from the base of the lens to the soldering point. Do not apply any external stress to the lead frame during soldering while the LED is at high temperature.

Recommended soldering conditions:

Soldering Iron		Wave Soldering		
Temperature	300°C Max. 3 sec. Max.	Pre-heat Pre-heat Time	100°C Max. 60 sec. Max.	
Soldering Time	(one time only)	Solder Wave Soldering Time	260°C Max. 5 sec. Max.	

Note: Excessive soldering temperature and / or time might result in deformation of the LED lens or catastrophic failure of the LED.

6. Repairing

Repair should not be done after the LEDs have been soldered. When repairing is unavoidable, a double-head soldering iron should be used. It should be confirmed beforehand whether the characteristics of the LEDs will or will not be damaged by repairing.

7. ESD (Electrostatic Discharge)

Static Electricity or power surge will damage the LED. Suggestions to prevent ESD damage:

- 7.1. Use a conductive wrist band or anti- electrostatic glove when handling these LEDs.
- 7.2. All devices, equipment, and machinery must be properly grounded.

Spec No.:B508X335Date:Issue No.:G-Rev-4E-mail:Luckylight Electronics Co., Ltdhttp://

Copyright © 2017 Luckylight All Rights Reserved Page: 7 / 8

503PDD2E-1A

5mm,Photodiode Round With Flange Type



Technical Data Sheet

- 7.3. Work tables, storage racks, etc. should be properly grounded.
- 7.4. Use ion blower to neutralize the static charge which might have built up on surface of the LEDs plastic lens as a result of friction between LEDs during storage and handing.

ESD-damaged LEDs will exhibit abnormal characteristics such as high reverse leakage current, low forward voltage, or "no light up" at low currents.

To verify for ESD damage, check for "light up" and VF of the suspect LEDs at low currents.

The VF of "good" LEDs should be >2.0V@0.1mA for InGaN product and >1.4V@0.1mA for AllnGaP product.

8. Others

- 8.1. The information included in this document reflects representative usage scenarios and is intended for technical reference only.
- 8.2. The part number, type, and specifications mentioned in this document are subject to future change and improvement without notice. Before production usage customer should refer to the latest datasheet for the updated specifications.
- 8.3. When using the products referenced in this document, please make sure the product is being operated within the environmental and electrical limits specified in the datasheet. If customer usage exceeds the specified limits, Luckylight will not be responsible for any subsequent issues.
- 8.4. The LEDs described here are intended to be used for ordinary electronic equipment (such as office equipment, communication equipment and household applications). Consult Luckylight's Sales in advance for information on applications in which exceptional reliability is required, particularly when the failure or malfunction of the LEDs may directly jeopardize life or health, such as in aviation, transportation, traffic control equipment, medical and life support systems and safety devices.

Spec No.: B508X335

Issue No.: G-Rev-4

Luckylight Electronics Co., Ltd

Copyright © 2017 Luckylight All Rights Reserved

Date: 09-Aug-2017

E-mail: sales@luckylight.cn http:// www.luckylight.cn

Page: 8 / 8