BPW46


Vishay Semiconductors

λ_{0.1} (nm)

430 to 1100



Silicon PIN Photodiode



DESCRIPTION

BPW46 is a PIN photodiode with high speed and high radiant sensitivity in a clear, side view plastic package. It is sensitive to visible and near infrared radiation.

FEATURES

- · Package type: leaded
- Package form: side view
- Dimensions (L x W x H in mm): 5 x 3 x 6.4
- Radiant sensitive area (in mm²): 7.5
- High photo sensitivity
- High radiant sensitivity
- Suitable for visible and near infrared radiation
- Fast response times
- Angle of half sensitivity: $\phi = \pm 65^{\circ}$
- Material categorization: for definitions of compliance please see <u>www.vishay.com/doc?99912</u>

APPLICATIONS

• High speed photo detector

± 65

PRODUCT SUMMARY COMPONENT I_{ra} (μA) φ (deg)

50

Note

BPW46

• Test condition see table "Basic Characteristics"

ORDERING INFORMATION						
ORDERING CODE	PACKAGING	REMARKS	PACKAGE FORM			
BPW46	Bulk	MOQ: 4000 pcs, 4000 pcs/bulk	Side view			

Note

• MOQ: minimum order quantity

ABSOLUTE MAXIMUM RATINGS (T _{amb} = 25 °C, unless otherwise specified)						
PARAMETER	TEST CONDITION	SYMBOL	VALUE	UNIT		
Reverse voltage		V _R	60	V		
Power dissipation	$T_{amb} \le 25 \ ^{\circ}C$	Pv	215	mW		
Junction temperature		Tj	100	°C		
Operating temperature range		T _{amb}	-40 to +100	°C		
Storage temperature range		T _{stg}	-40 to +100	°C		
Soldering temperature	$t \le 5 s$	T _{sd}	260	°C		
Thermal resistance junction/ambient	Connected with Cu wire, 0.14 mm ²	R _{thJA}	350	K/W		









www.vishay.com

Vishay Semiconductors

BASIC CHARACTERISTICS (T _{amb} = 25 °C, unless otherwise specified)							
PARAMETER	TEST CONDITION	SYMBOL	MIN.	TYP.	MAX.	UNIT	
Breakdown voltage	I _R = 100 μA, E = 0	V _(BR)	60			V	
Reverse dark current	V _R = 10 V, E = 0	I _{ro}		2	30	nA	
Diode capacitance	$V_{R} = 0 V, f = 1 MHz, E = 0$	CD		70		pF	
	$V_R = 3 V, f = 1 MHz, E = 0$	CD		25	40	pF	
Open circuit voltage	$E_e = 1 \text{ mW/cm}^2$, $\lambda = 950 \text{ nm}$	Vo		350		mV	
Temperature coefficient of Vo	$E_e = 1 \text{ mW/cm}^2$, $\lambda = 950 \text{ nm}$	TK _{Vo}		-2.6		mV/K	
Short circuit current	E _A = 1 klx	l _k		70		μA	
	$E_e = 1 \text{ mW/cm}^2$, $\lambda = 950 \text{ nm}$	l _k		47		μA	
Temperature coefficient of I_k	$E_e = 1 \text{ mW/cm}^2$, $\lambda = 950 \text{ nm}$	TK _{lk}		0.1		%/K	
Reverse light current	$E_A = 1 \text{ klx}, V_R = 5 \text{ V}$	I _{ra}		75		μA	
	$E_{e} = 1 \text{ mW/cm}^{2}, \lambda = 950 \text{ nm}, \\ V_{R} = 5 \text{ V}$	I _{ra}	40	50		μA	
Angle of half sensitivity		φ		± 65		deg	
Wavelength of peak sensitivity		λp		900		nm	
Range of spectral bandwidth		λ _{0.1}		430 to 1100		nm	
Noise equivalent power	$V_R = 10 \text{ V}, \lambda = 950 \text{ nm}$	NEP		4 x 10 ⁻¹⁴		W/√Hz	
Rise time	V_R = 10 V, R_L = 1 k Ω , λ = 820 nm	tr		100		ns	
Fall time	$V_{R} = 10 V, R_{L} = 1 k\Omega, \lambda = 820 nm$	t _f		100		ns	

BASIC CHARACTERISTICS (Tamb = 25 °C, unless otherwise specified)

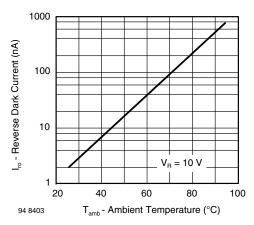


Fig. 1 - Reverse Dark Current vs. Ambient Temperature

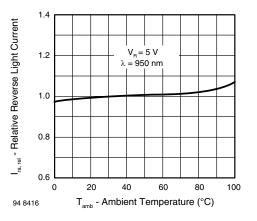


Fig. 2 - Relative Reverse Light Current vs. Ambient Temperature

Vishay Semiconductors



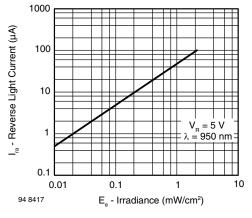


Fig. 3 - Reverse Light Current vs. Irradiance

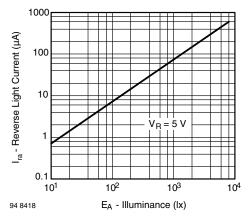


Fig. 4 - Reverse Light Current vs. Illuminance

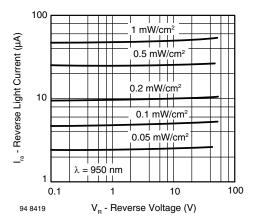


Fig. 5 - Reverse Light Current vs. Reverse Voltage

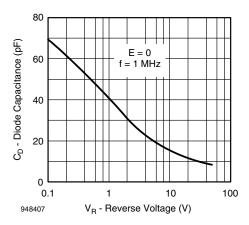


Fig. 6 - Diode Capacitance vs. Reverse Voltage

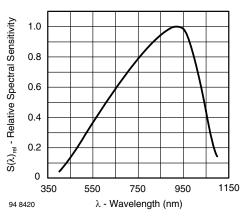


Fig. 7 - Relative Spectral Sensitivity vs. Wavelength

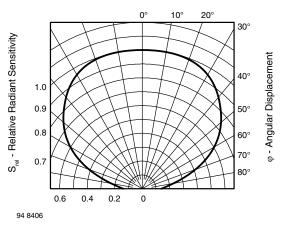


Fig. 8 - Relative Radiant Sensitivity vs. Angular Displacement

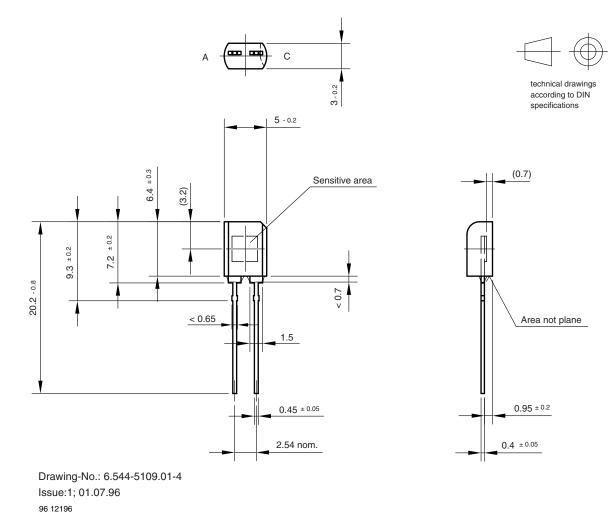
3





VISHAY www.vishay.com

PACKAGE DIMENSIONS in millimeters





Vishay

Disclaimer

ALL PRODUCT, PRODUCT SPECIFICATIONS AND DATA ARE SUBJECT TO CHANGE WITHOUT NOTICE TO IMPROVE RELIABILITY, FUNCTION OR DESIGN OR OTHERWISE.

Vishay Intertechnology, Inc., its affiliates, agents, and employees, and all persons acting on its or their behalf (collectively, "Vishay"), disclaim any and all liability for any errors, inaccuracies or incompleteness contained in any datasheet or in any other disclosure relating to any product.

Vishay makes no warranty, representation or guarantee regarding the suitability of the products for any particular purpose or the continuing production of any product. To the maximum extent permitted by applicable law, Vishay disclaims (i) any and all liability arising out of the application or use of any product, (ii) any and all liability, including without limitation special, consequential or incidental damages, and (iii) any and all implied warranties, including warranties of fitness for particular purpose, non-infringement and merchantability.

Statements regarding the suitability of products for certain types of applications are based on Vishay's knowledge of typical requirements that are often placed on Vishay products in generic applications. Such statements are not binding statements about the suitability of products for a particular application. It is the customer's responsibility to validate that a particular product with the properties described in the product specification is suitable for use in a particular application. Parameters provided in datasheets and/or specifications may vary in different applications and performance may vary over time. All operating parameters, including typical parameters, must be validated for each customer application by the customer's technical experts. Product specifications do not expand or otherwise modify Vishay's terms and conditions of purchase, including but not limited to the warranty expressed therein.

Except as expressly indicated in writing, Vishay products are not designed for use in medical, life-saving, or life-sustaining applications or for any other application in which the failure of the Vishay product could result in personal injury or death. Customers using or selling Vishay products not expressly indicated for use in such applications do so at their own risk. Please contact authorized Vishay personnel to obtain written terms and conditions regarding products designed for such applications.

No license, express or implied, by estoppel or otherwise, to any intellectual property rights is granted by this document or by any conduct of Vishay. Product names and markings noted herein may be trademarks of their respective owners.

Material Category Policy

Vishay Intertechnology, Inc. hereby certifies that all its products that are identified as RoHS-Compliant fulfill the definitions and restrictions defined under Directive 2011/65/EU of The European Parliament and of the Council of June 8, 2011 on the restriction of the use of certain hazardous substances in electrical and electronic equipment (EEE) - recast, unless otherwise specified as non-compliant.

Please note that some Vishay documentation may still make reference to RoHS Directive 2002/95/EC. We confirm that all the products identified as being compliant to Directive 2002/95/EC conform to Directive 2011/65/EU.

Vishay Intertechnology, Inc. hereby certifies that all its products that are identified as Halogen-Free follow Halogen-Free requirements as per JEDEC JS709A standards. Please note that some Vishay documentation may still make reference to the IEC 61249-2-21 definition. We confirm that all the products identified as being compliant to IEC 61249-2-21 conform to JEDEC JS709A standards.