

### 3.0mmx1.0mm RIGHT ANGLE SMD **CHIP LED LAMP**

Part Number: KPA-3010SURCK Hyper Red

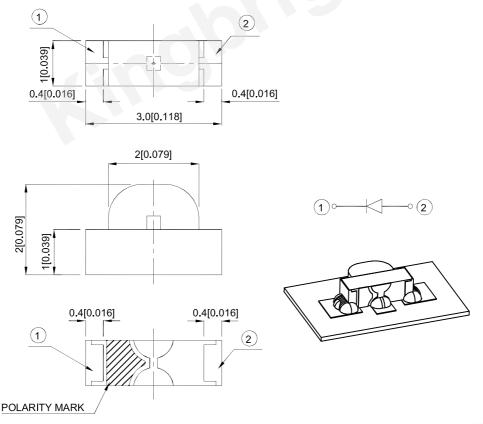
#### **Features**

- 3.0mmx2.0mmx1.0mm right angle SMD LED, 1.0mm thickness.
- Low power consumption.
- Wide viewing angle.
- Ideal for back light and indicator.
- Package: 2000pcs / reel.
- Moisture sensitivity level : level 3.
- Tinned pads for improved solderability.
- RoHS compliant.

#### **Description**

The Hyper Red source color devices are made with Al-GaInP on GaAs substrate Light Emitting Diode.

### **Package Dimensions**



- 1. All dimensions are in millimeters (inches).
- 2. Tolerance is ±0.15(0.006") unless otherwise noted.
- 3. The specifications, characteristics and technical data described in the datasheet are subject to change without prior notice. 4.The device has a single mounting surface. The device must be mounted according to the specifications.

DATE: AUG/27/2015 SPEC NO: DSAD0236 **REV NO: V.20A** PAGE: 1 OF 5 **APPROVED: Wynec CHECKED: Allen Liu** DRAWN: M.Liu ERP: 1203000643

#### **Selection Guide**

Part No.	Emitting Color (Material)	Lens Type	lv (mcd) [2] @ 20mA		Viewing Angle [1]
			Min.	Тур.	201/2
KDV 3040CI IDCK	Lhwan Dad (AlCalaD)	Water Clear	120	220	- 120°
KPA-3010SURCK	Hyper Red (AlGaInP)	Water Clear —	*40	*80	

#### Notes:

- $1. \theta 1/2$  is the angle from optical centerline where the luminous intensity is 1/2 of the optical peak value.
- Luminous intensity/ luminous Flux: +/-15%.
   \* Luminous intensity value is traceable to the CIE127-2007 compliant national standards.

### Electrical / Optical Characteristics at TA=25°C

Symbol	Parameter	Emitting Color	Тур.	Max.	Units	Test Conditions
λpeak	Peak Wavelength	Hyper Red	645		nm	IF=20mA
λD [1]	Dominant Wavelength	Hyper Red	630		nm	IF=20mA
Δλ1/2	Spectral Line Half-width	Hyper Red	28		nm	IF=20mA
С	Capacitance	Hyper Red	35		pF	VF=0V;f=1MHz
VF [2]	Forward Voltage	Hyper Red	1.95	2.5	V	IF=20mA
lr	Reverse Current	Hyper Red		10	uA	VR=5V

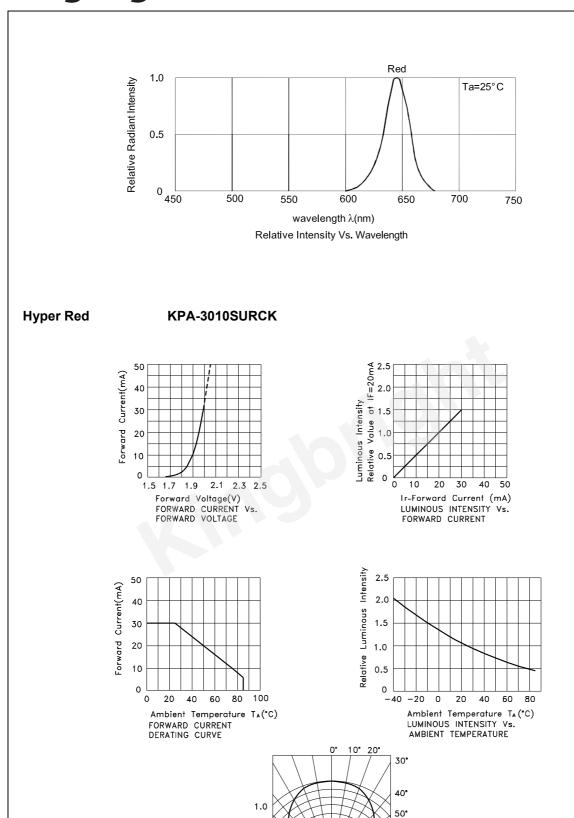
- 1.Wavelength: +/-1nm. 2. Forward Voltage: +/-0.1V.
- 3. Wavelength value is traceable to the CIE127-2007 compliant national standards.
- Excess driving current and/or operating temperature higher than recommended conditions may result in severe light degradation or premature failure.

#### Absolute Maximum Ratings at TA=25°C

A too o late in a talking out in a 20 o					
Parameter	Values				
Power dissipation	75	mW			
DC Forward Current	30	mA			
Peak Forward Current [1]	185	mA			
Reverse Voltage	5	V			
Operating Temperature	-40°C To +85°C				
Storage Temperature	-40°C To +85°C				

1. 1/10 Duty Cycle, 0.1ms Pulse Width.

SPEC NO: DSAD0236 **REV NO: V.20A** DATE: AUG/27/2015 PAGE: 2 OF 5 **CHECKED: Allen Liu** DRAWN: M.Liu **APPROVED: Wynec** ERP: 1203000643



 SPEC NO: DSAD0236
 REV NO: V.20A
 DATE: AUG/27/2015
 PAGE: 3 OF 5

 APPROVED: Wynec
 CHECKED: Allen Liu
 DRAWN: M.Liu
 ERP: 1203000643

SPATIAL DISTRIBUTION

0.7

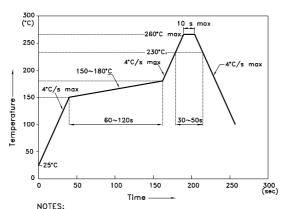
60° 70° 80°

90

#### **KPA-3010SURCK**

Reflow soldering is recommended and the soldering profile is shown below. Other soldering methods are not recommended as they might cause damage to the product.

Reflow Soldering Profile For Lead-free SMT Process.



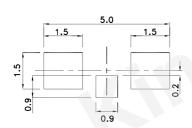
- NOTES:

  1.We recommend the reflow temperature 245°C(+/-5°C). The maximum soldering temperature should be limited to 260°C.

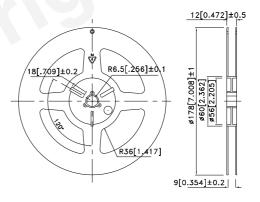
  2.Don't cause stress to the epoxy resin while it is exposed to high temperature.

  3.Number of reflow process shall be 2 times or less.

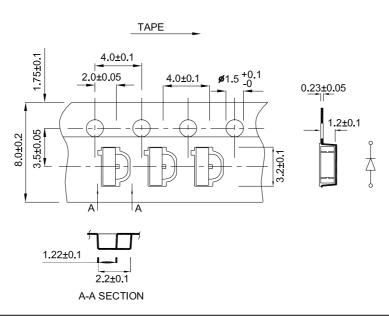
**Recommended Soldering Pattern** (Units: mm; Tolerance: ± 0.1)



## **Reel Dimension**



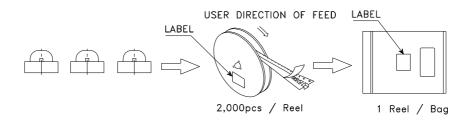
**Tape Dimensions** (Units: mm)

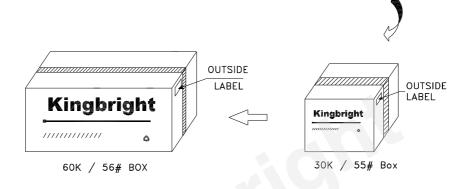



SPEC NO: DSAD0236 **REV NO: V.20A** DATE: AUG/27/2015 PAGE: 4 OF 5 **APPROVED: Wynec CHECKED: Allen Liu** DRAWN: M.Liu ERP: 1203000643

#### **PACKING & LABEL SPECIFICATIONS**

#### **KPA-3010SURCK**







### Terms and conditions for the usage of this document

- 1. The information included in this document reflects representative usage scenarios and is intended for technical reference only.
- 2. The part number, type, and specifications mentioned in this document are subject to future change and improvement without notice. Before production usage customer should refer to the latest datasheet for the updated specifications.
- 3. When using the products referenced in this document, please make sure the product is being operated within the environmental and electrical limits specified in the datasheet. If customer usage exceeds the specified limits, Kingbright will not be responsible for any subsequent issues.
- 4. The information in this document applies to typical usage in consumer electronics applications. If customer's application has special reliability requirements or have life-threatening liabilities, such as automotive or medical usage, please consult with Kingbright representative for further assistance.
- 5. The contents and information of this document may not be reproduced or re-transmitted without permission by Kingbright.
- 6. All design applications should refer to Kingbright application notes available at <a href="http://www.kingbright.com/application">http://www.kingbright.com/application</a> notes

 SPEC NO: DSAD0236
 REV NO: V.20A
 DATE: AUG/27/2015
 PAGE: 5 OF 5

 APPROVED: Wynec
 CHECKED: Allen Liu
 DRAWN: M.Liu
 ERP: 1203000643