

Cree[®] Screen Master[®] 4-mm Oval LED C4SMF-RJS/GJS/BJS C4SME-RJS Data Sheet

This oval LED is specifically designed for variable-message signs and passengerinformation signs. The oval-shaped radiation pattern and high luminous intensity ensure that these devices are excellent for wide-field-of-view outdoor applications where a wide viewing angle and readability in sunlight are essential.

These lamps are made with an advanced optical-grade epoxy that offers superior high-temperature and high-moisture-resistance performance in outdoor signal and sign applications. The encapsulation resin contains anti-UV material in order to reduce the effects of long-term exposure to direct sunlight.



FEATURES

- Size (mm): 4
- Color and Typical Dominant Wavelength (nm):
 » Red (621)
 - » Green (<u>527)</u>
 - » Blue (470)
- Luminous Intensity (mcd)
 - » C4SMF Red (1100-4180)
 - Green (2130-8200) Blue (550-2130)
 - C4SME Red (770-2130)
- Lead-Free
- RoHS-Compliant

APPLICATIONS

- Electronic Signs & Signals (ESS)
- Full-Color Video Screen
- Motorway Signs
- Variable-Message Sign (VMS)
- Advertising Signs
- Petrol Signs



Absolute Maximum Ratings ($T_A = 25^{\circ}C$)

Items	Symbol	Absolute Max	kimum Rating	Unit
		Red	Blue and Green	
Forward Current	I _F	50 Note1	35	mA
Peak Forward Current Note2	I _{FP}	200	100	mA
Reverse Voltage	V _R	5	5	V
Power Dissipation	P _D	130	140	mW
Operation Temperature	T _{opr}	-40 ~	- +95	°C
Storage Temperature	T _{stg}	-40 ~	+100	°C
Lead Soldering Temperature	T _{sol}	()	ec. max. :he epoxy bulb)	
Electrostatic Discharge Classification (MIL-STD-883E)	ESD	Class 2		

Note:

- 1. For long-term performance, the drive currents between 10 mA and 30 mA are recommended. Please contact a Cree sales representative for more information on recommended drive conditions.
- 2. Pulse width ≤ 0.1 msec, duty $\leq 1/10$.

Typical Electrical & Optical Characteristics ($T_A = 25^{\circ}C$)

Characteristics	Color	Symbol	Condition	Unit	Minimum	Typical	Maximum
Famue and Mathema	Red	V _F	$I_{F} = 20 \text{ mA}$	V		2.1	2.6
Forward Voltage	Blue/Green	V _F	$I_{F} = 20 \text{ mA}$	V		3.4	4.0
Devenue Commente	Red	I _R	$V_{R} = 5 V$	μA			100
Reverse Current	Blue/Green	I _R	$V_{R} = 5 V$	μA			100
	Red	λ_{D}	$I_{F} = 20 \text{ mA}$	nm	619	621	624
Dominant Wavelength	Green	$\lambda_{\rm D}$	$I_{F} = 20 \text{ mA}$	nm	520	527	535
	Blue	$\lambda_{_{D}}$	$I_{F} = 20 \text{ mA}$	nm	460	470	475
	C4SMF - Red	Iv	$I_{F} = 20 \text{ mA}$	mcd	1100	1900	
Luminous Intensity	C4SME - Red	Iv	$I_{F} = 20 \text{ mA}$	mcd	770	1100	
Luminous Intensity	Green	Iv	$I_{F} = 20 \text{ mA}$	mcd	2130	4000	
	Blue	Iv	$I_{F} = 20 \text{ mA}$	mcd	550	1000	



Intensity Bin Limit ($I_F = 20 \text{ mA}$)

Red: C4SMF

Bin Code	Sub- bin	Min. (mcd)	Max. (mcd)
	T1	1100	1205
то	T2	1205	1310
10	Т3	1310	1415
	T4	1415	1520
	U1	1520	1672
UO	U2	1672	1824
00	U3	1824	1976
	U4	1976	2130
	V1	2130	2347
VO	V2	2347	2564
VU	V3	2564	2781
	V4	2781	3000
	W1	3000	3295
WO	W2	3295	3590
WU	W3	3590	3885
	W4	3885	4180

Green:	Green: C4SMF						
Bin Code	Sub- bin	Min. (mcd)	Max. (mcd)				
	V1	2130	2347				
VO	V2	2347	2564				
VU	V3	2564	2781				
	V4	2781	3000				
	W1	3000	3295				
wo	W2	3295	3590				
VVO	W3	3590	3885				
	W3 3590 W4 3885	4180					
	X1	4180	4600				
XO	X2	4600	5020				
ΛU	Х3	5020	5440				
	X4	5440	5860				
	Y1	5860	6445				
YO	Y2	6445	7030				
10	Y3	7030	7615				
	Y4	7615	8200				

Blue: C4SMF

Bin Code	Sub- bin	Min. (mcd)	Max. (mcd)
	R1	550	605
RO	R2	605	660
KU	R3	660	715
	R4	715	770
	S1	770	852
S0	S2	852	934
- 50	S3	934	1017
	S4	1017	1100
	T1	1100	1205
то	T2	1205	1310
10	Т3	1310	1415
	T4	1415	1520
	U1	1520	1672
UO	U2	1672	1824
00	U3	1824	1976
	U4	1976	2130

Red: C4SME

Bin Code	Sub- bin	Min. (mcd)	Max. (mcd)
	S1	770	852
S0	S2	852	934
50	S3	934	1017
	S4	1017	1100
	T1	1100	1205
T0	T2	1205	1310
10	Т3	1310	1415
	T4	1415	1520
	U1	1520	1672
UO	U2	1672	1824
00	U3	1824	1976
	U4	1976	2130

Tolerance of measurement of luminous intensity is $\pm 15\%$

Color Bin Limit ($I_F = 20 \text{ mA}$)

Red			Green		
Bin Code	Min.(nm)	Max.(nm)	Bin Code	Min.(nm)	м
RB	619	624	G7	520	
			G8	525	

		Blue	
)	Max.(nm)	Bin Code	Min.(nm)
	525	B3	460
	530	B4	465
	535	B5	470
_			

Tolerance of measurement of dominant wavelength is ± 1 nm

530

Copyright © 2009 Cree, Inc. All rights reserved. The information in this document is subject to change without notice. Cree, the Cree logo and Screen Master are registered trademarks of Cree, Inc.

G9

Cree, Inc. 4600 Silicon Drive Durham, NC 27703 USA Tel: +1.919.313.53700 Fax: +1.919.313.5778 www.cree.com/ledlamps

Max.(nm) 465 470

475



Order Code Table*

C4SMF

	Kit Number	Luminous Intensity (mcd)		Dominant Wavelength				Pack-
Color		Min.	Max.	Color Bin	Min. (nm)	Color Bin	Max. (nm)	age
Red	C4SMF-RJS-CT0W0BB1	1100	4180	RB	619	RB	624	Bulk
Red	C4SMF-RJS-CT14QBB1	Any 4 consecutive sub-bir	ns: T1 (1100) - U2 (1824)	RB	619	RB	624	Bulk
Red	C4SMF-RJS-CT34QBB1	Any 4 consecutive sub-bir	ns: T3 (1310) - U4 (2130)	RB	619	RB	624	Bulk
Red	C4SMF-RJS-CU14QBB1	Any 4 consecutive sub-bir	ns: U1 (1520) - V2 (2564)	RB	619	RB	624	Bulk
Red	C4SMF-RJS-CU34QBB1	Any 4 consecutive sub-bir	ns: U3 (1824) - V4 (3000)	RB	619	RB	624	Bulk
Red	C4SMF-RJS-CT0W0BB2	1100	4180	RB	619	RB	624	Ammo
Red	C4SMF-RJS-CT14QBB2	Any 4 consecutive sub-bir	ns: T1 (1100) - U2 (1824)	RB	619	RB	624	Ammo
Red	C4SMF-RJS-CT34QBB2	Any 4 consecutive sub-bir	ns: T3 (1310) - U4 (2130)	RB	619	RB	624	Ammo
Red	C4SMF-RJS-CU14QBB2	Any 4 consecutive sub-bir	ns: U1 (1520) - V2 (2564)	RB	619	RB	624	Ammo
Red	C4SMF-RJS-CU34QBB2	Any 4 consecutive sub-bir	ns: U3 (1824) - V4 (3000)	RB	619	RB	624	Ammo

		Luminous Int	ensity (mcd)		Dominant	Wavelength		Pack-
Color	Kit Number	Min.	Max.	Color Bin	Min. (nm)	Color Bin	Max. (nm)	age
Green	C4SMF-GJS-CV0Y0791	2130	8200	G7	520	G9	535	Bulk
Green	C4SMF-GJS-CV14Q7S1	Any 4 consecutive sub-bin	s: V1 (2130) - W2 (3590)	Any 1 color l	oin from G7 (520 nm) to G	69 (535 nm)	Bulk
Green	C4SMF-GJS-CV14Q7T1	Any 4 consecutive sub-bin	s: V1 (2130) - W2 (3590)	Any 1 color	bin from G7	(520 nm) to (G8 (530 nm)	Bulk
Green	C4SMF-GJS-CW14Q7T1	Any 4 consecutive sub-bin	s: W1 (3000) - X2 (5020)	Any 1 color	bin from G7	(520 nm) to G	68 (530 nm)	Bulk
Green	C4SMF-GJS-CW44Q7T1	Any 4 consecutive sub-bin	s: W4 (3885) - Y1 (6445)	Any 1 color	bin from G7	(520 nm) to G	68 (530 nm)	Bulk
Green	C4SMF-GJS-CV0Y0792	2130	8200	G7	520	G9	535	Ammo
Green	C4SMF-GJS-CV14Q7S2	Any 4 consecutive sub-bin	s: V1 (2130) - W2 (3590)	Any 1 color	bin from G7	(520 nm) to G	69 (535 nm)	Ammo
Green	C4SMF-GJS-CV14Q7T2	Any 4 consecutive sub-bin	s: V1 (2130) - W2 (3590)	Any 1 color	bin from G7	(520 nm) to G	68 (530 nm)	Ammo
Green	C4SMF-GJS-CW14Q7T2	Any 4 consecutive sub-bin	s: W1 (3000) - X2 (5020)	Any 1 color	bin from G7	(520 nm) to G	68 (530 nm)	Ammo
Green	C4SMF-GJS-CW44Q7T2	Any 4 consecutive sub-bin	s: W4 (3885) - Y1 (6445)	Any 1 color	bin from G7	(520 nm) to G	68 (530 nm)	Ammo

		Luminous Intensity (mcd)		Dominant Wavelength				Pack-
Color	Kit Number	Min.	Max.	Color Bin	Min. (nm)	Color Bin	Max. (nm)	age
Blue	C4SMF-BJS-CR0U0451	550	2130	B4	465	B5	475	Bulk
Blue	C4SMF-BJS-CR14Q4T1	Any 4 consecutive s	sub-bins: R1 (550) - S2 (934)	Any 1 color	bin from B4	(465 nm) to B	5 (475 nm)	Bulk
Blue	C4SMF-BJS-CR24Q4T1	Any 4 consecutive s	Any 4 consecutive sub-bins: R2 (605) - S3 (1017)		Any 1 color bin from B4 (465 nm) to B5 (475 nm)			Bulk
Blue	C4SMF-BJS-CS24Q4T1	Any 4 consecutive s	ub-bins: S2 (852) - T3 (1415)	Any 1 color	bin from B4	(465 nm) to B	5 (475 nm)	Bulk
Blue	C4SMF-BJS-CR0U0452	550	2130	B4	465	B5	475	Ammo
Blue	C4SMF-BJS-CR14Q4T2	Any 4 consecutive s	sub-bins: R1 (550) - S2 (934)	Any 1 color	bin from B4	(465 nm) to B	5 (475 nm)	Ammo
Blue	C4SMF-BJS-CR24Q4T2	Any 4 consecutive s	ub-bins: R2 (605) - S3 (1017)	Any 1 color	bin from B4	(465 nm) to B	5 (475 nm)	Ammo
Blue	C4SMF-BJS-CS24Q4T2	Any 4 consecutive s	ub-bins: S2 (852) - T3 (1415)	Any 1 color	bin from B4	(465 nm) to B	5 (475 nm)	Ammo

Copyright © 2009 Cree, Inc. All rights reserved. The information in this document is subject to change without notice. Cree, the Cree logo and Screen Master are registered trademarks of Cree, Inc.

Cree, Inc. 4600 Silicon Drive Durham, NC 27703 USA Tel: +1.919.313.5300 Fax: +1.919.313.5778 www.cree.com/ledlamps



Order Code Table*

C4SME

		Luminous Intensity (mcd)		Dominant Wavelength				Pack-
Color	Kit Number	Min.	Max.	Color Bin	Min. (nm)	Color Bin	Max. (nm)	age
Red	C4SME-RJS-CS0U0BB1	770	2130	RB	619	RB	624	Bulk
Red	C4SME-RJS-CS14QBB1	Any 4 consecutive sub-bi	ns: S1 (770) - T2 (1310)	RB	619	RB	624	Bulk
Red	C4SME-RJS-CS34QBB1	Any 4 consecutive sub-bi	ns: S3 (934) - T4 (1520)	RB	619	RB	624	Bulk
Red	C4SME-RJS-CT14QBB1	Any 4 consecutive sub-bir	ns: T1 (1100) - U2 (1824)	RB	619	RB	624	Bulk
Red	C4SME-RJS-CS0U0BB2	770	2130	RB	619	RB	624	Ammo
Red	C4SME-RJS-CS14QBB2	Any 4 consecutive sub-bi	ns: S1 (770) - T2 (1310)	RB	619	RB	624	Ammo
Red	C4SME-RJS-CS34QBB2	Any 4 consecutive sub-bi	ns: S3 (934) - T4 (1520)	RB	619	RB	624	Ammo
Red	C4SME-RJS-CT14QBB2	Any 4 consecutive sub-bir	ns: T1 (1100) - U2 (1824)	RB	619	RB	624	Ammo

Notes:

- The above kit numbers represent order codes that include multiple intensity-bin and color-bin codes. Only one intensity-sub-bin code and one color-bin code will be shipped on each reel. Selected single intensity-bin, single color-bin codes will be orderable in certain quantities. For example, any four consecutive sub-bins from V1 to W2 mean only one intensity bin with four sub-bins of the following brightness ranges (V1-V4, V2-W1, V3-W2) will be shipped by Cree. For example, any one-color bin from G7 to G9 means only one color bin (G7 or G8 or G9) will be shipped by Cree.
- 2. Please refer to the "Cree LED Lamp Reliability Test Standards" document for reliability test conditions.
- 3. Please refer to the "Cree LED Lamp Soldering & Handling" document for information about how to use this LED product safely.

Important Bins Notes:

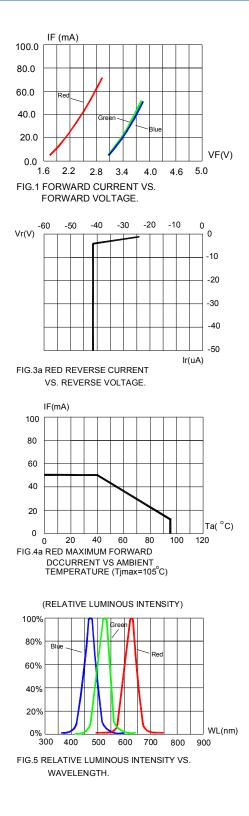
- Packaging methods are available for selection; please refer to the "Cree LED Lamp Packaging Standard" document.
- Please refer to the "Cree LED Lamp Reliability Test Standards" document for reliability test conditions.
- Please refer to the "Cree LED Lamp Soldering & Handling" document for information about how to use this LED product safely.

Copyright © 2009 Cree, Inc. All rights reserved. The information in this document is subject to change without notice. Cree, the Cree logo and Screen Master are registered trademarks of Cree, Inc.

Cree, Inc. 4600 Silicon Drive Durham, NC 27703 USA Tel: +1.919.313.5778 Fax: +1.919.313.5778 www.cree.com/ledlamps



Graphs



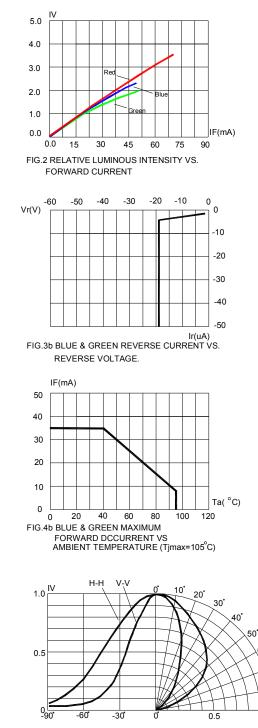


FIG.6 RED & BLUE&GREEN FAR FIELD PATTERN

Copyright © 2009 Cree, Inc. All rights reserved. The information in this document is subject to change without notice. Cree, the Cree logo and Screen Master are registered trademarks of Cree, Inc.

Cree, Inc. 4600 Silicon Drive Durham, NC 27703 USA Tel: +1.919.313.5778 Fax: +1.919.313.5778 www.cree.com/ledlamps

60

70°

___80" ___90"

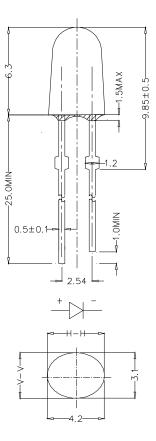


Mechanical Dimensions

All dimensions are in mm. Tolerance is ± 0.25 mm unless otherwise noted.

An epoxy meniscus may extend about 1.5 mm down the leads.

Burr around bottom of epoxy may be 0.5 mm max.



Notes

RoHS Compliance

The levels of environmentally sensitive, persistent biologically toxic (PBT), persistent organic pollutants (POP), or otherwise restricted materials in this product are below the maximum concentration values (also referred to as the threshold limits) permitted for such substances, or are used in an exempted application, in accordance with EU Directive 2002/95/EC on the restriction of the use of certain hazardous substances in electrical and electronic equipment (RoHS), as amended through April 21, 2006.

Vision Advisory Claim

Users should be cautioned not to stare at the light of this LED product. The bright light can damage the eye.

Copyright © 2009 Cree, Inc. All rights reserved. The information in this document is subject to change without notice. Cree, the Cree logo and Screen Master are registered trademarks of Cree, Inc.

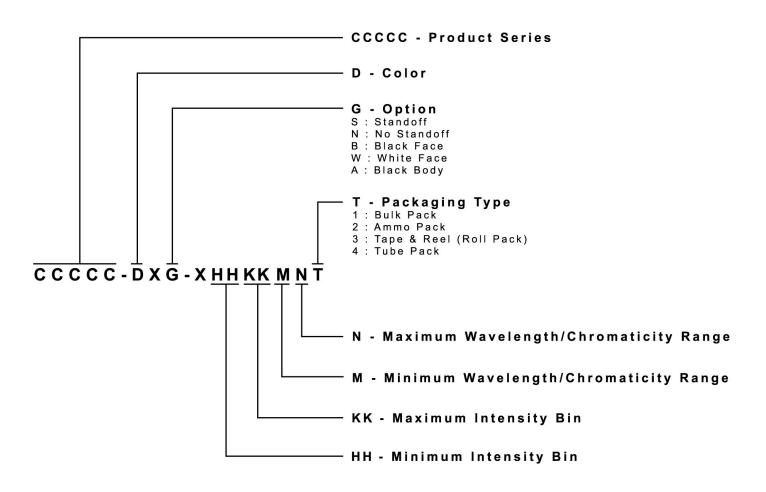
Cree, Inc. 4600 Silicon Drive Durham, NC 27703 USA Tel: +1.919.313.5778 Fax: +1.919.313.5778 www.cree.com/ledlamps



Kit Number System

Cree LED lamps are tested and sorted into performance bins. A bin is specified by ranges of color, forward voltage, and brightness. Sorted LEDs are packaged for shipping in various convenient options. Please refer to the "Cree LED Lamp Packaging Standard" document for more information about shipping and packaging options.

Cree LEDs are sold by order codes in combinations of bins called kits. Order codes are configured in the following manner:



Copyright © 2009 Cree, Inc. All rights reserved. The information in this document is subject to change without notice. Cree, the Cree logo and Screen Master are registered trademarks of Cree, Inc.

Cree, Inc. 4600 Silicon Drive Durham, NC 27703 USA Tel: +1.919.313.55708 Fax: +1.919.313.5778 www.cree.com/ledlamps



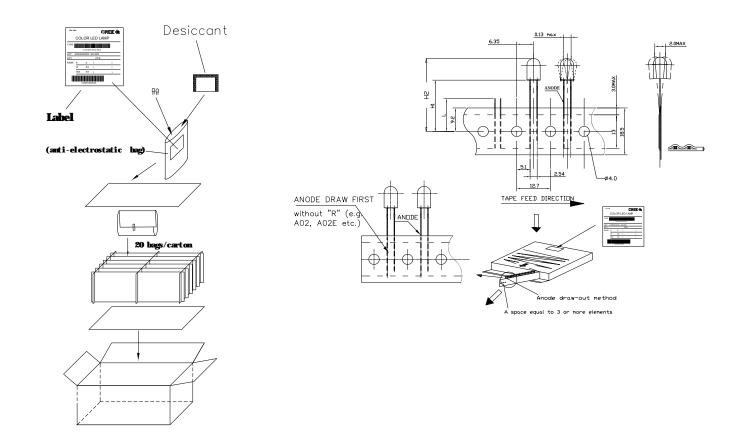
Package

Features:

- The LEDs are packed in cardboard boxes after packaging in normal or anti-electrostatic bags.
- Cardboard boxes will be used to protect the LEDs from mechanical shock during transportation.
- The boxes are not water resistant, and they must be kept away from water and moisture.
- There are two types of packaging: Bulk Pack and Ammo Pack.
- Max 500 pcs per bulk and max 3000 pcs per ammo.

Bulk Pack Packaging Type:

Ammo Pack Packaging Type:



Copyright © 2009 Cree, Inc. All rights reserved. The information in this document is subject to change without notice. Cree, the Cree logo and Screen Master are registered trademarks of Cree, Inc.

Cree, Inc. 4600 Silicon Drive Durham, NC 27703 USA Tel: +1.919.313.5300 Fax: +1.919.313.5778 www.cree.com/ledlamps