
High Power Emitter LED P/N: EF3Y1EAC-1(Yellow)



ATTENTION

OBSERVE PRECAUTIONS
FOR HANDLING
ELECTROSTATIC
DISCHARGE
SENSITIVE
DEVICES



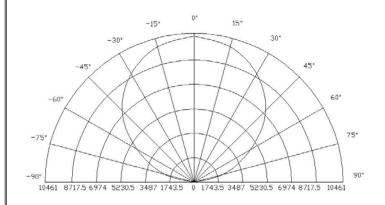
Features

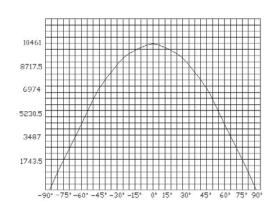
- Long operating life
- Highest flux
- Available in Red
- Lambertian radiation pattern
- More energy efficient than incandescent and most halogen lamps
- Low voltage DC operated
- Cool beam, safe to the touch
- Instant light (less than 100ns)
- Fully dimmable
- No UV
- Superior ESD protection
- Eutectic die bonding
- RoHS compliant

Applications

- Reading lights (car, bus, aircraft)
- LCD Backlights/light Guides
- Fiber optic alternative/ Decorative / Entertainment
- Mini-accent/Up lighters/Down lighters/ Orientation
- Indoor/Outdoor commercial and
 Residential Architectural
- Cove/Under shelf/Task
- Bollards/Security/Garden
- Portable (flashlight, bicycle)
- Edge-lit signs (Exit, point of sale)
- Automotive Exit (Stop-Tail-Turn,CHMSL, Mirror Side Repeat)
- Traffic signaling / Beacons / RailCrossing and Wayside

Radiation Pattern







Under Development

Mass production

High Power Emitter LED P/N: EF3Y1EAC-1(Yellow)

Typical Optical/ Electrical Characteristics @T_J=25℃

Item	Symbol	Condition	Min.	Тур.	Max.	Unit		
Forward Voltage	V _F	IF=350mA	2.0		2.8	V		
Reverse Current	I _R	VR=5v			50	uA		
50% Power Angle	201/2	IF=350mA	mA 110 140		140	deg		
Luminous Intensity	φν	IF=350mA	34.9			lm		
Recommend Forward Current	I _F			350		mA		
Wave Length	λ_{d}	IF=350mA	590	595		nm		
Thermal Resistance, Junction to Case	RJP	IF=350mA		10		°C/w		
The sample delivers goods data								
Item	Symbol	Condition	Min.	Avg.	Max.	Unit		
Luminous Intensity	φν					lm		
50% Power Angle	201/2	15-250 A				deg		
Forward Voltage	V _F	IF=350mA				V		
Wave Length	λ_{d}					nm		

Notes:

- 1. Tolerance of measurement of forward voltage±0.1V.
- 2. Tolerance of measurement of peak Wavelength±2.0nm.
- 3. Tolerance of measurement of luminous intensity±15%.

Absolute Maximum Rating

Item	Symbol	Absolute Maximum Rating	Unit	
Forward Current	I _F	350	mA	
Peak Forward Current*	I _{FP}	500	mA	
Reverse Voltage	V_R	5	V	
Power Dissipation	P _D	1000	mW	
Electrostatic discharge	E _{SD}	±2000	V	
Operation Temperature	T _{OPR}	-40~+80	$^{\circ}$	
Storage Temperature	T _{STG}	-40~+100	$^{\circ}$	
Lead Soldering Temperature*	T _{SOL}	Max. 260℃ for 3sec Max.		

^{*}IFP Conditions: Pulse Width≤10msec duty≤1/10

- * All high power emitter LED products mounted on aluminum metal-core printed circuit board, can be lighted directly, but we do not recommend lighting the high power products for more than 5 seconds without a appropriate heat dissipation equipment.
- * Re-flow,wave peak and soak-stannum soldering etc.is not suitable for this products.
- * Suggest to solder it by professional high power LED soldering machine.
- * Can use invariable-temperature searing-iron with soldering condition:≤260 degree less than 3 seconds.

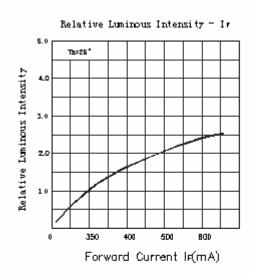


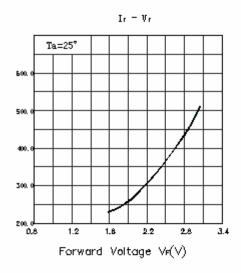
Under Development

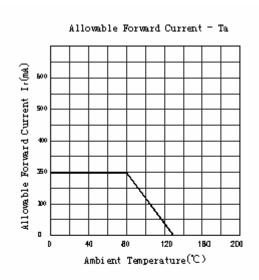
Mass production

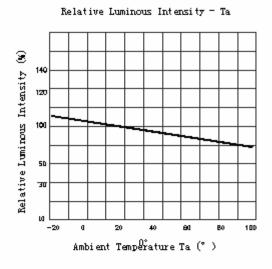
High Power Emitter LED P/N: EF3Y1EAC-1(Yellow)

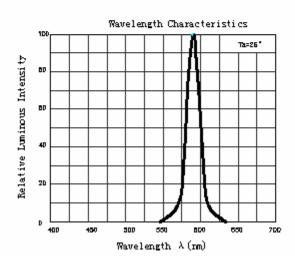
Typical Optical/Electrical Characteristics Curves (T_J =25°C Unless Otherwise Noted)











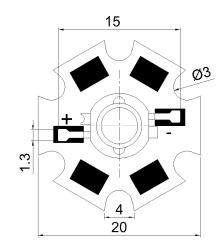


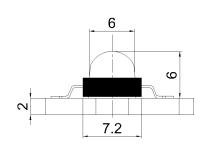
Under Development

Mass production

High Power Emitter LED P/N: EF3Y1EAC-1(Yellow)

Package Dimensions





Notes:

- 1. All dimension units are millimeters.
- 2. All dimension tolerance is ±0.2mm unless otherwise noted.

Tape Specifications(Units:mm)

