

3.2mmx1.6mm SMD CHIP LED LAMP

Part Number: KPT-3216SGC

Super Bright Green

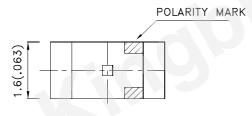
Features

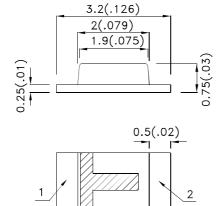
- 3.2mmx1.6mm SMT LED, 0.75mm thickness.
- Low power consumption.
- Wide viewing angle.
- Ideal for backlight and indicator.
- Various colors and lens types available.
- Package: 2000pcs / reel.
- Moisture sensitivity level : level 3.
- RoHS compliant.

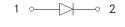
Description

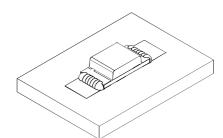
The Super Bright Green source color devices are made with Gallium Phosphide Green Light Emitting Diode.

Package Dimensions









- 1. All dimensions are in millimeters (inches).
- 2. Tolerance is $\pm 0.2(0.008")$ unless otherwise noted.
- The specifications, characteristics and technical data described in the datasheet are subject to change without prior notice.
 The device has a single mounting surface. The device must be mounted according to the specifications.





SPEC NO: DSAA4647 **REV NO: V.15B** DATE: FEB/29/2012 PAGE: 1 OF 5 APPROVED: WYNEC **CHECKED: Allen Liu** DRAWN: Y.H.Wu ERP: 1203001968

Selection Guide

Part No.	Dice	Lens Type	lv (mcd) [2] @ 20mA		Viewing Angle [1]
			Min.	Тур.	201/2
KPT-3216SGC	Super Bright Green (GaP)	Water Clear	5 12		120°

Notes:

- 1. 01/2 is the angle from optical centerline where the luminous intensity is 1/2 of the optical peak value.
 2. Luminous intensity/ luminous Flux: +/-15%.
- 3. Luminous intensity value is traceable to the CIE127-2007 compliant national standards.

Electrical / Optical Characteristics at TA=25°C

Symbol	Parameter	Device	Тур.	Max.	Units	Test Conditions
λpeak	Peak Wavelength	Super Bright Green	565		nm	IF=20mA
λD [1]	Dominant Wavelength	Super Bright Green	568		nm	IF=20mA
Δλ1/2	Spectral Line Half-width	Super Bright Green	30		nm	Ir=20mA
С	Capacitance	Super Bright Green	15		pF	VF=0V;f=1MHz
VF [2]	Forward Voltage	Super Bright Green	2.2	2.5	V	Ir=20mA
lR	Reverse Current	Super Bright Green		10	uA	VR=5V

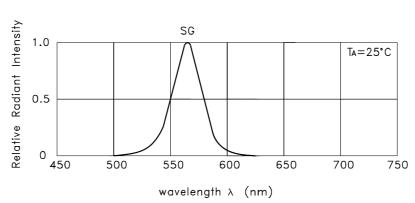
Notes:
1.Wavelength: +/-1nm.
2.Forward Voltage: +/-0.1V.
3.Wavelength value is traceable to the CIE127-2007 compliant national standards.

Absolute Maximum Ratings at TA=25°C

Parameter	Super Bright Green	Units	
Power dissipation	62.5	mW	
DC Forward Current	25	mA	
Peak Forward Current [1]	140	mA	
Reverse Voltage	5	V	
Operating Temperature	-40°C To +85°C		
Storage Temperature	-40°C To +85°C		

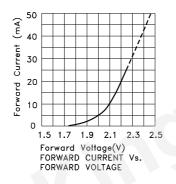
Note: 1. 1/10 Duty Cycle, 0.1ms Pulse Width.

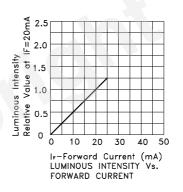
SPEC NO: DSAA4647 **REV NO: V.15B** DATE: FEB/29/2012 PAGE: 2 OF 5 **APPROVED: WYNEC CHECKED: Allen Liu** DRAWN: Y.H.Wu ERP: 1203001968

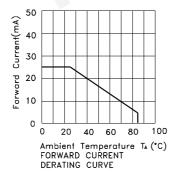


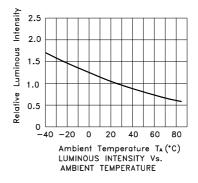
RELATIVE INTENSITY Vs. WAVELENGTH

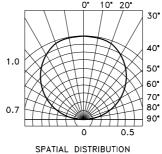
Super Bright Green KPT-3216SGC











REV NO: V.15B

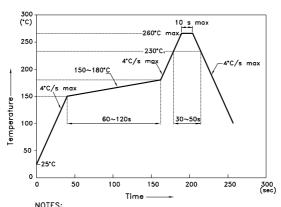
SPEC NO: DSAA4647 PAGE: 3 OF 5 **APPROVED: WYNEC CHECKED: Allen Liu** ERP: 1203001968 DRAWN: Y.H.Wu

DATE: FEB/29/2012

KPT-3216SGC

Reflow soldering is recommended and the soldering profile is shown below. Other soldering methods are not recommended as they might cause damage to the product.

Reflow Soldering Profile For Lead-free SMT Process.



- NOTES:

 1.We recommend the reflow temperature 245°C(+/-5°C). The maximum soldering temperature should be limited to 260°C.

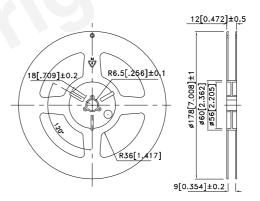
 2.Don't cause stress to the epoxy resin while it is exposed to high temperature.
- to high temperature.

 3.Number of reflow process shall be 2 times or less.

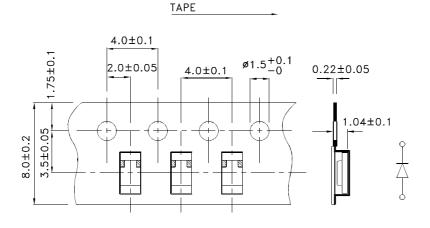
Recommended Soldering Pattern (Units: mm; Tolerance: ± 0.1)

1.75 2.0 1.75

Reel Dimension



Tape Dimensions (Units: mm)

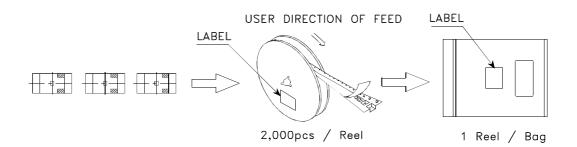


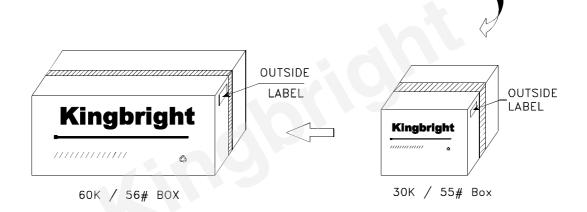
 SPEC NO: DSAA4647
 REV NO: V.15B
 DATE: FEB/29/2012
 PAGE: 4 OF 5

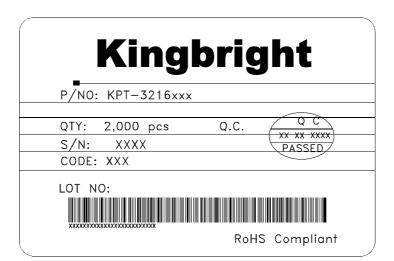
 APPROVED: WYNEC
 CHECKED: Allen Liu
 DRAWN: Y.H.Wu
 ERP: 1203001968

PACKING & LABEL SPECIFICATIONS









SPEC NO: DSAA4647 **APPROVED: WYNEC**

REV NO: V.15B **CHECKED: Allen Liu** DATE: FEB/29/2012 DRAWN: Y.H.Wu

PAGE: 5 OF 5 ERP: 1203001968