


3/4" Rectangular (19 mm) Multi-Turn Cermet Trimmer




FEATURES

- 0.75 W at 70 °C
- Wide ohmic value range (10 Ω to 5 M Ω)

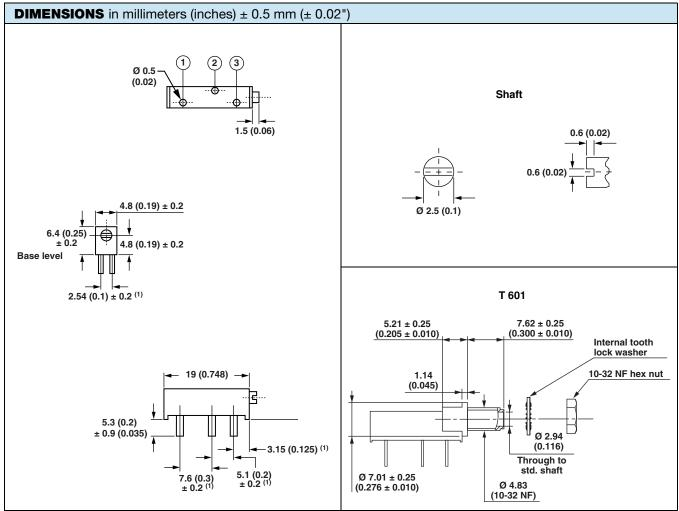


- Panel mount available
- Multi-finger wiper for better C.R.V.
- Tests according to CECC 41000 or IEC 60393-1
- Material categorization: for definitions of compliance please see <u>www.vishay.com/doc?99912</u>

DESIGN SUPPORT TOOLS







Note

(1) To be measured at base level



Vishay Spectrol

Resistive element		Cermet		
Electrical travel		15 turns ± 1		
Resistance range		10 Ω to 5 MΩ		
Standard series E3		1 - 2 - 5		
Tolerance St	andard	± 10 %		
	Linear	0.75 W at +70 °C		
Power rating		0.75 0.50 0.25 0.25 0.20 40 60 70 80 100 125 140 AMBIENT TEMPERATURE IN °C		
Circuit diagram		$ \begin{array}{ccc} a & & c & c & c \\ & & & & & & & & & \\ (1) & & & & & & & & \\ & & & & & & & & \\ & & & & $		
Temperature coefficient		See Standard Resistance Element table		
Limiting element voltage (linear law)		400 V		
Contact resistance variation		1 % Rn or 1 Ω max.		
End resistance (typical)		1 % or 2 Ω		
Dielectric strength (RMS)		1000 V		
Insulation resistance (500 V _{DC})		$10^3\mathrm{M}\Omega$ min.		

MECHANICAL SPECIFICATIONS			
Mechanical travel	18 turns ± 5		
Operating torque (max. Ncm)	3.5		
End stop torque	Clutch action		
Net weight (max. g)	1.2		
Wiper (actual travel)	Positioned at approx. 50 %		
Terminals	Pure Sn (code e3)		

ENVIRONMENTAL SPECIFICATIONS		
Temperature range	-55 °C to +125 °C	
Climatic category	55/125/4	
Sealing	Fully sealed - IP67	



Vishay Spectrol

PERFORMANCES					
TESTS	CONDITIONS	TYPICAL VALUES AND DRIFTS			
		$\Delta R_{T}/R_{T}$ (%)	∆V ₁₋₂ /V ₁₋₃ (%)	OTHER	
Load life	1000 h at rated power 90'/30' - ambient temp. 70 °C	± 4 %	-	-	
Humidity	4 days	± 3 %	-	Dielectric strength: 1000 V_{RMS} Insulation resistance: > 20 $M\Omega$	
Rapid temperature change	5 cycles -55 °C to +125 °C	± 0.5 %	± 2 %	-	
Shock	50 g at 11 ms 3 successive shocks in 3 directions	± 2 %	± 2 %	-	
Vibration	10 Hz to 55 Hz 0.75 mm or 10 g during 6 h	± 2 %	± 2 %	-	
Rotational life	200 cycles	± (3 % + 1 Ω)	-	Contact res. variation: < 1 % Rn	

Note

· Nothing stated herein shall be construed as a guarantee of quality or durability

STANDARD RESISTANCE ELEMENT DATA				
STANDARD		TYPICAL		
RESISTANCE VALUES	MAX. POWER AT 70 °C	MAX. WORKING VOLTAGE	MAX. WIPER CUR.	TCR -55 °C +125 °C
Ω	W	٧	mA	ppm/°C
10	0.75	2.74	274	
20	0.75	3.87	194	
50	0.75	6.12	122	
100	0.75	8.66	87	
200	0.75	12.2	61	
500	0.75	19.4	39	
1K	0.75	27.4	27	
2K	0.75	38.7	19	
5K	0.75	61.2	12	± 100
10K	0.75	86.6	8.7	± 100
20K	0.75	122	6.1	
50K	0.75	194	3.9	
100K	0.75	274	2.7	
200K	0.75	387	1.9	
500K	0.32	400	0.8	
1M	0.16	400	0.4	
2M	0.08	400	0.2	
4M	0.03	400	0.08	

- Vishay trademark
- Vishay part number or model, ohmic value code and tolerance code
- Manufacturing date
- Marking of terminals 1 and/or 3

PACKAGING

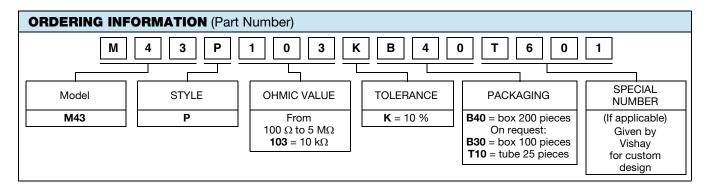
• In box of 200 pieces code B40 (BO200)

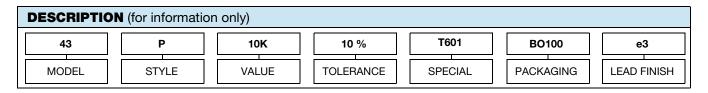
On request:

- In box of 100 pieces code B30 (BO100)
- In tube of 25 pieces code T10 (TU25)



Vishay Spectrol





RELATED DOCUMENTS		
APPLICATION NOTES		
Potentiometers and Trimmers	www.vishay.com/doc?51001	
Guidelines for Vishay Sfernice Resistive and Inductive Components	www.vishay.com/doc?52029	



Legal Disclaimer Notice

Vishay

Disclaimer

ALL PRODUCT, PRODUCT SPECIFICATIONS AND DATA ARE SUBJECT TO CHANGE WITHOUT NOTICE TO IMPROVE RELIABILITY, FUNCTION OR DESIGN OR OTHERWISE.

Vishay Intertechnology, Inc., its affiliates, agents, and employees, and all persons acting on its or their behalf (collectively, "Vishay"), disclaim any and all liability for any errors, inaccuracies or incompleteness contained in any datasheet or in any other disclosure relating to any product.

Vishay makes no warranty, representation or guarantee regarding the suitability of the products for any particular purpose or the continuing production of any product. To the maximum extent permitted by applicable law, Vishay disclaims (i) any and all liability arising out of the application or use of any product, (ii) any and all liability, including without limitation special, consequential or incidental damages, and (iii) any and all implied warranties, including warranties of fitness for particular purpose, non-infringement and merchantability.

Statements regarding the suitability of products for certain types of applications are based on Vishay's knowledge of typical requirements that are often placed on Vishay products in generic applications. Such statements are not binding statements about the suitability of products for a particular application. It is the customer's responsibility to validate that a particular product with the properties described in the product specification is suitable for use in a particular application. Parameters provided in datasheets and / or specifications may vary in different applications and performance may vary over time. All operating parameters, including typical parameters, must be validated for each customer application by the customer's technical experts. Product specifications do not expand or otherwise modify Vishay's terms and conditions of purchase, including but not limited to the warranty expressed therein.

Except as expressly indicated in writing, Vishay products are not designed for use in medical, life-saving, or life-sustaining applications or for any other application in which the failure of the Vishay product could result in personal injury or death. Customers using or selling Vishay products not expressly indicated for use in such applications do so at their own risk. Please contact authorized Vishay personnel to obtain written terms and conditions regarding products designed for such applications.

No license, express or implied, by estoppel or otherwise, to any intellectual property rights is granted by this document or by any conduct of Vishay. Product names and markings noted herein may be trademarks of their respective owners.