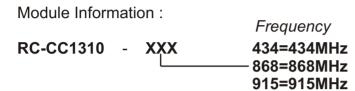


Ultra Low Power sub 1GHz Multichannels Radio Transceiver

The **RC-CC1310-XXX** module is based on Texas Instruments CC1310F128 component. This device combines a flexible, very low power RF transceiver with a powerful 48 MHz Cortex M3 microcontroller in a platform supporting multiple physical layers and RF standard.





Sub-1Ghz technology is becoming one of the chief driving forces behind the **Internet of Things** (**lot**), in particular this type of module is ideal for this applications basically for the following reasons:

Ultra low power consumption, the consumption of this device is 5.5mA when receiving and 23.5mA when transmitting at +14dBm (13.4mA at +10dBm) in sleep mode the consumption is 0.6µA (microamps).

Long range operations, the sensitivity parameter is -110dBm at data rates of 50 kbps and down to -124dBm when the data rate is 0.625kbps.

Interference from other wireless communications can be overcome with 90dB of blocking. The RF output power levels can reach up to +14dBm.

All this ensure a robust signaling for long range communications.

SimpleLink-Easylink compatibility,ultra-low power platform designed (from TI) to easily implement the long-range connectivity with low power consumption on the Internet of Things projects (IoT).

TI-15.4 Stack, IEEE802.15.4e/g Standard Based Star Networking Software Designed for long range & robust star networks

6LoWPAN compatibility with mesh network stack for **Contiki**.

Applications:

- Low-Power Wireless Systems
- Smart Grid and Automatic Meter Reading
- Home and Building Automation
- Wireless Sensor Network
- 6LoWPAN systems

Feature:

- IEEE 802.15.4g mode switch support
- Ultra Low consumption technology
- Powerful ARM Cortex M3
- Supported by the open platform Contiki 6LoWPAN.
- Very Small size



Technical Characteristics

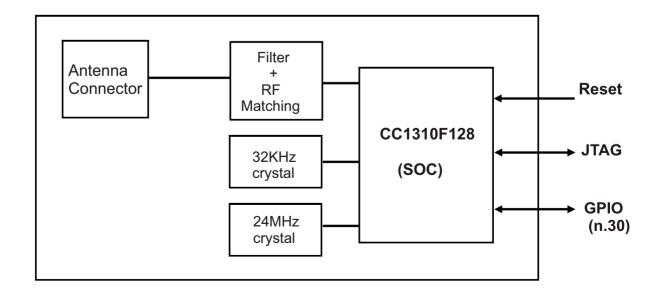
Characteristics	MIN	TYP	MAX	UNIT
Supply Voltage	1.8	3	3.8	VDC
Supply Current RX mode		5.5		mA
Supply Current TX mode> +10dBm		13.4		mA
Supply Current TX mode> +14dBm		23.5		mA
Supply Current Standby Mode		0.7		μΑ
Supply Current Shut Down Mode		185		nA
Operative Frequency		434/868/915		MHz
Frequency error		± 10		ppm
RF Power Output 50ohm (*)	-10		+14	dBm
RF Sensitivity 50kbps		- 110		dBm
RF Sensitivity long range mode 625bps		- 124		
Data Rate (*)	0,01		4	Mbit/s
Operative Temperature	-30		+75	°C
(*) Programmable parameter.				

MICROCONTROLLER:

- Power ARM Cortex M3
- Up to 48MHz Clock Speed
- 128KB of On-System Programming Flash
- 8KB of SRAM for Cache (or as General-Purpose RAM)
- 20KB of Ultralow Leakege SRAM
- Support Over-the-Air Upgrade (OTA)

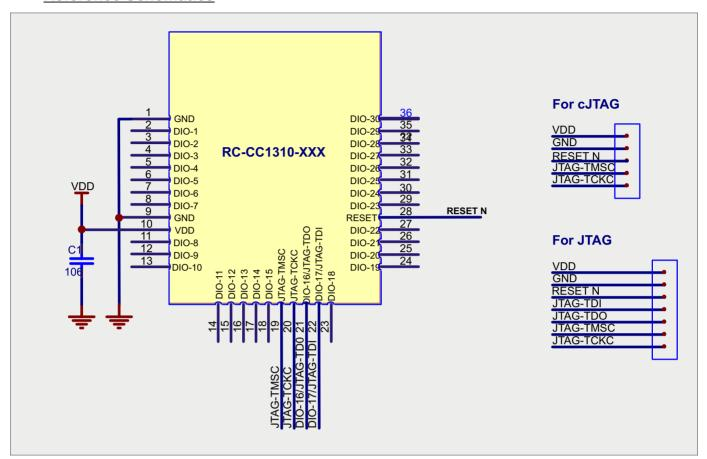
For more information and details, please refer to the CC1310 Texas Instruments datasheet.

Block Diagram






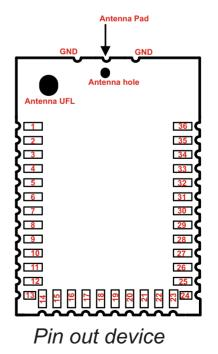
Reference Schematics



Mechanical dimensions



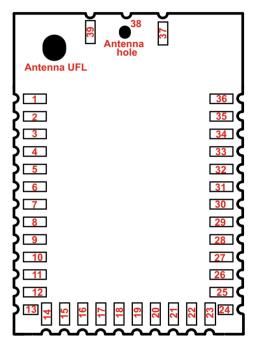
Thickness = 2,5mm





Terminal description RC-CC1310-XXX


Pads	Name	Description		
1	GND	Ground		
2	DIO-1	GPIO,Sensor Controller, High drive capability		
3	DIO-2	GPIO, Sensor Controller, High drive capability		
4	DIO-3	GPIO, Sensor Controller, High drive capability		
5	DIO-4	GPIO, Sensor Controller, High drive capability		
6	DIO-5	GPIO, Sensor Controller, High drive capability		
7	DIO-6	GPIO, Sensor Controller, High drive capability		
8	DIO-7	GPIO, Sensor Controller, High drive capability		
9	GND	Ground		
10	VDD	Power		
11	DIO-8	GPIO		
12	DIO-9	GPIO		
13	DIO-10	GPIO		
14	DIO-11	GPIO		
15	DIO-12	GPIO		
16	DIO-13	GPIO		
17	DIO-14	GPIO		
18	DIO-15	GPIO		
19	JTAG-TMSC	JTAG TMSC, High drive capability		
20	JTAG-TCKC	JTAG TCKC		
21	DIO-16	GPIO,JTAG -TDO, High drive capability		
22	DIO-17	GPIO,JTAG-TDI, High drive capability		
23	DIO-18	GPIO		
24	DIO-19	GPIO		
25	DIO-20	GPIO		
26	DIO-21	GPIO		
27	DIO-22	GPIO		
28	RESET-N	RESET, (Active low ,No internal pull up)		
29	DIO-23	GPIO, Sensor Controller, Analog		
30	DIO-24	GPIO, Sensor Controller, Analog		
31	DIO-25	GPIO, Sensor Controller, Analog		
32	DIO-26	GPIO, Sensor Controller, Analog		
33	DIO-27	GPIO, Sensor Controller, Analog		
34	DIO-28	GPIO, Sensor Controller, Analog		
35	DIO-29	GPIO, Sensor Controller, Analog		
36	DIO-30	GPIO, Sensor Controller, Analog		
37	GND	Ground		
38	Antenna	Antenna PAD		
39	GND	Ground		



Pin out device



Antenna Connection



Type of Antenna connection



Connection using a SMT connector



Connection using hole (433.92MHz spiral Antenna)




Connection using hole (868.35MHz spiral Antenna)

You can use the "Antenna Pad Connector" if you want connect this device to a pcb antenna.



RC-CC1310-XXX Adapter board

To make immediate usable the RC-CC1310-XXX module with TI development systems has been realized the following board adapter.



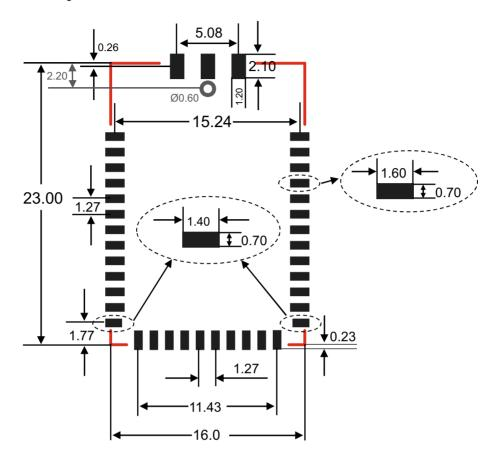
SMART RF06 Evaluation board (TI)



RC-CC1310-DK Evaluation kit



Recommended PCB Layout



Recommended Reflow Profile for Lead Free Solder

