www.fairchildsemi.com

# LM337 3-Terminal 1.5A Negative Adjustable Regulator

### Features

• Output current in excess of 1.5A


AIRCHILD

SEMICONDUCTOR®

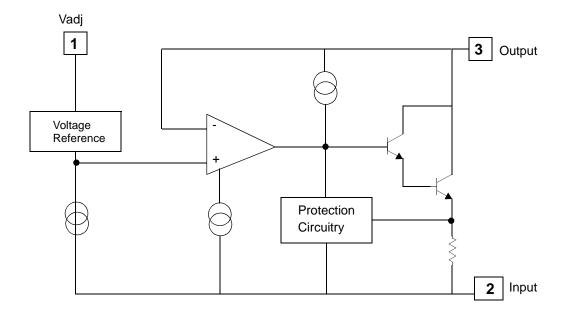
- Output voltage adjustable between -1.2V and 37V
- Internal thermal overload protection
- Internal short circuit current limiting
- Output transistor safe area compensation
- Floating operation for high voltage applications
- Standard 3-pin TO-220 package

### Description

The LM337 is a 3-terminal negative adjustable regulator. It supplies in excess of 1.5A over an output voltage range of -1.2V to - 37V. This regulator requires only two external resistor to set the output voltage. Included on the chip are current limiting, thermal overload protection and safe area compensation.



### Internal Block Diagram



### **Absolute Maximum Ratings**

Parameter	Symbol	Value	Unit
Input-Output Voltage Differential	Vı - Vo	40	V
Power Dissipation	PD	Internally limited	W
Operating Temperature Range	TOPR	0 ~ +125	°C
Storage Temperature Range	TSTG	-65 ~+125	٥C

## **Electrical Characteristics**

(VI - VO = 5V, IO = 40mA,  $0^{\circ}C \le T_J \le +125^{\circ}C$ , PDMAX = 20W, unless otherwise specified)

Parameter	Symbol	Symbol Conditions		Тур.	Max.	Unit
Line Devulation (Nated)	Di	$\begin{array}{l} TA=+25^\circC\\ 3V\leqI\;V_I\cdotV_O\;I\leq40V \end{array}$	-	0.01	0.04	%/ V
Line Regulation (Note1)	Rline	3V ≤ I VI - VO I ≤ 40V	-	0.02	0.07	
Load Regulation (Note1)	Rload	TA = +25°C 10mA ≤ IO ≤ 0.5A	-	15	50	mV
		$10mA \le IO \le 1.5A$	-	15	150	
Adjustable Pin Current	IADJ	-	-	50	100	μA
Adjustable Pin Current Change	ΔIADJ	$ \begin{array}{l} T_A =+ 25^{\circ}C \\ 10mA \leq I_O \leq 1.5A \\ 3V \leq I \; V_I \; - \; V_O \; I \leq 40V \end{array} $	-	2	5	μΑ
		TA =+ 25°C	-1.213	-1.250	-1.287	
Reference Voltage	Vref	$3V \le I V_I - V_O I \le 40V$ $10mA \le I_O \le 1.5A$	-1.200	-1.250	-1.300	V
Temperature Stability	STT	$0^{\circ}C \leq TJ \leq +125^{\circ}C$	-	0.6	-	%
Minimum Load Current to Maintain Regulation	IL(MIN)	3V ≤I VI - VO I ≤ 40V	-	2.5	10	
		3V ≤I VI - VO I ≤ 10V	-	1.5	6	mA
Output Noise	eN	TA =+25°C 10Hz ≤ f ≤10KHz	-	0.003	-	V/10 <sup>6</sup>
Ripple Rejection Ratio	RR	Vo = -10V, f = 120Hz	-	60	-	
		CADJ = 10µF (Note2)	66	77	-	dB
Long Term Stability	ST	TJ = 125°C ,1000Hours	-	0.3	1	%
Thermal Resistance Junction to Case	R <sub>θ</sub> JC	-	-	4	-	°C/W

### Note:

1. Load and line regulation are specified at constant junction temperature. Change in VO due to heating effects must be taken into account separately. Pulse testing with low duty is used.

2. CADJ, when used, is connected detween the adjustment pin and ground.

# **Typical Application**

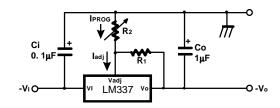
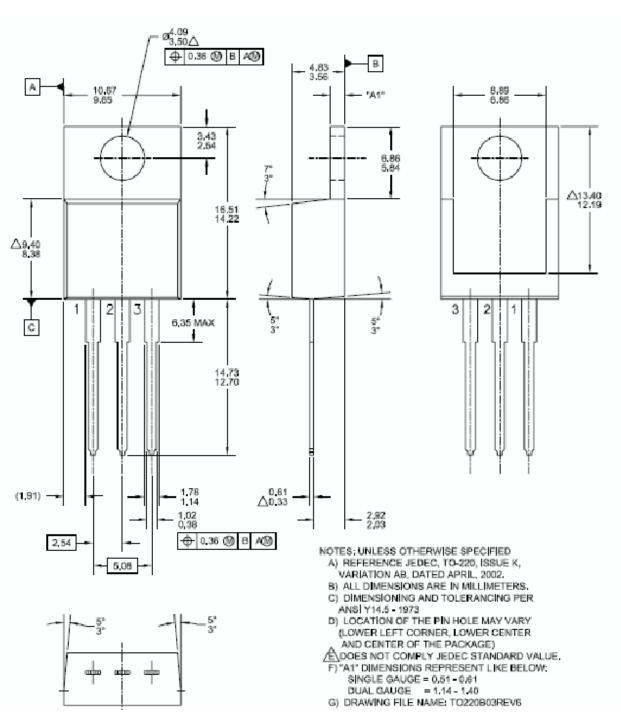


Figure 1. Programmable Regulator

- Ci is required if regulator is located more then 4 inches from power supply filter. A 1.0µF solid tantalum or 10µF aluminum electrolytic is recommended. Co is necessary for stability. A 1.0µF solid tantalum or 10µF aluminum electrolytic is recommended.
- $V_{O}$ = -1.25V (1+R<sub>2</sub>/R<sub>1</sub>)

### **Mechanical Dimensions**

### Package



# **Ordering Information**

Product Number	Package	Operating Temperature			
LM337T	TO-220	0°C to + 125°C			

#### DISCLAIMER

FAIRCHILD SEMICONDUCTOR RESERVES THE RIGHT TO MAKE CHANGES WITHOUT FURTHER NOTICE TO ANY PRODUCTS HEREIN TO IMPROVE RELIABILITY, FUNCTION OR DESIGN. FAIRCHILD DOES NOT ASSUME ANY LIABILITY ARISING OUT OF THE APPLICATION OR USE OF ANY PRODUCT OR CIRCUIT DESCRIBED HEREIN; NEITHER DOES IT CONVEY ANY LICENSE UNDER ITS PATENT RIGHTS, NOR THE RIGHTS OF OTHERS.

#### LIFE SUPPORT POLICY

FAIRCHILD'S PRODUCTS ARE NOT AUTHORIZED FOR USE AS CRITICAL COMPONENTS IN LIFE SUPPORT DEVICES OR SYSTEMS WITHOUT THE EXPRESS WRITTEN APPROVAL OF THE PRESIDENT OF FAIRCHILD SEMICONDUCTOR CORPORATION. As used herein:

- Life support devices or systems are devices or systems which, (a) are intended for surgical implant into the body, or (b) support or sustain life, and (c) whose failure to perform when properly used in accordance with instructions for use provided in the labeling, can be reasonably expected to result in a significant injury of the user.
- A critical component in any component of a life support device or system whose failure to perform can be reasonably expected to cause the failure of the life support device or system, or to affect its safety or effectiveness.

www.fairchildsemi.com